SPECIFICATION SHEET

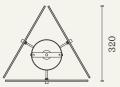
H 350MM × W 350MM × D 320MM

ARCH PENDANT 01

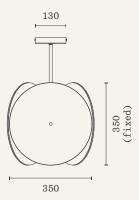


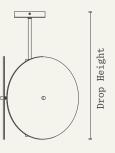
The Arch Collection features vertical panels surrounding a radial central light source creating a soft and ambient glow.

SNELLING









MATERIALS

Brass (Fixture / Panel) Glass (Panels) Acrylic (Tube)

LAMP

7.4W LED
Warm White 3000K
800 Lumens
Dimmable
24V transformer supplied

METAL FINISHES

Natural Brass Brushed Gold Blackened Brass Brushed Chrome

GLASS

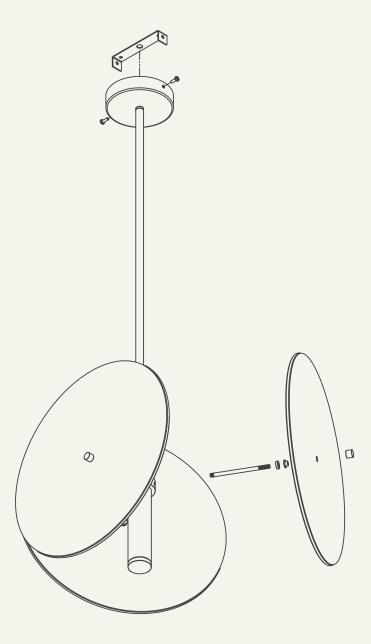
Bronze Reflective Natural Brass Panel

DROP HEIGHT

Please provide ceiling height and finished floor measurement to determine suitable custom drop height dimensions.

Notes

Lead time - see website IP Rating available 3 year warranty



ASSEMBLY INSTRUCTIONS

Lighting must be installed by a qualified electrician, an external driver is supplied.

After unpacking the pendant, feed the wire through the drop tube and screw that to the light body.

Fit the ceiling mount and rose.

Fit the glass panels with the final caps.