SEIZING THE MOMENT

Tackling entrenched inequalities to end epidemics



SEIZING THE MOMENT

Tackling entrenched inequalities to end epidemics

CON ENTS

6 Foreword

8 INTRODUCTION AND SUMMARY

- 10 Coming up short in a milestone year for HIV responses
- 13 Progress towards the 90–90–90 targets
- 17 Gaps expose entrenched inequalities
- 26 People-centred approaches to pandemics
- 33 Seizing the moment

40 ADVANCING TOWARDS THE THREE ZEROS

- 44 Zero new infections
- 47 Zero AIDS-related deaths
- 51 Zero discrimination
- 56 Maximizing the impact of HIV responses
- 61 Measuring HIV epidemic transitions

60 **2020 COMMITMENTS**

- 70 Gains in HIV testing and treatment
- 74 Region and country progress
- 79 Declines in condom use among young women
- 81 Combination prevention for key populations
- 85 Pre-exposure prophylaxis
- 85 Voluntary medical male circumcision

106 SYNERGIES BETWEEN PANDEMIC RESPONSES

- 112 Leveraging HIV leadership and lessons against a new pandemic threat
- 114 Adapting HIV services during the COVID-19 pandemic
- 118 Turning a crisis into an opportunity for multimonth dispensing of HIV medicines
- 121 Avoiding antiretroviral medicine stock-outs during the COVID-19 pandemic
- 123 Adapting services for key populations during the COVID-19 pandemic



128 SECURING RIGHTS

- 133 Sexual and reproductive health and rights
- 136 Unequal gender norms undermine health rights
- 138 Gender-based violence
- 143 Challenges faced by adolescent girls and young women
- 144 Access to education
- 146 Working without pay or protections
- 148 Comprehensive approaches to empowerment and health
- 156 Laws and policies

172 SUSTAINABLE, PEOPLE-CENTRED APPROACHES

- 177 HIV responses and universal health coverage
- 179 Integrating HIV and other health services
- 195 Leaving no one behind
- 213 Investment and sustainability
- 215 HIV funding is losing momentum
- 218 HIV financing during global crises
- 222 No simple trade-offs

238 **REGION PROFILES**

- 240 Eastern and southern Africa
- 258 Western and central Africa
- 272 Asia and the Pacific
- 292 Latin America
- 306 Caribbean
- 322 Middle East and North Africa
- 338 Eastern Europe and central Asia
- 352 Western and central Europe and North America

362 ANNEX ON METHODS

- 364 Part 1. Methods for deriving UNAIDS HIV estimates
- 369 Part 2. Methods for deriving the 90–90–90 targets
 - 375 Part 3. Data on key populations
 - 377 Part 4. Subnational HIV estimates for sub-Saharan Africa
 - 379 Part 5. Laws and policies scorecards

05

07

SEIZING THE MOMENT



Like the HIV epidemic before it, the COVID-19 pandemic is exposing our world's fragilities—including persistent economic and social inequalities and woefully inadequate investments in public health.

In many parts of the world, COVID-19 is colliding with the ongoing HIV epidemic. As the latest UNAIDS report shows, the HIV epidemic remains enormous, unfinished business. Gender inequalities, gender-based violence and the criminalization and marginalization of vulnerable groups continue to drive HIV forward.

This crisis is a wake-up call to do things differently. We need a recovery based on economic and social justice since response gaps in pandemics, whether HIV or COVID-19, lie along the fault lines of inequality.

António Guterres United Nations Secretary-General

FOREWORD

The COVID-19 pandemic has changed our world immeasurably over the past six months.

I am proud that decades of experience in responding to HIV are being used in the response to the coronavirus, and that activists all over the world are working hard to make sure that the disruption to HIV services is minimized. This report profiles some activists, like Theary So from Cambodia who has been living with HIV for 15 years. Theary provides counselling services every day at the Khmer–Soviet Friendship Hospital in Phnom Penh, the country's first HIV treatment site that is now being used to respond to COVID-19.

Our progress towards ending AIDS as a public health threat by 2030 was already off track before the COVID-19 outbreak. Now this crisis has the potential to blow us even further off course. Modelling conducted on behalf of UNAIDS and the World Health Organization has shown that a six-month disruption to medical supplies could result in an additional 500 000 AIDS-related deaths in sub-Saharan Africa alone by the end of 2021.

We cannot allow the hard-fought gains made in the HIV response to

be reversed. Especially as there is still so far to go to finish the job.

Of the 38 million people living with HIV, 25.4 million people are now on treatment. That means 12.6 million people are still waiting. New HIV infections have been reduced by 23% since 2010, thanks in large part to a substantial decrease of 38% in eastern and southern Africa. But HIV infections have increased by 72% in eastern Europe and central Asia, by 22% in the Middle East and North Africa and by 21% in Latin America.

Globally, there were still 690 000 AIDS-related deaths in 2019 and 1.7 million new infections. Our 2020 targets of reducing AIDS-related deaths to fewer than 500 000 and new HIV infections to fewer than 500 000 will be missed.

Gender-based violence and inequalities continue to drive the epidemic. In sub-Saharan Africa, young women and adolescent girls accounted for one in four new infections in 2019, despite making up about 10% of the total population.

It is estimated that globally 243 million women and girls (aged 15–49 years) have been subjected to sexual and/or physical violence perpetrated by an intimate partner in the past 12 months. Meanwhile, we know that women who experience such violence are 1.5 times more likely to acquire HIV than women who have not experienced violence. Among marginalized groups, a high prevalence of violence is also linked with higher rates of HIV infection. Female sex workers have a 30-times greater risk of acquiring HIV than the general population.

We know how to treat HIV and how to prevent people from becoming infected. What we desperately need is a different politics to guarantee that everyone everywhere has the right to health.

This must include concerted efforts to dismantle the injustices and inequalities that put young women and girls, gay men and other men who have sex with men, sex workers, transgender people, people who use drugs, prisoners and migrants at greater risk of becoming infected with HIV.

The HIV prevention crisis must be tackled by granting everyone everywhere the right to health, tearing down the barriers that stop people receiving essential services. In tackling COVID-19, we must learn the painful lessons from a history



of unequal access in dealing with HIV. Millions died of AIDS-related illnesses while there were medicines available that could have saved their lives. We must ensure that COVID-19 treatments and an eventual vaccine against the coronavirus are made available to everyone everywhere, free at the point of use. A People's Vaccine.

We need a multisectoral response to HIV and other epidemics by making sure, for example, that boys and girls complete secondary education, that people are no longer criminalized for who they are or who they love, that there is a rights-based public health approach to drug use.

Successful pandemic responses must be rooted in human rights, be evidence-based, community-led and fully funded. We must learn the lesson once and for all. HIV has been slipping down the international agenda for some years. That is why I am calling on leaders to come forward to support a United Nations General Assembly High-Level Meeting on Ending AIDS in 2021 to address with urgency the outstanding issues that are holding us back from ending the epidemic as a public health threat by 2030.

We must not drop the ball on HIV.

The UNAIDS 2020 global report is a call to action. It highlights the scale of the HIV epidemic and how it runs along the fault lines of inequalities. We can and must close the gaps.

Winnie Byanyima UNAIDS Executive Director

INTRODUCTION AND SUMMARY

A deadly virus jumps the species barrier and quietly spreads. Little is done at first. Denial, discrimination and discord undermine an effective response. The poor and marginalized are the most exposed to infection and death, and the least able to cope with the broader impacts of the disease. Resentment and frustration build. Emotions boil over. Protestors march.

When HIV emerged as a global pandemic, change took years. When the calls from activists and the coffins of the dead could no longer be ignored, consensus was achieved, and global commitments were made. Public health actions that once seemed impossible are now commonplace.

An unprecedented global health crisis requires an unprecedented

approach. For COVID-19, the time frame for debate and change has been compressed from years to weeks.

As health systems mobilize, communities lock down and economies slide into recession. COVID-19 has reminded the world of uncomfortable truths. Women are beset by violence in their own homes. Girls outside of school are exposed to harmful practices, including early marriage. Regulations and policing measures ostensibly aimed at maintaining law and order are used to harass and harm minority groups, the poor and the vulnerable. People who labour within informal economies work without a net, denied workplace health and safety standards, and ineligible for unemployment and health care benefits.

Efforts to undo centuries of inequality have been slow and prone to setbacks. The shackles of poverty, racism and sexism have been too easy for the privileged to ignore. A ravenous hunger for economic growth has too frequently overcome calls for action on climate change, and for expanded access to health care and strengthened social safety nets.

Simmering frustrations are again boiling over. Powerful men sexually assaulting young women cannot be tolerated. #MeToo. The killing of unarmed black men by white police officers is not a reasonable use of force. Black Lives Matter. Inequality must be confronted. Protestors again fill the streets.

WHEN HIV EMERGED AS A GLOBAL PANDEMIC, CHANGE TOOK YEARS. FOR COVID-19, THE TIME FRAME FOR DEBATE AND CHANGE HAS BEEN COMPRESSED FROM YEARS TO WEEKS.

Credit: Ericky Boniphace/AFP

Sald states

an ridski

STATIST.

Coming up short in a milestone year for HIV responses

Demands for social transformation are building as the global HIV response reaches an important milestone. Four years ago, the United Nations (UN) General Assembly agreed that ending the AIDS epidemic by 2030 required an accelerated expansion of HIV services alongside rightsaffirming and enabling environments for those services. Interim targets were agreed to be achieved by the end of 2020.

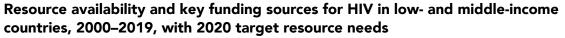
Significant progress has been achieved. Dozens of countries from a diverse range of geographic, economic and epidemic settings are on track or nearly on track to achieve many of these commitments, proving that bold targets can be met with sufficient political will, financial resources and community engagement. A common thread among these countries is determined political leadership on AIDS, strong community engagement, rights-based and multisectoral approaches, and the consistent use of scientific evidence to guide concerted action. These hallmarks of success are relevant not only for other countries' responses to HIV—they are vital lessons for the world as it mobilizes against a new pandemic threat.

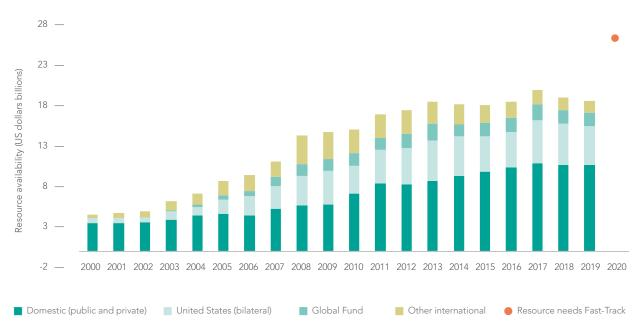
However, the sad truth is that successes in some countries and regions are tempered by failures in others. The global aggregate of country data reported to UNAIDS shows that the world has invested too few resources, provided too few people with services and failed to bend the curves of new HIV infections and AIDS-related deaths as significantly as was envisioned in the UNAIDS Fast-Track Strategy.

As a result, all global targets for 2020 will be missed.

The funding gap for HIV responses is widening. Momentum established by global agreement on the Millennium Development Goals (MDGs) in 2000 has been lost in the Sustainable Development

FIGURE 0.1





Source: UNAIDS financial estimates, July 2020 (see http://hivfinancial.unaids.org/hivfinancialdashboards.html). Note: Constant 2016 US dollars.

1 Resource availability estimates are presented in constant 2016 US dollars to account for inflation and thus be comparable to the target that was set by the UN General Assembly in the 2016 Political Declaration on Ending AIDS.

Goal (SDGs) era. Increases in resources for HIV responses in low- and middle-income countries stalled in 2017, and funding decreased by 7% between 2017 and 2019.¹ The total HIV funding available in these countries in 2019 amounted to about 70% of the 2020 target set by the UN General Assembly (Figure 0.1). Key enablers of effective HIV responses—equitable access to education and health care, and laws and justice systems that protect the rights of the most marginalized within society—remain neglected in dozens of countries across multiple regions. This collective failure to invest sufficiently in comprehensive, rights-based HIV responses comes at a terrible price: from 2015 to 2020, there were 3.5 million more HIV infections and 820 000 more AIDS-related deaths than if the world was on track to meet its 2020 targets (Figures 0.2 and 0.3).

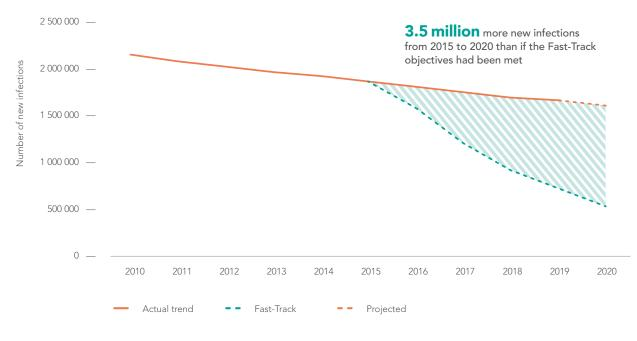
The blueprint for success is widely available. The world can do better.



1 Resource availability estimates are presented in constant 2016 US dollars to account for inflation and thus be comparable to the target that was set by the UN General Assembly in the 2016 Political Declaration on Ending AIDS.

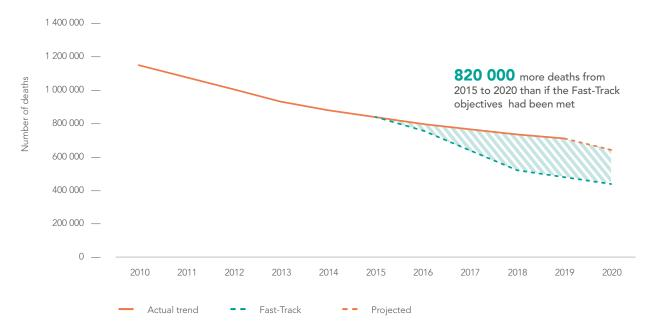
FIGURE 0.2

New HIV infections projected through 2020, and modelled prediction resulting from Fast-Track interventions, global, 2010–2020



Source: Special analysis by Avenir Health using UNAIDS epidemiological estimates, 2020 (see https://aidsinfo.unaids.org/).

FIGURE 0.3 AIDS-related deaths projected through 2020, and modelled prediction resulting from Fast-Track interventions, global, 2010–2020



Source: Special analysis by Avenir Health using UNAIDS epidemiological estimates, 2020 (see https://aidsinfo.unaids.org/). Note: Methods for the estimation of AIDS-related mortality have been improved since 2016. As a result, the most recent estimates for AIDS-related mortality (orange line) are lower before 2016 than the estimates that were used to calculate the 2020 targets (green dotted line).

Progress towards the 90–90–90 targets

The first of 10 core commitments within the UN General Assembly's 2016 Political Declaration on Ending AIDS are the 90–90–90 targets, which aim to bring HIV testing and treatment to the vast majority of people living with HIV by 2020, and to reduce the amount of HIV in their bodies to undetectable levels that will keep them healthy and prevent further spread of the virus.

Achieving the 90–90–90 target results in a minimum of 73% of people living with HIV having suppressed viral loads. At the end of 2019, 14 countries three regions had achieved the 73% target—Australia, Botswana, Cambodia, Eswatini, Ireland, Namibia, the Netherlands, Rwanda, Spain, Switzerland, Thailand, Uganda, Zambia and Zimbabwe. Each has used epidemiological and programme data to dig deeper and bring HIV services to underserved subpopulations. Eswatini and Switzerland have made the remarkable achievement of surpassing the 2030 targets of 95–95–95, meaning that a minimum of 86% of people living with HIV have suppressed viral loads. Notably, Eswatini has

> Increased access to antiretroviral therapy has averted an estimated 12.1 million AIDS-related deaths since 2010.

achieved each of the 2030 targets: 95% of people living with HIV know their HIV status, 95% of people living with HIV who know their HIV positive status are accessing treatment and 95% of people on treatment have suppressed viral loads.

Globally, there have been gains across the HIV testing and treatment cascade. At the end of 2019, 81% [68–95%] of people living with HIV knew their HIV status, and more than two thirds (67% [54–79%]) were on antiretroviral therapy, equal to an estimated 25.4 million [24.5 million–25.6 million] of the 38.0 million [31.6 million–44.5 million] people living with HIV—a number that has more than tripled since 2010.

Gains in treatment effectiveness, as well as increases in the number of people who know their status and are on treatment, are reflected in the fact that rates of viral load suppression among all people living with HIV rose by 44% (or 18 percentage points) between 2015 and 2019. Almost 59% [49–69%] of people living with HIV globally had suppressed viral loads in 2019 (Figure 0.4).

Increased access to antiretroviral therapy has averted an estimated 12.1 million AIDS-related deaths since 2010. The estimated 690 000 [500 000–970 000] lives lost due to AIDS-related illnesses worldwide in 2019 is a 39% reduction since 2010, but still far too many people dying unnecessarily (Figure 0.6).

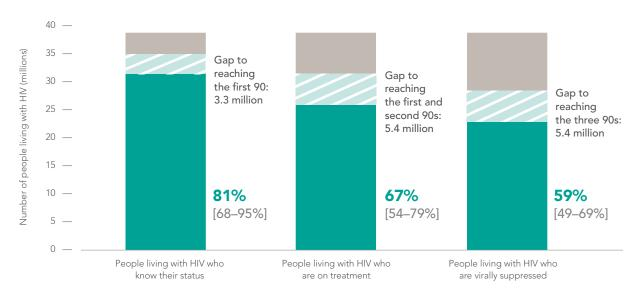


FIGURE 0.4 HIV testing and treatment cascade, global, 2019

ANTIRETROVIRAL THERAPY INNOVATIONS IMPROVE TREATMENT OUTCOMES

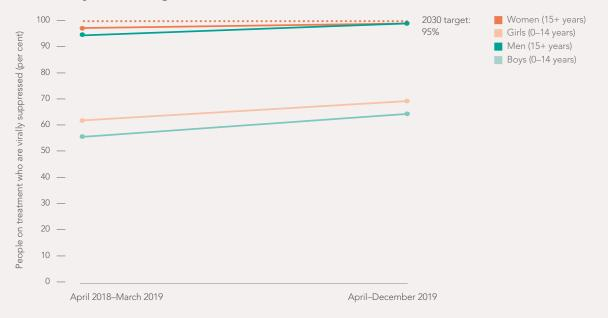
The introduction of dolutegravir as part of a fixed-dose combination of antiretroviral medicines has been shown to be better tolerated, less likely to lead to treatment disruption and more associated with rapid viral suppression than other first-line antiretroviral regimens currently in use. The impact of dolutegravir can be seen in the higher rates of viral suppression achieved among people on treatment in Malawi (Figure 0.5).

Meanwhile, a potential breakthrough treatment advancement is a step closer to reality. HIV medicines that can be taken once a month—or even less frequently—could soon be an option for people living with HIV, making treatment simpler and more convenient than the daily oral dosing that is currently used. The ATLAS and FLAIR trials found that a monthly or two-monthly injection with the antiretroviral drugs cabotegravir and rilpivirine is as effective as standard daily oral therapy (1–4).

A large majority of study participants in the ATLAS and FLAIR trials said they preferred injections to daily oral treatment. In a separate, small study among HIV-positive women in the United States of America, a majority preferred the monthly injectable option, citing the convenience and confidentiality it afforded them (5).

FIGURE 0.5

Viral load suppression with introduction of dolutegravir in April 2019, Malawi, by sex and age, 2018–2019



Source: Personal communication with Ms Tadala Hamisi, Pharmacist, Department for HIV and AIDS, Ministry of Health, Malawi, 23 June 2020. Note: Threshold of detection: <1000 copies per mL.

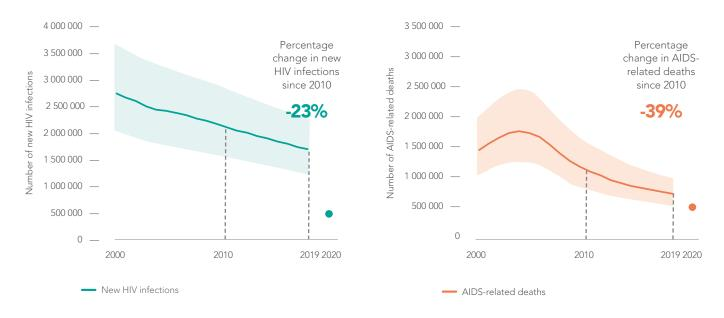


FIGURE 0.6

Number of new HIV infections and AIDS-related deaths, global, 1990–2019


Source: UNAIDS epidemiological estimates, 2020 (see https://aidsinfo.unaids.org/).

Combination prevention works, but gaps are limiting progress

A combination approach to HIV prevention that includes behavioural, biomedical and structural approaches and is tailored to those in greatest need can lead to steep reductions in HIV infections. This has been demonstrated by four large cluster randomized trials involving more than a quarter of a million people in Botswana, Kenya, South Africa, Uganda and Zambia (6–10).

The launch of the Global HIV Prevention Coalition in 2017 sparked renewed focus among participating countries towards achieving global prevention targets. More than 15 million men and boys across 15 priority countries have been voluntarily and medically circumcised since the beginning of 2016. The introduction of preexposure prophylaxis (PrEP) to the HIV prevention tool chest has contributed to steeper reductions in HIV infections among gay men and other men who have sex with men in several cities in North America, Europe and Australia. However, major gaps remain, and some key aspects of HIV prevention may be sliding backwards. The budgets of condom social marketing programmes in sub-Saharan Africa have been slashed in recent years, and a new generation of sexually active young people has not been exposed to the intense condom promotion that was in place a decade ago. Condom use at last higher risk sex reported by young women and young men has recently declined in several countries in sub-Saharan Africa. Key populations in dozens of countries globally are unable to access multiple HIV prevention services. The vast majority of people who can benefit from PrEP cannot access it, and the condom use, voluntary medical male circumcision (VMMC) and PrEP targets set for 2020 are out of reach.

Progress on the prevention of HIV transmission remains far too slow. The estimated 1.7 million people [1.2 million–2.2 million] who acquired HIV worldwide in 2019 marked a 23% decline in new HIV infections since 2010, but that was more than three times higher than the milestone of 500 000 that was set for 2020 (Figure 0.6).



Gaps expose entrenched inequalities

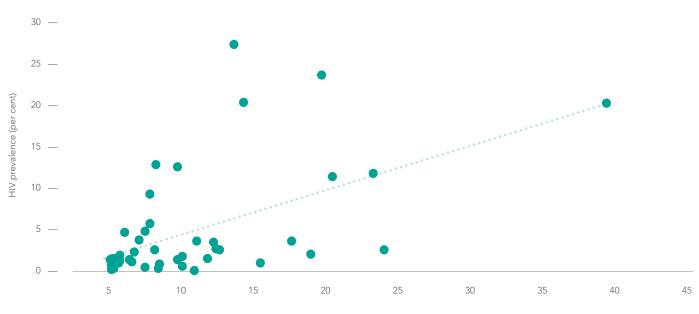
The gaps in HIV responses and resulting HIV infections and AIDS-related deaths lie upon fault lines of inequality.

Data from 46 countries in sub-Saharan Africa show a positive relationship between HIV prevalence and income disparity (Figure 0.7). After controlling for education, gender inequality and income per capita, a one-point increase in a country's 20:20 ratio corresponds to a two-point increase in HIV prevalence.²

Unequal gender norms that limit the agency and voice of women and girls, reduce their access to education and economic resources, and stifle their civic participation contribute to the higher HIV risk faced by women in settings with high HIV prevalence. Younger women are at particular risk. In sub-Saharan Africa, adolescent girls and young women (aged 15 to 24 years) accounted for 24% of HIV infections in 2019, more than double their 10% share of the population (Figure 0.9). Women and girls of all ages accounted for 59% of new HIV infections in sub-Saharan Africa.

Outside of sub-Saharan Africa, older adult men (aged 25 and above) account for the majority of new HIV infections (Figure 0.10). A considerable proportion of these men are gay men and other men who have sex with men. Transgender people are also at extremely high risk of acquiring HIV: on average, they have a 13 times greater risk of infection than adults in the general population. Gender norms in many cultures—including binary concepts of gender and taboos about sexuality—also perpetuate stigma, homophobia and transphobia. Lesbian, gay, bisexual, transgender and intersex (LGBTI) persons and

FIGURE 0.7 HIV prevalence and income inequality, sub-Saharan African countries, 2019



Income inequality (ratio of the average income of the richest 20% to the poorest 20%)

Source: UNAIDS epidemiological estimates, 2020 (see https://aidsinfo.unaids.org/); World income inequality database (WIID3c) [database]. New York: United Nations; 2019 (https://www.wider. unu.edu/project/wiid-world-income-inequality-database, accessed 6 June 2020). Note: The dotted line shows the linear relationship between HIV prevalence and income inequality after adjusting for differences across countries in levels of education, gender inequality, gross domestic production and corruption. For every one point increase in a country's income inequality, there is a two percentage point increase in HIV prevalence (regression coefficient: 0.51; 99% confidence intervals: 0.29–0.74).

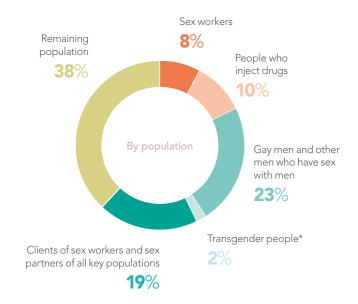
2 The 20:20 ratio compares how much richer the top 20% of a given population is to the bottom 20% of that population.

marginalized women (such as sex workers or women who use drugs) who fear judgement, violence or arrest struggle to access sexual and reproductive health services, especially those related to contraception and HIV prevention.

Additional key populations at higher risk of HIV infection include people who inject drugs, sex workers and prisoners. Although they are a small proportion of the general population, key populations and their sexual partners accounted for more than 60% of new adult HIV infections globally in 2019 (Figure 0.8).

FIGURE 0.8

Distribution of new HIV infections by gender and population, global, 2019



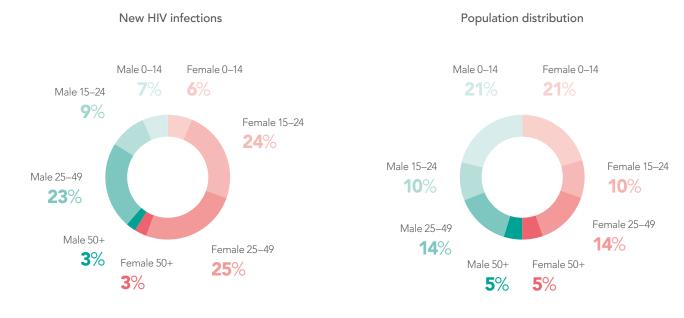
Although they are a small proportion of the general population, key populations and their sexual partners accounted for more than 60% of new adult HIV infections globally in 2019.

* Data only included from Asia and the Pacific, the Caribbean, eastern Europe and central Asia, Latin America, and western and central Europe and North America. Source: UNAIDS epidemiological estimates, 2020 (see https://aidsinfo.unaids.org/); UNAIDS special analysis, 2020 (see methods annex).



FIGURE 0.9

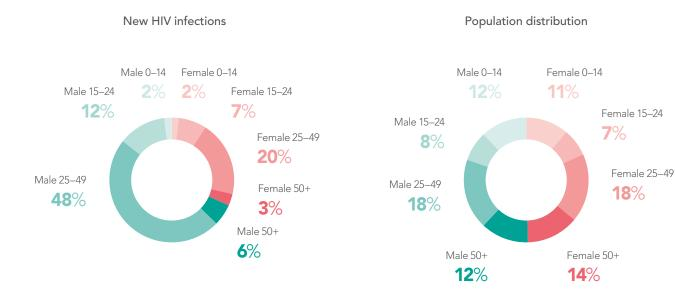
Distribution of new HIV infections and of the population, by age and sex, sub-Saharan Africa, 2019



Source: UNAIDS epidemiological estimates, 2020 (see https://aidsinfo.unaids.org/).

FIGURE 0.10

Distribution of new HIV infections and of the population, by age and sex, outside of sub-Saharan Africa, 2019



Source: UNAIDS epidemiological estimates, 2020 (see https://aidsinfo.unaids.org/).

COVID-19 amplifies inequalities

The COVID-19 pandemic is affecting the lives and livelihoods of people everywhere, but the impact is especially severe among people who are socioeconomically disadvantaged and marginalized, and among people with underlying medical conditions (11, 12).

The COVID-19 crisis is amplifying the deep inequalities that thwart the realization of individual and collective health rights. In some contexts, efforts aimed at controlling the spread of COVID-19 have penalized the most vulnerable in society, such as women, the homeless, those living in poverty, or those who are already marginalized, stigmatized or criminalized.

Extended confinement measures and restrictions on movement—compounded by economic and social stresses brought on by the pandemic—have coincided with reports in many countries of increased numbers of women and girls facing abuse (13). Country-wide school closures implemented to fight the spread of the virus in more than 190 countries have led to more than 1.57 billion learners being out of school, including 743 million girls (14, 15). The impact of this period of disrupted education will be far-reaching, and it is likely to hit marginalized girls the hardest (16).

Lessons learned from the Ebola crisis show that school closures can lead to increases in genderbased violence, teenage pregnancies, child marriage, exploitation and other forms of abuse against adolescent girls (including online sexual exploitation and grooming). School closures may be especially devastating for girls with greater vulnerabilities, such as refugees, internally displaced persons, returnees and girls living with disabilities (17).

There have been alarming reports of police powers being used to harass, harm and arrest vulnerable and criminalized groups, such as sex workers, people who use drugs, people living with HIV and LGBTI people. Sex workers all over the world are reporting increased discrimination and harassment, with reports of punitive crackdowns against sex workers resulting in raids on homes, compulsory COVID-19 testing, and arrests and threatened deportation of migrant sex workers (18). Restrictions created for the response to COVID-19 have also been specifically used to target marginalized communities, such LGBTI people in some countries, undermining public health objectives and threatening the health and safety of these groups. In Panama, for example, where a gender-based confinement regulation called for men and women to stay at home on alternating days, transwomen have reported experiencing harassment or even being detained for allegedly being a male out on the wrong day (19, 20). In Hungary, the state of emergency was used to propose a new bill to remove the right of people to change their gender and name on official documents in order to ensure conformity with their gender identity, which is a clear breach of international human rights to the legal recognition of gender identity (21).

As the new coronavirus spreads in sub-Saharan African countries with high HIV prevalence, there is evidence that people living with HIV should be considered a high-risk group for COVID-19 responses. In Western Cape, South Africa, patient data from more than 3.4 million adults between March and June 2020 show that people living with HIV had a modestly increased risk of COVID-19 death compared to HIV-negative patients, irrespective of viral suppression (22). The study was not able to assess the effects of socioeconomic status of the patients. Data from population-based surveys from eight countries with a high burden of HIV suggest that people living with HIV have a greater likelihood of living in conditions that make physical distancing difficult. A preliminary analysis of Demographic Health Survey data from Angola, Haiti, Malawi, Mozambique, Rwanda, South Africa, Zambia and Zimbabwe suggests that people living with HIV have significantly higher odds of living in a household with a shared toilet and higher odds of living in a household without a radio (Figure 0.11) (23).

Accelerating innovations to minimize COVID-19 disruptions to HIV services

As the spread of the new coronavirus threatens to overwhelm health system capacities and lockdowns limit movement and strain economies, people living with HIV and people at higher risk of HIV infection are facing life-threatening disruptions to health and HIV services. VMMC, condom production and distribution, PrEP, HIV testing and treatment, and other programmes have all been negatively affected.

FIGURE 0.11

Individuals living in a household who share a toilet with others and do not possess a radio, by HIV status, pooled analysis of eight countries



* Statistically significant (P <0.05).

**Pooled odds ratio and 95% confidence interval for eight countries, adjusted for urban residence.

Surveys included: Angola 2015–2016 DHS, Haiti 2016–2017 DHS, Malawi 2015–2016 DHS, Mozambique 2015 AIS, Rwanda 2014–2015 DHS, South Africa 2016 DHS, Zambia 2016 DHS and Zimbabwe 2015 DHS.

Note: The data points in this graphic represent the odds that a person living with HIV lives in a household with a shared toilet or lives in a household that does not have a radio compared to the odds for those who are not living with HIV. An odds ratio of 1 means that individuals living with HIV are just as likely as those who are HIV-negative to live in a household with these characteristics. An odds ratio of more than 1 (as seen here) means that people living with HIV are more likely to live in households with these characteristics.

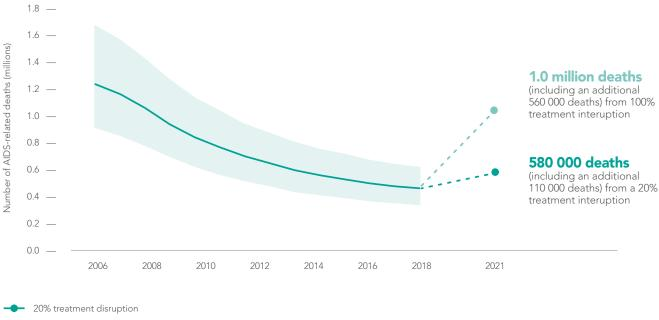
Such disruptions could see the global HIV response fall further behind on its 2020 commitments. Recent modelling has estimated that a total disruption of antiretroviral therapy for six months could lead to more than 500 000 [471 000–673 000] additional deaths from AIDSrelated illnesses (including tuberculosis) in sub-Saharan Africa in 2020–2021 (24). An interruption of antiretroviral therapy for 20% of people living with HIV for six months would result in more than 110 000 additional AIDS-related deaths (Figure 0.12) (24, 25). HIV and other critical health services must be maintained as communities, cities and countries respond to this new pandemic.

Countries around the world are accelerating HIV response innovations to minimize disruptions. HIV service delivery models that emphasize client autonomy and self-care—and that minimize physical contact with health facilities—are proving critical during a time when health facilities need to cater for the influx of COVID-19 patients, while at the same time maintaining vital health services without putting other clients at risk of COVID-19 infection. HIV self-testing, which empowers people to choose for themselves the circumstances in which they take an HIV test, has the advantage of decongesting health facilities and increasing access to HIV testing to populations at higher risk of HIV infection. Burundi, Eswatini, Guatemala and Myanmar are among the countries that have reported expanding HIV self-testing during the COVID-19 pandemic (26).

Community-based services are also growing in importance. In Nigeria's Cross River State, for example, community treatment management teams have been responsible for 92% of HIV diagnoses since lockdown measures were put in place in March 2020 (27).

In many countries, community organizations of people living with HIV and people at higher risk of HIV infection are playing leading roles in efforts to bring HIV prevention tools and information, self-test kits, antiretroviral medicines and other essential medications to the people who need them, including through social media platforms and home delivery. In remote communities

FIGURE 0.12



The impact of six months of varying levels of treatment interruption on AIDS-related deaths, sub-Saharan Africa, 2020–2021

---- 100% treatment disruption

Sources: UNAIDS epidemiological estimates, 2019. Projected estimated AIDS-related deaths and child new HIV infections were derived from mathematical modelling by five research groups exploring disruptions of HIV prevention and treatment services over periods of three and six months and their effect on HIV mortality and incidence in sub-Saharan Africa. For the 100% disruption: pre-print manuscript available at: Jewell B, Mudimu E, Stover J, Kelly SL, Phillips A, Smith JA et al. for the HIV Modelling Consortium. Potential effects of disruption to HIV programmes in sub-Saharan Africa caused by COVID-19: results from multiple models. Manuscript before publication. https://doi.org/10.6084/m9.figshare.12279914.v1. The 20% disruption projection was produced by Britta L Jewell; Department of Infectious Disease Epidemiology, Imperial College London; Edinah Mudimu, Department of Decision Sciences, University of South Africa; John Stover Avenir Health; Debra ten Brink, Burnet Institute; Andrew N Phillips, Institute for Global Health, University College London; 25 June 2020.

in the Republic of Moldova, for instance, nongovernmental organizations have been delivering antiretroviral medicines to the homes of about 800 people living with HIV and 100 people who are using PrEP (28).

Multimonth dispensing of antiretroviral medicines is reducing the strain on health facilities and putting people living with HIV in greater charge of their treatment. Early adopters of multimonth dispensing have been better placed to avoid serious disruptions to their HIV treatment services during the COVID-19 pandemic. In Zimbabwe, for example, 80% of people on HIV treatment were already receiving three-month supplies of antiretroviral medicines in early 2020, and an eight-month national supply of first-line antiretroviral medicines stands as a solid buffer against stock-outs (26). Other countries have accelerated multimonth dispensing during the COVID-19 crisis or temporarily adopted more liberal dispensing policies (26). For instance, South Africa's Department of Health's Central Chronic Medicines Dispensing and Distribution programme decided in late May 2020 to provide automatic sixand 12-month extensions of antiretroviral medicine prescriptions (29).

Stigma discourages people from seeking health services

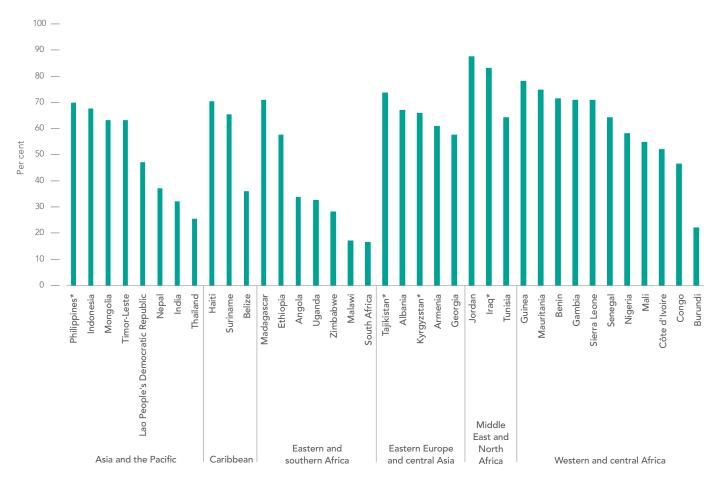
As the COVID-19 pandemic unfolds, old fears and prejudices are resurfacing. Some countries have taken the short-sighted step of using criminal law to sanction COVID-19 exposure and transmission, including the extreme case of a South African businessman arrested for attempted murder after allegedly testing positive for COVID-19 and then returning to work (30, 31). Such state actions could discourage people from seeking testing and undergoing contact tracing. This has been the reality for millions of people living with HIV for decades. Among 151 reporting countries, 92 continue to criminalize HIV exposure, transmission and nondisclosure—all grave violations of the rights of people living with HIV that also frustrate efforts to control HIV epidemics. These laws reinforce stigma and discrimination against people living with HIV and those more vulnerable to HIV infection, they disregard up-to-date knowledge on the science of HIV-related risks and harms, and they have adverse impacts on public health.

The most recent data from population-based surveys show that while discriminatory attitudes

towards people living with HIV are declining consistently in some regions, they are rebounding in others. In eastern and southern Africa, for instance, discriminatory attitudes have been reduced to historically low levels in some countries. Elsewhere, however, disconcertingly large proportions of adults continue to hold discriminatory attitudes towards people living with HIV. In 25 of 36 countries with recent data on a composite indicator that includes two types of discriminatory attitudes, more than 50% of people aged 15 to 49 years reported having discriminatory attitudes towards people living with HIV (Figure 0.13).

FIGURE 0.13

Percentage of people aged 15 to 49 years who report discriminatory attitudes towards people living with HIV, countries with available data, 2014–2019



*Data are for women aged 15–49 only.

Source: Population-based surveys, 2014–2019. Note: Discriminatory attitudes are measured through "No" responses to either of two questions: (1) Would you buy fresh vegetables from a shopkeeper or vendor if you knew this person had HIV?; and (2) Do you think that children living with HIV should be able to attend school with children who are HIV-negative? Fear of prosecution can deter people living with HIV, or those at higher risk of HIV infection, from talking openly to their physicians or counsellors, disclosing their HIV-positive status or using available HIV testing and treatment services (32–34). Surveys of people living with HIV confirm that stigma and discrimination at health-care facilities—in the shape of denial of care, dismissive attitudes, coerced procedures or breaches of confidentiality—remain disturbingly common.

Across 13 countries with available data, the percentage of people living with HIV who reported being denied health services at least once in the previous 12 months because of their HIV status ranged from 1.7% in Malawi to as high as 21% in Peru and Tajikistan. Coerced medical or health procedures remain common, as do breaches of confidentiality by health-care professionals (reported by at least 15% of people in eight of 13 countries with available data). Significant proportions of people living with HIV also reported that their ability to obtain antiretroviral therapy was conditional on them using certain forms of contraception.

Gender inequality and HIV risks

Incremental gains towards gender equality in recent decades leave women and girls short of educational and economic opportunities, and they remain disproportionately affected by poverty, violence and injustice (*35*).

Unequal gender norms deny women and girls the ability to make their own choices about health care, assign them with higher levels of domestic work and caregiving responsibilities, curtail their freedom to enter and remain in the labour force on terms that suit their needs, and ultimately impact women's economic independence, security and control. In much of the world, women continue to have insufficient access to high-quality sexual and reproductive health information, education and services—including family planning.

Violence impacts the lives of hundreds of millions of women and girls: nearly one in three women worldwide have experienced physical or sexual violence by an intimate partner, nonpartner sexual violence or both in their lifetime (*36*). Across 46 countries with available data between 2014 and 2018, the percentage of women aged 15 to 49 years who reported having experienced physical and/or sexual violence by an intimate partner in the past 12 months ranged from 3.5% in Armenia to 47.6% in Papua New Guinea (*37*). Women belonging to ethnic and other minorities, transgender women and women with disabilities face a higher risk of different forms of violence (38).

Adolescent girls and young women face particular challenges that can leave them at elevated risk of unintended pregnancy, violence and HIV. Many are unable to access the sexual and reproductive health services they need: of the 38 million sexually active adolescent girls aged 15 to 19 years globally, more than half are not using contraceptives (39). At least 10 million unintended pregnancies occur each year among adolescent girls aged 15 to 19 years in low- and middle-income countries, and complications during pregnancy and childbirth are the leading cause of death globally for girls aged 15 to 19 years (40–42).

Knowledge about sexual and reproductive health and the prevention of HIV and sexually transmitted infections (STIs) among adolescent girls and young women is also low: only about one third of women aged 15 to 24 years in sub-Saharan Africa have comprehensive knowledge about HIV (43). This high level of vulnerability is fuelled by a complex interplay of social, economic and structural drivers, including poverty, gender inequality, unequal power and relationship dynamics, gender-based violence, social isolation and limited access to schooling.

Women living with HIV face particular challenges, as HIV stigma and gender inequality intersect and negatively impact their health (44). While health-care settings should be safe spaces, as many as one in three women living with HIV across 19 countries report experiencing at least one form of discrimination related to their sexual and reproductive health in a health-care setting within the past 12 months (45).

Women living with HIV are also about five times more likely to develop cervical cancer than their HIV-negative counterparts (46). This risk is linked to the human papillomavirus (HPV), a common but preventable infection that women with compromised immune systems struggle to clear. High HPV vaccination coverage among girls—combined with dramatically scaled up cervical cancer screening and treatment—could

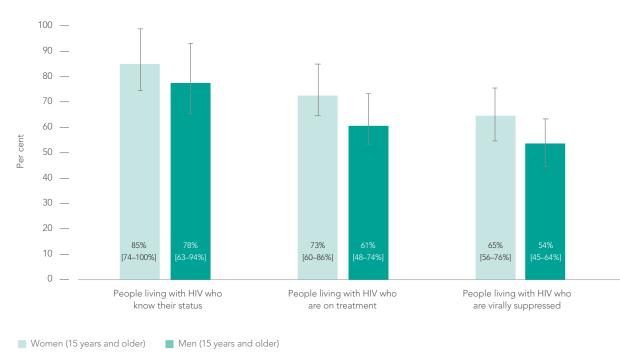


virtually eliminate cervical cancer (47). Despite the clear benefits of such programmes, of the 118 million women who have received the HPV vaccine to date, only 1.4 million (1%) live in low- and middle-income countries (48).

In nearly all regions, women living with HIV are more likely to access HIV testing and antiretroviral therapy than men, in part due to better healthseeking behaviour among women and the existence of HIV-related services designed specifically to reach women (such as services to prevent mother-to-child HIV transmission that are provided during antenatal care). In 2019, treatment coverage globally was 12 percentage points higher among women living with HIV than among men living with HIV, and viral suppression was 10 percentage points higher (Figure 0.14). This treatment gap among men living with HIV contributes to the higher number of new HIV infections among women in sub-Saharan Africa. Recent longitudinal studies have shown how closing these gaps accelerates declines in the incidence of HIV among women, especially young women (49–51).

FIGURE 0.14

HIV testing and treatment cascade among adults (aged 15 years and older), by sex, global, 2019



Source: UNAIDS special analysis, 2020; see annex on methods for more details.

People-centred approaches to pandemics

The COVID-19 pandemic has laid bare the need for systems to be more resilient, flexible and adaptable, and to provide everyone with the services they need in a more effective way (11). Accelerated movement towards universal health coverage can help health systems achieve the highest possible standards of health and wellbeing for all people.

The guiding principle of universal health coverage is equity: everyone—irrespective of race, ethnicity, age, gender or social status—should receive the health services they need without suffering financial hardship due to the costs of paying for those services. A similar set of principles has guided the global HIV response for decades. Strategies that have successfully controlled HIV epidemics have generally followed the principle that no one should be left behind. They uphold people's rights, work with and take the lead from communities, and marshal strong political commitment and reliable financial support. They foster enabling legal, social and institutional environments, and they provide services that are tailored by and for the people in greatest need.

Comprehensive approaches for women and girls

Calls for gender equality are growing louder as women leaders and community mobilizers mark the 25th anniversary of the Beijing Declaration and Platform for Action. A rights-based and genderresponsive approach is needed to overcome the many barriers faced by women and girls, and action is required on multiple fronts. All women require access to a comprehensive package of quality sexual and reproductive health and rights services that are: (a) accessible and gender-responsive; (b) free from coercion and stigma and discrimination; (c) grounded in a human-rights based approach; and (d) linked to other relevant services.

Studies in multiple settings have demonstrated the advantages of integrating HIV and sexual and reproductive health care:

 The Girl Power project in Malawi used a youthfriendly model that offered HIV testing, family planning and STI services in combination. Adolescent girls using the integrated services were 23% more likely to take an HIV test, 57% more likely to receive condoms, 39% more likely to access hormonal contraception and 16% more likely to use services for STIs (52).

- In Viet Nam, the addition of peer education outreach to integrated sexual and reproductive health and HIV services led to a nearly fivefold increase in adolescents seeking HIV testing (53). A systematic review of studies from Eswatini, Kenya, Uganda and the United States also found a potential for increased uptake of HIV testing (54).
- Providing PrEP through routine family planning services is also a promising strategy to reach women in settings with a high burden of HIV, as shown in a study in South Africa where very high PrEP retention rates (92%) were achieved (55).³

An important contributor to sexual and reproductive health and rights is comprehensive sexuality education for adolescents and young people of all genders. Comprehensive sexuality education is cost-effective and improves sexual and reproductive health outcomes, including delayed initiation of sexual intercourse, decreased number of sexual partners, reduced sexual risk-taking and increased use of condoms and contraception, all of which result in reduced rates of STIs, HIV infections and unintended pregnancies (56–58).

Staying in school longer has a protective benefit in reducing the risk of HIV infection (59–61). Higher levels of educational attainment among women are also associated with increased control over sexual and reproductive health and rights (62). Cash transfers can keep young people, particularly girls, in school, improve their academic outcomes, increase their use of health services, delay their sexual debut, reduce early marriage and teen pregnancy, and promote safer sexual behaviours (63, 64).

One of the largest efforts to provide adolescent girls and young women with a comprehensive, multisectoral package of services that addresses the multiple social, economic and structural drivers that fuel HIV risk is the DREAMS partnership, which is funded by the United States President's Emergency Plan for AIDS Relief (PEFPAR).⁴ Safe

³ The World Health Organization (WHO) recommends considering offering PrEP in settings where the incidence of HIV is above 3%. 4 DREAMS is an acronym for "Determined, Resilient, Empowered, AIDS-Free, Mentored and Safe."



spaces are established for the provision of a tailored package of services that include evidenceinformed HIV and violence prevention education, HIV prevention, testing and treatment services, educational and economic interventions, and contextual services for parents, male partners and community members to build a supportive environment.

This approach is having a positive effect on different HIV-related outcomes. In urban Zambia, for example, layering educational and economic interventions on top of safe spaces or social assetbuilding activities resulted in a reduced likelihood of HIV risk behaviours among adolescent girls, including reduced transactional sex and increased consistent condom use and HIV testing (65).

Eliminating child infections and treating children living with HIV

Alongside adolescent girls and young women, children living with HIV are often left without the support and services they need to stay healthy and build sustainable and enjoyable lives.

The number of new child infections resulting from the mother-to-child transmission of HIV has more than halved in less than two decades, progress that in large part reflects the increased provision of antiretroviral therapy to pregnant women living with HIV. Despite this vastly improved treatment coverage, progress towards the elimination of child HIV infections has largely stalled, and the 2018 and 2020 targets for reducing new HIV infections among children were missed. Analyses of epidemiological and programme data are guiding efforts to address the remaining challenges, including treatment coverage gaps among pregnant women living with HIV, interruptions in antiretroviral therapy during pregnancy and breastfeeding, and women acquiring HIV during pregnancy and breastfeeding.

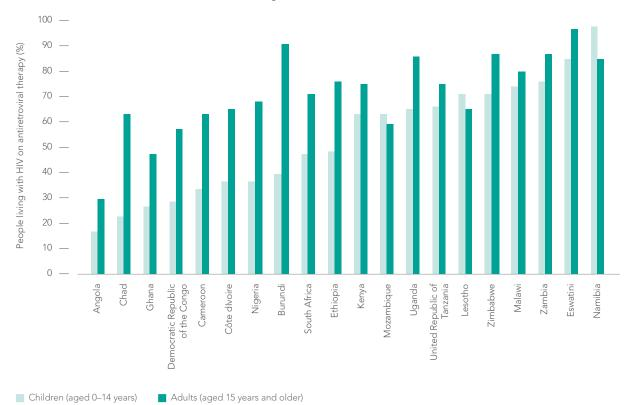
Mentor mother and peer-to-peer models are effective at enabling women and children to access testing, adhere to treatment and remain in care, even in difficult circumstances. These models involve training HIV-positive women to provide front-line health services, advice and support to women and their families (66). In Uganda, the mothers2mothers (M2M) programme significantly increased retention of mother–baby pairs: 82% were retained at six months after cessation of breastfeeding (compared with 42% in the control group), and 71% were retained at 18 months after birth (21% in the control group) (67).

Older children are being missed

Similarly, all of the paediatric treatment targets set in 2016 have been missed, despite a doubling of the number of children living with HIV accessing antiretroviral therapy since 2010. Treatment coverage among children living with HIV lags behind adult treatment coverage in most of the sub-Saharan African countries with large HIV epidemics (Figure 0.15). Across all countries, treatment coverage among children living with HIV in 2019 was just 53% [36–64%], representing a global failure to provide life-sustaining care to 840 000 children (see Chapter 2).

As vertical infections decline, the proportion of children aged 5 to 14 years who are living with HIV has increased. Of the estimated 840 000 children living with HIV not on treatment in 2019, 560 000 of them were between the ages of 5 and 14. Efforts to find and treat these undiagnosed children living with HIV must be accelerated. One strategy is to ensure that children who have lost one or both parents to AIDS-related illnesses have been reached by integrating HIV testing services into programmes supporting orphans and other vulnerable children (68, 69). In addition, studies indicate that large proportions of people enrolled in HIV treatment have family members, including children, whose HIV status is unknown (70-72). Testing those family members through index testing that is rights-based and gender-sensitive can be an effective strategy for identifying older children living with HIV (70, 73–76). Index family testing also improves timely linkages to care, with initiation rates of 42–96% reported in various studies (70, 71, 75, 77, 78). Such family-based approaches also enable parents and their children to access care jointly, which can improve retention (79).

FIGURE 0.15



Antiretroviral therapy coverage among children and adults, sub-Saharan African, focus countries of the Start Free, Stay Free, AIDS Free initiative, 2019

Source: UNAIDS epidemiological estimates, 2020 (see https://aidsinfo.unaids.org/). Note: Botswana data are not available.

Neglected rights of migrants and sex workers leave them exposed to COVID-19 and HIV

There were an estimated 272 million international migrants in 2019, equal to about 3.5% of the global population (80).⁵ Migration is increasingly forced by conflict and violence, natural disasters and the effects of climate change (81). It is conservatively estimated that almost 71 million people were forcibly displaced in 2018, twice as many as two decades earlier (82).

Living in crowded camps, emergency shelters and informal settlements with limited access to health care, displaced people often are highly vulnerable to health threats, including COVID-19. An extensive review of refugee and migrant health in Europe has found that any increased risk that refugees may have for specific diseases can largely be attributed to poor living conditions during and after migration, including in refugee camps (83). Indeed, large proportions of migrants living with HIV were infected after migration (84). User fees, discrimination, social isolation, language and cultural barriers, unsafe working conditions, fear of deportation and a lack of health insurance are among the factors hindering their access to health care (81, 85, 86).

Regional cooperation can ameliorate the difficulties faced by people displaced by crises. For example, Latin American and Caribbean countries have agreed on a road map for the integration of refugees and migrants from the crisis-hit Bolivarian Republic of Venezuela. Within this "Quito Process", several countries are working to provide migrants living with HIV with high-quality antiretroviral medicines, regardless of their immigration status (87).

Many migrants and sex workers share the common challenge of exploitative working conditions. Standard labour protections are denied to those who are forced to work outside the bounds of local labour laws, denying them health and safety benefits while they are working and unemployment benefits when they are not. Where any aspect of sex work is criminalized, sex workers lack legal protections against violence, discrimination and abuse. Denying sex workers the protections



provided to other workers is an exclusion that is particularly harmful during economic downturns and COVID-19 lockdowns (88).

The decriminalization of sex work is a key component for securing rights, health and safety at work for sex workers, and for achieving their self-determination, amplifying opportunities for outreach and peer education, increasing transparency, and reducing stigma and discrimination (89). Decriminalization also reduces the risk of HIV infection, with modelling studies suggesting that decriminalizing sex work could avert 33-46% of HIV infections over 10 years (90). Following nongovernmental organization advocacy in China, the government ended a policy that allowed police to incarcerate sex workers for up to two years without charge, while the Northern Territory in Australia recently decriminalized sex work (see feature story on pg 158).

Living in crowded camps, emergency shelters and informal settlements with limited access to health care, displaced people often are highly vulnerable to health threats, including COVID-19. Large proportions of migrants living with HIV were infected after migration.



Transgender people

Transgender people across the world are subjected to intersecting punitive and discriminatory laws and policies that limit their freedoms, including bodily autonomy, legal identity, privacy and self-expression. In 2019, transgender people were criminalized and/or prosecuted in 19 of 134 reporting countries (91). Transgender women have some of the highest rates of HIV reported for any population, with HIV prevalence of up to 40% reported in some studies (92).

The stigma and discrimination endured by transgender people (including from health-care providers) is frequently associated with poor mental health, substance abuse, lack of familial and social support, homelessness and unemployment—all of which also compromise their access to HIV and other health services (92–96).

Gay men and other men who have sex with men

Impressive successes have been achieved in reducing HIV infections and AIDS-related deaths among gay men and other men who have sex with men in several cities within Australia, North America and western Europe. High levels of condom use, adherence to PrEP and viral suppression have been shown to enable gay men and other men who have sex with men to protect their own health and that of their sexual partners.

In other parts of the world, many communities of gay men and other men who have sex with men are treated as criminals and denied access to the health and HIV services they need. At least 69 countries have laws that criminalize same-sex sexual relations. These laws undermine the basic human rights of lesbians, bisexuals, transgender



persons, and gay men and other men who have sex with men, exposing them to hate speech, violence, forced anal examinations and forced heterosexual marriages.⁶

People who use drugs

The positive public health impact of harm reduction programmes that bring together needle–syringe programmes, opioid substitution therapy, overdose treatment, services for HIV and hepatitis C viral infection, and other services is well established (98). Only a minority of countries provide harm reduction services, however, mostly on a very small scale, and often in legal contexts that criminalize drug use and discourage people from accessing services. Criminalization of drug use is a major barrier. The UN system has made a common commitment to supporting UN Member States to develop and implement responses to the world drug problem that are balanced, comprehensive, integrated, evidence-informed, human rights-based, development-oriented and sustainable (98). The global community of people who use drugs has called for harm reduction services to be included in the benefits package of universal health coverage systems, arguing that the principles of universal health coverage demand that the needs of the poorest and most vulnerable people—including people who inject drugs—be addressed first (99).

Integration of HIV and hepatitis C treatment (including the prevention of further transmission) can produce dramatic results for people who inject drugs. In a recent cluster randomized trial in India, people who inject drugs received hepatitis C testing and information at integrated care centres that provided HIV testing and treatment and harm reduction services. Those who did were four times more likely to test for hepatitis C and seven times more likely to know their hepatitis C status and initiate treatment than peers using standard care centres (100).

People in prisons and other closed settings

International guidelines recommend a comprehensive package of health interventions for prisons, including for HIV and tuberculosis (101, 102). The risk of sexual violence among prisoners—and their insufficient access to condoms, lubricants, PrEP and harm reduction services—heighten their chances of acquiring HIV, hepatitis C and STIs (103). Crowded, poorly ventilated and unsanitary conditions increase the risk of tuberculosis and other communicable respiratory diseases, including COVID-19 (103–105). HIV testing and antiretroviral therapy coverage in prisons is improving, but gaps remain in several countries, including countries with a high prevalence of HIV within the general population. Challenges around confidentiality, discrimination and treatment interruptions upon release also remain (106).

The COVID-19 pandemic has highlighted the obligation of all states under international human rights law to protect the health of people in prisons

6 Intersex people are not included here because they are not criminalized for being intersex. However, intersex people can have various sexual orientations and gender identities that may result in their criminalization. The human rights and health challenges that intersex people often experience are associated with the medicalization and pathologizing of their intersex status. This may lead to medical procedures, including surgeries, that are often performed without informed consent, and that could lead to long-lasting negative consequences for their health and well-being.

and detention facilities (107). The United Nations Standard Minimum Rules for the Treatment of Prisoners (the Nelson Mandela Rules) make clear that health care for people in prison should be of the same standard as that available in the rest of the community (101). Several countries are considering or applying practical reforms, including using detention as a last resort, avoiding pretrial detention, and allowing early release or home detention of persons convicted of nonviolent crimes (108). There are growing calls—including from the UN Inter-Agency Standing Committee to end the incarceration of people for minor offences or for offences not consistent with international law (109, 110).

Integrating tuberculosis and HIV services

Scale-up of antiretroviral therapy and improvements in the integrated delivery of HIV and tuberculosis services has reduced tuberculosis-related deaths among people living with HIV by 58% globally. Preventive treatment for tuberculosis among people living with HIV in 65 high-burden countries has improved dramatically in recent years, reaching 1.8 million in 2018.

Despite this progress, large gaps in tuberculosis detection and preventive treatment exist in several high-burden countries. In 66 countries with available data, coverage of tuberculosis preventive treatment among people living with HIV who were newly enrolled in care was just 49% in 2018. Among the 11 countries with a high TB/HIV burden that reported these data, coverage ranged from 10% in Indonesia to 97% in the Russian Federation. About 0.8 million of the 10 million new tuberculosis cases globally in 2018 were among

> While the successes of the HIV response are vital contributions to the COVID-19 response, our collective failure to achieve the 2020 targets has exposed systemic weaknesses and entrenched inequalities, raising questions about what might have been. What if the UNAIDS Fast-Track Strategy had been fully implemented? What if global pandemic response capacities had been stronger?

people living with HIV (111). Tuberculosis remains the most common cause of premature death among people living with HIV, claiming the lives of 251 000 [223 000–281 000] people living with HIV in 2018 (111).

Noncommunicable diseases and mental health

Noncommunicable diseases are common comorbidities among people living with HIV, especially those of advanced age. A recent systematic review and meta-analysis of studies calculated pooled estimates for the prevalence of noncommunicable diseases among people living with HIV in low- and middle-income countries: hypertension prevalence was 21.2%, hypercholesterolemia prevalence was 22.2%, obesity prevalence was 7.8%, depression prevalence was 24.4%, and diabetes prevalence was 1.3–18% (112).

Integration of noncommunicable disease services for people living with HIV is critically important to addressing their needs. When the SEARCH (Sustainable East Africa Research in Community Health) study applied a community health approach and integrated HIV into multidisease service delivery, it led to a range of improvements: HIV-associated tuberculosis incidence was reduced and hypertension control was improved alongside dramatic increases in HIV service coverage and reductions in HIV incidence and AIDS-related mortality (113).

Mental health conditions are a leading cause of morbidity worldwide, and rates of mental health conditions are higher among people living with HIV than they are among the general population (114). Mental health conditions also affect HIV treatment and care outcomes, with one large meta-analysis estimating that the likelihood of strong adherence to antiretroviral therapy was 42% lower in people experiencing depression (115). Integrating screening and care for mental health conditions in HIV service settings can both strengthen HIV prevention and care outcomes and improve access to mental health care and support.



Seizing the moment

As the world grapples with a new deadly global pandemic, the leadership, resources and infrastructure of the response to the HIV pandemic have been mobilized. Veterans of national HIV responses have emerged as COVID-19 response coordinators in dozens of countries. International HIV partnerships are helping to convene the world's best epidemiologists, scientists and medical professionals to collect data, develop treatments and vaccines, and provide financing and supplies to the countries and communities that need them most.

The expertise, analytical capacity, and surveillance and monitoring systems developed through HIV funding are also bolstering COVID-19 responses. For instance, laboratory systems that have been vastly expanded and improved as a result of HIV and tuberculosis investments are being mobilized for COVID-19 testing (116, 117).

Activists and community organizations that are central features of the HIV response are leading efforts to ensure that COVID-19 responses are rights-based and gender-sensitive, and that they do not prejudice marginalized communities, such as LGBTI people. Communities are also stepping forward to lead local COVID-19 responses, challenging misinformation and stigmatization, delivering essential supplies to the vulnerable and organizing local support systems (118). Efforts to maintain health services during COVID-19 lockdowns have underscored the value of community-led services that are grounded in lived realities and responsive to the needs, priorities and rights of most-affected populations.

While the successes of the HIV response are vital contributions to the COVID-19 response, our collective failure to achieve the 2020 targets has exposed systemic weaknesses and entrenched inequalities, raising questions about what might have been. What if the UNAIDS Fast-Track Strategy had been fully implemented? What if global pandemic response capacities had been stronger?

We cannot re-write the past. But as more and more people refuse to accept the inequalities of that past, the international community can seize this moment, imagine a better future and re-energize efforts to achieve global health, sustainable development and the end of the AIDS epidemic.

References

- Swindells S, Andrade-Villanueva J-F, Richmond GJ, Rizzardini G, Baumgarten A, Mar Masiá MD et al. Longacting cabotegravir + rilpivirine as maintenance therapy: ATLAS week 48 results. Conference on Retroviruses and Opportunistic Infections (CROI), Seattle, 4–7 March 2019. Abstract 139.
- Orkin C, Arastéh K, Górgolas Hernández-Mora M, Pokrovksy V, Overton ET, Girard P-M et al. Long-acting cabotegravir + rilpivirine for HIV maintenance: FLAIR week 48 results. Conference on Retroviruses and Opportunistic Infections (CROI), Seattle, 4–7 March 2019. Abstract 140.
- 3. Swindells S, Andrade-Villanueva JF, Richmond GJ, Rizzardini G, Baumgarten A, Mar Masiá et al. Long-acting cabotegravir and rilpivirine for maintenance of HIV-1 suppression. N Engl J Med. 2020;382(12):1112-23.
- 4. Orkin C, Arasteh K, Górgolas Hernández-Mora M, Pokrovksy V, Overton ET, Girard P-M et al. Long-acting cabotegravir and rilpivirine after oral induction for HIV-1 infection. N Engl J Med. 2020;382(12):1124-35.
- Ryan B. Women with HIV interested in long-acting injectable treatment. In: POZ [Internet]. 1 May 2020. CDM Publishing, LLC; c2020 (https://www.poz.com/article/women-hiv-interested-longacting-injectable-treatment, accessed 14 June 2020).
- Croome N, Ahluwalia M, Hughes LD, Abas M. Patient-reported barriers and facilitators to antiretroviral adherence in sub-Saharan Africa. AIDS. 2017;31(7):995-1007.
- Ammon N, Mason S, Corkery JM. Factors impacting antiretroviral therapy adherence among human immunodeficiency virus-positive adolescents in sub-Saharan Africa: a systematic review. Public Health. 2018;157:20-31.
- 8. Geter A, Sutton MY, Hubbard McCree D. Social and structural determinants of HIV treatment and care among black women living with HIV infection: a systematic review: 2005–2016. AIDS Care. 2018;30(4):409-16.
- 9. Stover J, Bollinger L, Izazola JA, Loures L, DeLay P, Ghys PD et al. What is required to end the AIDS epidemic as a public health threat by 2030? The cost and impact of the Fast-Track approach. PLoS ONE. 2016;11(5):e0154893.
- 10. Havlir D, Lockman S, Ayles H, Larmarange J, Chamie G, Gaolathe T et al. What do the Universal Test and Treat trials tell us about the path to HIV epidemic control? J Int AIDS Soc. 2020;23(2):e25455.
- World Bank Group. Global economic prospects. June 2020. Washington (DC): The World Bank; 2020 (https://openknowledge.worldbank.org/bitstream/handle/10986/33748/9781464815539.pdf).
- 12. Coronavirus. In: who.int [Internet]. Geneva: WHO; 2020 (https://www.who.int/health-topics/coronavirus#tab=tab_1).
- 13. UN chief calls for domestic violence "ceasefire" amid "horrifying global surge." In: UN News [Internet]. 6 April 2020. New York: United Nations; c2020 (https://news.un.org/en/story/2020/04/1061052, accessed 11 June 2020).
- 14. Education: from disruption to recovery. In: UNESCO [Internet]. Paris: UNESCO; c2019 (https://en.unesco.org/covid19/educationresponse, accessed 20 April 2020).
- Giannini S. COVID-19 school closures around the world will hit girls hardest. In: UNESCO [Internet]. 31 March 2020. Paris: UNESCO; c2019 (https://en.unesco.org/news/covid-19-school-closures-around-world-will-hit-girls-hardest, accessed 20 April 2020).
- Girls' education and COVID-19: what past shocks can teach us about mitigating the impact of pandemics. Washington (DC): Malala Fund; 2020 (https://downloads.ctfassets.net/0oan5gk9rgbh/6TMYLYAcUpjhQpXLDgmdla/ dd1c2ad08886723cbad85283d479de09/GirlsEducationandCOVID19_MalalaFund_04022020.pdf, accessed 20 April 2020).
- Joint letter to the African Union: the impact of COVID-19 on girls' education and child marriage. In: Girls Not Brides [Internet]. 30 April 2020. London: Girls Not Brides; c2020 (https://www.girlsnotbrides.org/joint-letter-to-the-africanunion-the-impact-of-covid-19/, accessed 12 June 2020).
- Sex workers must not be left behind in the response to COVID-19. In: UNAIDS.org [Internet]. 8 April 2020. Geneva: UNAIDS; c2020 (https://www.unaids.org/en/resources/presscentre/pressreleaseandstatementarchive/2020/ april/20200408_sex-workers-covid-19, accessed 12 June 2020).
- 19. Mohan M. Coronavirus: They grabbed my breasts and said, "You're not a woman." In: BBC News [Internet]. 18 May 2020. London: BBC; c2020 (https://www.bbc.com/news/stories-52668174, accessed 18 May 2020).
- 20. Cabrera CG. Panama's Gender-Based Quarantine Ensnares Trans Woman. In: Human Rights Watch [Internet]. 2 April 2020. New York: Human Rights Watch; 2020 (https://www.hrw.org/news/2020/04/02/panamas-gender-based-quarantine-ensnares-trans-woman, accessed 12 June 2020).

- COVID-19 and the human rights of LGBTI people. 17 April 2020. Geneva: OHCHR; 2020 (https://www.ohchr.org/ Documents/Issues/LGBT/LGBT/people.pdf, accessed 17 April 2020).
- 22. Davies M-A, Boulle A. Risk of COVID-19 death among people with HIV: a population cohort analysis from the Western Cape Province, South Africa. COVID-19 Special Public Health Surveillance Bulletin. 2020; 18(2) (https://www.nicd. ac.za/wp-content/uploads/2020/06/COVID-19-Special-Public-Health-Surveillance-Bulletin-22-June-2020.pdf).
- 23. Pooled analysis of eight Demographic and Health Surveys, 2014–2017.
- 24. Jewell B, Mudimu E, Stover J, ten Brink D, Phillips AN, Smith JA et al. for the HIV Modelling Consortium. Potential effects of disruption to HIV programmes in sub-Saharan Africa caused by COVID-19: results from multiple models. Pre-print manuscript. https://doi.org/10.6084/m9.figshare.12279914.v1.
- Personal communication with Britta L Jewell (Department of Infectious Disease Epidemiology, Imperial College London), Edinah Mudimu (Department of Decision Sciences, University of South Africa), John Stover (Avenir Health), Debra ten Brink (Burnet Institute), Andrew N Phillips (Institute for Global Health, University College London), 25 June 2020.
- 26. Internal UNAIDS data, 2020.
- 27. Information provided by USAID/PEPFAR Strengthening Integrated Delivery of HIV/AIDS Services (SIDHAS) project, led by FHI 360; May 2020.
- Badiane K. HIV drug distribution: increasing patient-centred care and minimizing PLHIV exposure to COVID-19. Presentation to Differentiated service delivery and COVID-19: updates on policy and practice adaptations from Sierra Leone and Zambia. HIV Learning Network: The CQUIN Project for Differentiated Service Delivery webinar; 7 April 2020.
- 29. Republic of South Africa, Department of Health. Providing patients with dispensing for 12 months on CCMDD, letter to CCMDD Task Team Members, 26 May 2020.
- Sun N, Zilli L. COVID-19 symposium: the use of criminal sanctions in COVID-19 responses—exposure and transmission, part 1. In: Opinio Juris [Internet]. 4 March 2020. Opinio Juris; c2020 (opiniojuris.org/2020/04/03/covid-19symposium-the-use-of-criminal-sanctions-in-covid-19-responses-exposure-and-transmission-part-i/).
- Rall S-A. KZN businessman arrested for attempted murder after testing positive, absconding coronavirus quarantine. In: IOL [Internet]. 25 March 2020. Independent Online; c2020 (https://www.iol.co.za/mercury/news/kzn-businessmanarrested-for-attempted-murder-after-testing-positive-absconding-coronavirus-quarantine-45527106, accessed 12 June 2020).
- 32. Galletly CL, Pinkerton SD. Conflicting messages: how criminal HIV disclosure laws undermine public health efforts to control the spread of HIV. AIDS Behav. 2006;10:451-61.
- 33. O'Byrne P, Willmore J, Bryan A, Friedman DS, Hendriks A, Horvath C et al. Nondisclosure prosecutions and population health outcomes: HIV testing, HIV diagnoses, and the attitudes of men who have sex with men following nondisclosure prosecution media releases in Ottawa, Canada. BMC Public Health. 2013;13:94.
- O'Byrne P, Bryan A, Woodyatt C. Nondisclosure prosecutions and HIV prevention: results from an Ottawa-based gay men's sex survey. J Assoc Nurses AIDS Care. 2013;24(1):81-7.
- 35. Making every woman and girl count. Flagship programme initiative. New York: UN Women, 2016 (https://www. unwomen.org/-/media/headquarters/attachments/sections/how%20we%20work/flagship%20programmes/fpistatistics-concept-note.pdf?la=en&vs=7).
- 36. WHO, Department of Reproductive Health and Research, London School of Hygiene and Tropical Medicine, South African Medical Research Council. Global and regional estimates of violence against women: prevalence and health effects of intimate partner violence and non-partner sexual violence. Geneva: WHO; 2013.
- 37. Population-based surveys, 2014–2018.
- RESPECT women: preventing violence against women. Geneva: WHO; 2019 (https://www.unwomen.org/-/media/ headquarters/attachments/sections/library/publications/2019/respect-women-preventing-violence-against-womenen.pdf?la=en&vs=5901, accessed 7 April 2020).
- 39. Sexual and reproductive health and rights: an essential element of universal health coverage. Background document for the Nairobi Summit on ICPD25 accelerating the promise. New York: UNDP; 2019.
- Darroch JE, Woog V, Bankole A, Ashford LS. Adding it up: costs and benefits of meeting the contraceptive needs of adolescents. New York: Guttmacher Institute; 2016 (https://www.guttmacher.org/sites/default/files/report_pdf/addingit-up-adolescents-report.pdf, accessed 11 June 2020).

- 41. Neal S, Matthews Z, Frost M, Fogstad H, Camacho AV, Laski L. Childbearing in adolescents aged 12–15 years in low resource countries: a neglected issue. New estimates from demographic and household surveys in 42 countries. Acta Obstet Gynecol Scand. 2012;91:1114-18.
- 42. Every woman every child. The global strategy for women's, children's and adolescents' health (2016–2030). Geneva: Every Woman Every Child; 2015.
- 43. Population-based surveys, 2014–2019.
- Women and HIV: understanding and addressing stigma—evidence from the Population Council. Washington (DC): Population Council; 2019 (https://knowledgecommons.popcouncil.org/cgi/viewcontent. cgi?article=1299&context=departments_sbsr-hiv, accessed 11 June 2020).
- 45. People Living with Stigma Index Surveys, 2011–2016.
- 46. Kelly H, Weiss HA, Benavente Y, de Sanjose S, Mayaud P; ART and HPV Review Group. Association of antiretroviral therapy with high-risk human papillomavirus, cervical intraepithelial neoplasia, and invasive cervical cancer in women living with HIV: a systematic review and meta-analysis. Lancet HIV. 2018;5(1):e45-e58.
- 47. Brisson M, Kim JJ, Canfell K, Drolet M, Gingras G, Burger EA et al. Impact of HPV vaccination and cervical screening on cervical cancer elimination: a comparative modelling analysis in 78 low-income and lower-middle-income countries. The Lancet. 2020;395(10224):P575-90.
- 48. Jit M, Brisson M, Portnoy A, Hutubessy R. Cost-effectiveness of female human papillomavirus vaccination in 179 countries: a PRIME modelling study. Lancet Glob Health. 2014;2:406-14.
- 49. Vandormael A, Cuadros D, Kim H-Y, Bärnighausen T, Tanser F. The state of the HIV epidemic in rural KwaZulu-Natal, South Africa: a novel application of disease metrics to assess trajectories and highlight areas for intervention. Int J Epidemiol. 2020;1-10.
- Vandormael A, Akullian A, Siedner M, deOliveira T, Bärnighausen T, Tanser F. Declines in HIV incidence among men and women in a South African population-based cohort. Nat Commun. 2019;10:5482.
- 51. Nakigozi, G, Chang LW, Reynolds SJ, Nalugoda F, Kigozi G, Quinn TC et al. Rapidly declining HIV incidence among men and women in Rakai, Uganda. Conference on Retroviruses and Opportunistic Infections (CROI), 8–11 March 2020. Abstract 150.
- 52. Rosenberg NE, Bhushan NL, Vansia D, Phanga T, Maseko B, Nthani T et al. Comparing youth-friendly health services to the standard of care through "Girl Power-Malawi": a quasi-experimental cohort study. J Acquir Immune Defic Syndr. 2018;79(4):458-66.
- 53. Ngo AD, Ha TH, Rule J, Dang CV. Peer-based education and the integration of HIV and sexual and reproductive health services for young people in Vietnam: evidence from a project evaluation. PLoS One. 2013;8(11):e80951.
- 54. Narasimhan M, Yeh PT, Haberlen S, Warren CE, Kennedy CE. Integration of HIV testing services into family planning services: a systematic review. Reprod Health. 2019;16(Suppl 1):61.
- 55. Mansoor LE, Yende–Zuma N, Baxter C, Mngadi KT, Dawood H, Gengiah TN et al. Integrated provision of topical pre– exposure prophylaxis in routine family planning services in South Africa: a non–inferiority randomized controlled trial. J Int AIDS Soc. 2019:22(9):e25381.
- 56. Ensure universal access to sexual and reproductive health and reproductive rights: measuring SDG target 5.6. New York: UNFPA; 2020 (https://www.unfpa.org/sites/default/files/pub-pdf/UNFPA-SDG561562Combined-v4.15.pdf, accessed 11 June 2020). Based on population-based survey data from 2007–2018.
- 57. Cost and cost-effectiveness analysis of school-based sexuality education programmes in six countries: full report. Paris: UNESCO; 2011.
- 58. Montgomery P, Knerr W. Review of the evidence on sexuality education. Report to inform the update of the UNESCO International Technical Guidance on Sexuality Education. Paris: UNESCO; 2016.
- 59. Behman JA. The effect of increased primary schooling on adult women's HIV status in Malawi and Uganda: universal primary education as a natural experiment. Soc Sci Med. 2015 Feb;127:108-15.
- 60. Pettifor AE, Levandowski BA, MacPhail C, Padian NS, Cohen MS, Rees HV. Keep them in school: the importance of education as a protective factor against HIV infection among young South African women. Int J Epidemiol. 2008;37:1266-73.
- 61. Santelli JS, Mathur S, Song X, Huang TJ, Wei Y, Lutalo T et al. Rising school enrollment and declining HIV and pregnancy risk among adolescents in Rakai District, Uganda, 1994–2013. Glob Soc Welf. 2015;2:87-103.
- 62. Starrs AM, Ezeh AC, Barker G, Basu A, Bertrand JT, Blum R et al. Accelerate progress–sexual and reproductive health and rights for all: report of the Guttmacher–Lancet Commission. The Lancet. 2018;391(10140):2642-92.

- 63. A rigorous review of programme impact and the role of design and implementation features. London: Overseas Development Institute (ODI); 2016.
- 64. Gorgens M, Mabuza K, de Walque D. Sitakhela Likusasa impact evaluation: results of a cluster randomized control trial (cRCT) of financial incentives for HIV prevention among adolescent girls and young women (AGYW) in Eswatini. IAS 2019, Mexico City, 21–24 July 2019. Abstract TUAC0205LB.
- 65. Reducing HIV risk among young women and their partners: evidence from DREAMS: highlights from the DREAMS implementation science research portfolio. DREAMS project brief. Washington (DC): Population Council; 2020.
- 66. Our impact 2017: mothers2mothers annual evaluation. Cape Town: mothers2mothers; 2018 (https://www.m2m.org/ wp-content/uploads/2018/07/18_0719_AnnualEvaluation_Onepager_FINALNoMarks.pdf).
- Igumbor JO, Ouma J, Otwombe K, Musenge E, Anyanwu FC, Basera T et al. Effect of a Mentor Mother Programme on retention of mother–baby pairs in HIV care: a secondary analysis of programme data in Uganda. PLoS One. 2019;14(10):e0223332.
- Strategies for identifying and linking HIV-infected infants, children, and adolescents to HIV care and treatment. Washington (DC): PEPFAR; 2016 (https://www.pepfar.gov/documents/organization/244347.pdf, accessed 14 June 2020).
- 69. Improving HIV service delivery for infants, children and adolescents: a framework for country programming. New York: UNICEF; 2020.
- Ahmed S, Sabelli RA, Simon K, Rosenberg NE, Kavuta E, Harawa M et al. Index case finding facilitates identification and linkage to care of children and young persons living with HIV/AIDS in Malawi. Trop Med Int Health. 2017;22:1021-9.
- Jubilee M, Park FJ, Chipango K, Pule K, Machinda A, Taruberekera N. HIV index testing to improve HIV positivity rate and linkage to care and treatment of sexual partners, adolescents and children of PLHIV in Lesotho. PLoS One. 2019 Mar 27;14(3):e0212762.
- Wagner AD, Mugo C, Njuguna IN, Maleche-Obimbo E, Sherr K, Inwani IW et al. Implementation and operational research: active referral of children of HIV-positive adults reveals high prevalence of undiagnosed HIV. J Acquir Immune Defic Syndr. 2016;73(5):e83-e89.
- Penda CI, Moukoko CEE, Koum DK, Fokam J, Meyong CAZ, Talla S et al. Feasibility and utility of active case finding of HIV-infected children and adolescents by provider-initiated testing and counselling: evidence from the Laquintinie hospital in Douala, Cameroon. BMC Pediatr. 2018;18(1):259.
- 74. Agbeko F, Fiawoo M, Djadou KE, Takassi E. Provider-initiated testing and counseling in pediatric units in Togo, 2013–2014: results of two years implementation. J AIDS Clin Res. 2017;8(5):1000697.
- 75. Simon KR, Flick RJ, Kim MH, Sabelli RA, Tembo T, Phelps BR et al. Family testing: an index case finding strategy to close the gaps in pediatric HIV diagnosis. J Acquir Immune Defic Syndr. 2018;78(Suppl 2):S88-S97.
- 76. Joseph Davey D, Wall KM, Serrao C, Prins M, Feinberg M, Mtonjana N et al. HIV positivity and referral to treatment following testing of partners and children of PLHIV index patients in public sector facilities in South Africa. J Acquir Immune Defic Syndr. 2019;81(4):365-70.
- 77. Luyrika E, Towle M, Achan J, Muhangi J, Senyimba C, Lule F et al. Scaling up paediatric HIV care with an integrated, family-centred approach: an observational case study from Uganda. PLoS One. 2013;8(8):e69548.
- 78. Bollinger A, Chamla D, Kitetele F, Salamu F, Putta N, Tsague L et al. The impact of the family-centred approach on paediatric HIV in DRC. 22nd International AIDS Conference, Amsterdam, 23–27 July 2018. Abstract 12507.
- Essajee S, Putta N, Brusamento S, Penazzato M, Kean S, Mark D. Family-based index case testing to identify children with HIV. New York: Child Survival Working Group; 2018 (http://www.who.int/hiv/pub/paediatric/family-based-casetesting-paedHIV.pdf, accessed 14 June 2020).
- World migration report 2020. Geneva: IOM; 2020 (https://publications.iom.int/system/files/pdf/wmr_2020.pdf, accessed 14 June 2020).
- Abubakar I, Devakumar D, Madise M, Sammonds P, Groce N, Zimmerman C et al. The UCL-Lancet Commission on Migration and Health. The Lancet. 2016;388(10050):1141-2.
- 82. Global trends: forced displacement in 2018. Geneva: UNHCR; 2019 (https://www.unhcr.org/5d08d7ee7.pdf, accessed 14 June 2020).
- 83. Eiset AH, Wejse C. Review of infectious diseases in refugees and asylum seekers—current status and going forward. Public Health Rev. 2017;38:22.
- 84. Ross J, Cunningham CA, Hanna DB. HIV outcomes among migrants from low- and middle-income countries living in high-income countries: a review of recent evidence. Curr Opin Infect Dis. 2018;31(1):25-32.

- 85. Health promotion for improved refugee and migrant health (technical guidance on refugee and migrant health). Copenhagen: WHO Regional Office for Europe; 2018.
- Finnerty F, Azad Y, Orkin C. Hostile health-care environment could increase migrants' risk of HIV and prevent access to vital services. Lancet HIV. 2019:6(2):e76.
- 87. Personal communication with Cesar Nunez, UNAIDS Regional Director, Latin America and the Caribbean, 30 June 2020.
- Shih E, Thibos C. The fight to decriminalize sex work. In: Open Democracy [Internet]. 5 May 2020. Open Democracy; 2020 (https://www.opendemocracy.net/en/beyond-trafficking-and-slavery/fight-decriminalise-sex-work/, accessed 12 June 2020).
- 89. Submission to the Committee Reforming the Regulation of the Sex Industry in the Northern Territory consultation by the Scarlet Alliance, 2019.
- Shannon K, Strathdee SA, Goldenberg SM, Duff P, Mwangi P, Rusakova M et al. Global epidemiology of HIV among female sex workers: influence of structural determinants. The Lancet. 2015;385(9962):55-71.
- 91. Mapping of good practices for the management of transgender inmates. Literature review. UNDP; 2020.
- 92. Poteat T, Scheim A, Xavier J, Reisner S, Baral S. Global epidemiology of HIV infection and related syndemics affecting transgender people. J Acquir Immune Defic Syndr. 2016;72(Suppl 3):S210-S219.
- 93. Heng A, Heal C, Banks J, Preston R. Transgender people's experiences and perspectives about general healthcare: a systematic review. Int J Transgenderism. 2018;19:359-78.
- 94. Neumann MS, Finlayson TJ, Pitts NL, Keatley J. Comprehensive HIV prevention for transgender persons. Am J Public Health. 2017;107(2):207-12.
- 95. Thomas R, Pega F, Khosla R, Verster A, Hana T, Say L. Ensuring an inclusive global health agenda for transgender people. Bull World Health Org. 2017;95:154-6.
- 96. Blondeel K, Say L, Chou D, Toskin I, Khosla R, Scolaro E et al. Evidence and knowledge gaps on the disease burden in sexual and gender minorities: a review of systematic reviews. Int J Equity Health. 2016;15:16.
- 97. Saxton PW, McAllister SM, Noller GFE, Newcombe DA, Leafe KA. Injecting drug use among gay and bisexual men in New Zealand: findings from national human immunodeficiency virus epidemiological and behavioural surveillance. Drug and Alcohol Rev. Feb 2020. https://doi.org/10.1111/dar.13046
- Chief Executives Board for Coordination. Summary of deliberations. Second regular session of 2018 Manhasset, New York, 7 and 8 November 2018 (CEB/2018/2; https://www.unsceb.org/CEBPublicFiles/CEB-2018-2-SoD.pdf).
- 99. Matthews M. What does universal health coverage mean for people who use drugs: a technical brief. London: INPUD; 2019 (https://www.inpud.net/sites/default/files/Universal%20Health%20Coverage.pdf, accessed 14 June 2020).
- Solomon SS, Quinn TC, Solomon S, McFall AM, Srikrishnan AK, Verma V et al. Integrating HCV testing with HIV programs improves hepatitis C outcomes in people who inject drugs: a cluster-randomized trial. J Hepatol. 2020;72(1):67-74.
- 101. United Nations standard minimum rules for the treatment of prisoners (the Mandela rules). New York: United Nations; 2015 (http://www.penalreform.org/wp-content/uploads/2015/05/MANDELA-RULES.pdf, accessed 14 June 2020).
- 102. UNODC, ILO, UNDP, WHO, UNAIDS. HIV prevention, treatment and care in prisons and other closed settings: a comprehensive package of interventions. Vienna: UNODC; 2013 (https://www.unodc.org/documents/hiv-aids/HIV_ comprehensive_package_prison_2013_eBook.pdf, accessed 14 June 2020).
- 103. Kamarulzaman A, Verster A, Altice FL. Prisons: ignore them at our peril. Curr Opin HIV AIDS. 2019;14(5):415-22.
- 104. Telisinghe L, Charalambous S, Topp SM, Herce ME, Hoffmann CJ, Barron P et al. HIV and tuberculosis in prisons in sub-Saharan Africa. The Lancet. 2016;388(10050):1215-27.
- 105. Preparedness, prevention and control of COVID-19 in prisons and other places of detention. Vienna: UNODC; 2020.
- 106. Rich JD, Beckwith CG, Macmadu A, Marshall BDL, Brinkley-Rubinstein L, Amon JJ et al. Clinical care of incarcerated people with HIV, viral hepatitis, or tuberculosis. The Lancet. 2016;388:1103-14.
- 107. Rule 24 (1), United Nations Standard Minimum Rules for the Treatment of Prisoners (the Nelson Mandela Rules). General Assembly resolution 70/175.
- COVID-19 preparedness and responses in prisons: position paper. Vienna: UNODC; 31 March 2020 (https://www. unodc.org/documents/justice-and-prison-reform/UNODC_Position_paper_COVID-19_in_prisons.pdf, accessed 14 June 2020).

- 109. Rights in the time of COVID-19: lessons from HIV for an effective, community-led response. Geneva: UNADS; 2020 (https://www.unaids.org/sites/default/files/media_asset/human-rights-and-covid-19_en.pdf, accessed 15 June 2020).
- Inter-Agency Standing Committee. COVID-19: focus on persons deprived of liberty—interim guidance. Geneva: OCHR, WHO; 2020 (https://interagencystandingcommittee.org/system/files/2020-03/IASC%20Interim%20 Guidance%20on%20COVID-19%20-%20Focus%20on%20Persons%20Deprived%20of%20Their%20Liberty.pdf, accessed 14 June 2020).
- 111. Global tuberculosis report, 2019. Geneva: WHO; 2019.
- 112. Patel P, Rose CE, Collins PY, Nuche-Berenguer B, Sahasrabuddhe VV, Peprah E et al. Noncommunicable diseases among HIV-infected persons in low-income and middle-income countries: a systematic review and meta-analysis. AIDS. 2018 Jul 1;32(Suppl1):S5-S20.
- 113. Chamie G, Kamya MR, Petersen ML, Havlir DV. Reaching 90–90–90 in rural communities in East Africa: lessons from the Sustainable East Africa Research in Community Health Trial. Curr Opin HIV AIDS. 2019;14(6):449-54.
- 114. Remien RH, Stirratt MJ, Nguyen N, Robbins RN, Pala AN, Mellins CA. Mental health and HIV/AIDS: the need for an integrated response. AIDS. 2019;33(9):1411-20.
- 115. Gonzalez JS, Batchelder AW, Psaros C, Safren SA. Depression and HIV/AIDS treatment nonadherence: a review and meta-analysis. J Acquir Immune Defic Syndr. 2011;58(2):181-7.
- 116. The United States President's Emergency Plan for AIDS Relief. 2019 Annual Report to Congress. Washington (DC): PEPFAR; 2019 (https://www.state.gov/wp-content/uploads/2019/09/PEPFAR2019ARC.pdf).
- 117. Coronavirus disease 2019 (COVID-19). Situation report 92. 21 April 2020. Geneva: WHO; 2020 (https://www.who.int/docs/default-source/coronaviruse/situation-reports/20200421-sitrep-92-covid-19.pdf?sfvrsn=38e6b06d_8).
- 118. Wickramanayake J. Meet 10 young people leading the COVID-19 response in their communities. In: Africa Renewal [Internet]. 3 April 2020. United Nations Africa Renewal; c2020.



ADVANCING TOWARDS THE THREE ZEROS

ADVANCING TOWARDS THE THREE ZEROS

DATA POINTS

1.7 MILLION

PEOPLE ACQUIRED HIV IN 2019, MORE THAN THREE TIMES THE 2020 TARGET

690 000 LIVES

WERE LOST TO AIDS-RELATED ILLNESSES IN 2019, DESPITE THE AVAILABILITY OF EFFECTIVE TREATMENTS

62% OF NEW ADULT HIV INFECTIONS GLOBALLY ARE AMONG **KEY POPULATIONS AND THEIR SEXUAL PARTNERS**

ADOLESCENT GIRLS AND YOUNG WOMEN ACCOUNT FOR

1 IN 4 INFECTIONS IN SUB-SAHARAN AFRICA

IN 25 COUNTRIES,

MORE THAN 50%

OF ADULTS HAVE DISCRIMINATORY ATTITUDES TOWARDS PEOPLE LIVING WITH HIV The vision of the global HIV response is to achieve three zeros: zero new HIV infections, zero AIDSrelated deaths and zero discrimination. Ten years ago, when this vision was first articulated, the three zeros were largely aspirational—a distant dream. Five years later, in 2015, the three zeros served as the basis for the HIV targets within the 2030 Agenda on Sustainable Development. Measurable targets were set for 2030, and the United Nations (UN) General Assembly later articulated interim 2020 milestones in the 2016 Political Declaration on Ending AIDS:

- To reduce new HIV infections to fewer than 500 000 by 2020.
- To reduce AIDS-related deaths to fewer than 500 000 by 2020.
- To eliminate HIV-related stigma and discrimination by 2020.

The first two targets are approximately 75% reductions compared to a 2010 baseline, using the epidemiological estimates from 2016.¹ The elimination target is based on the human rights principle that a single case of discrimination globally is one too many.

With the end of 2020 approaching, the latest data from countries show both progress and challenges. As the complex reality of HIV epidemics is increasingly understood, more HIV responses are sharpening their ability to identify gaps and develop strategies to reach people who are being left behind. However, too few countries have taken sufficient action to reach the interim milestones, leaving the world off track to achieve the three zeros by 2030.

1 UNAIDS epidemiological estimates are revised each year using the latest available data from countries. In 2016, as the Political Declaration on Ending AIDS was being negotiated by UN Member States, UNAIDS estimated that there had been 2 205 000 [1 970 000–2 466 000] new HIV infections and 1 499 000 [1 300 000–1 700 000] AIDS-related deaths in 2010. The updated 2020 estimates suggest that there were 2 145 000 [1 585 000–2 894 000] new HIV infections and 1 137 000 [828 000–1 607 000] AIDS-related deaths in 2010.

PROGRESS ON THE PREVENTION OF HIV TRANSMISSION REMAINS FAR TOO SLOW, WITH THE ESTIMATED TOTAL NUMBER OF NEW INFECTIONS IN 2019 MORE THAN THREE TIMES HIGHER THAN THE MILESTONE THAT WAS SET FOR 2020.

3

Zero new infections

The estimated 1.7 million people [1.2 million– 2.2 million] who acquired HIV worldwide in 2019 marked a 23% decline in new HIV infections since 2010 (Figure 1.1). This was the lowest annual number of new infections since 1989.

However, progress on the prevention of HIV transmission remains far too slow, with the estimated total number of new infections in 2019 more than three times higher than the milestone of 500 000 that was set for 2020. An increasing number of countries are making remarkable progress, but many more are failing to adopt proven methods for preventing HIV infection at the required scale.

Globally, the annual number of new infections has been falling more rapidly among women and girls (a 27% decrease since 2010) than among men and boys (an 18% decrease) (Figure 1.2). There were fewer new infections in 2019 worldwide among women and girls (48% of total infections) than among men and boys (52%). Children (aged 0 to 14 years) accounted for 9% of new infections in 2019, with 84% of child infections occurring in sub-Saharan Africa (see Chapter 2 for trends). The global decrease in new infections is driven by substantial reductions in new infections in eastern and southern Africa (a 38% reduction since 2010). Reductions were also achieved in the Caribbean (29%), western and central Africa (25%), western and central Europe and North America (15%), and Asia and the Pacific (12%). By contrast, the epidemic continued to grow in eastern Europe and central Asia, with new HIV infections rising by 72% between 2010 and 2019. There were also increases in the Middle East and North Africa (22%) and Latin America (21%).

A majority (62%) of new adult HIV infections globally in 2019 were among key populations and their sexual partners (Figure 1.3). These populations—which include sex workers, people who inject drugs, prisoners, transgender people, and gay men and other men who have sex with men—constitute small proportions of the general population, but they are at elevated risk of acquiring HIV infection, in part due to discrimination and social exclusion.



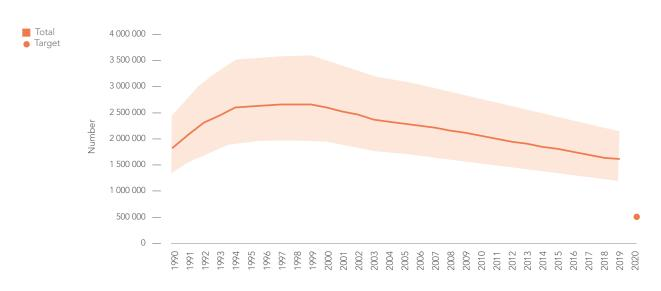
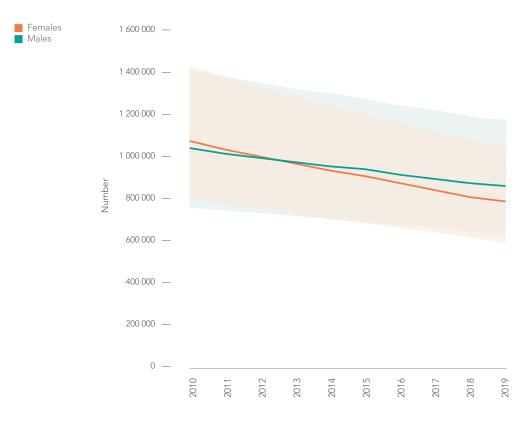


FIGURE 1.1 Number of new HIV infections, global, 1990–2019

Source: UNAIDS epidemiological estimates, 2020 (see https://aidsinfo.unaids.org/).





Source: UNAIDS epidemiological estimates, 2020 (see https://aidsinfo.unaids.org/).

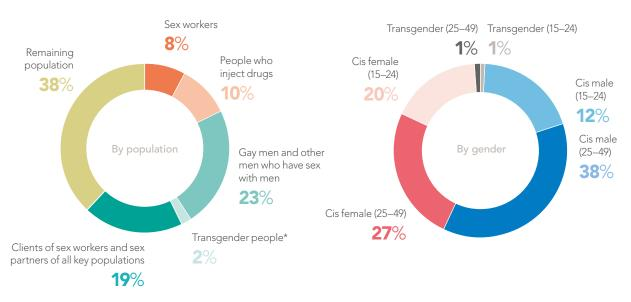


FIGURE 1.3 Distribution of new HIV infections by gender and population, global, 2019

* Data only included from Asia and the Pacific, the Caribbean, eastern Europe and central Asia, Latin America, and western and central Europe and North America. Source: UNAIDS epidemiological estimates, 2020 (see https://aidsinfo.unaids.org/); UNAIDS special analysis, 2020 (see methods annex). Note: Epidemiologic data from transgender populations are available primarily from the Asia and the Pacific, Caribbean and Latin America regions. Sparser data are available from the western and central Europe and North America region. Limited programme data are available from western and central Africa and eastern and southern Africa. Furthermore, data are primarily from transwomen, and among those transwomen, data are frequently from people who sell sex. Only a few data points were available from transmen. Nonetheless, the transgender population and their risks for acquiring HIV should not be fully ignored in UNAIDS analyses.

HIV risks vary by region

HIV risk among adults is higher among specific ages, genders and subpopulations by region, depending on the type of epidemic within the countries, cities and communities of the region. In sub-Saharan Africa, adolescent girls and young women (aged 15 to 24 years) in particular are at higher risk of HIV infection: they accounted for about one in four new infections, despite comprising only 10% of the population. In the region most affected by HIV, eastern and southern Africa, adolescent girls and young women accounted for 30% of new infections (Figure 1.4 on pages 10 and 11).

Outside of sub-Saharan Africa, men accounted for the majority of new adult HIV infections in 2019, ranging from 57% in the Caribbean to 79% in western and central Europe and North America.

Globally in 2019, almost one quarter (23%) of new adult HIV infections were among gay men and other men who have sex with men. This population

accounted for more than 40% of new infections in Asia and the Pacific and Latin America, and nearly two thirds (64%) of new infections in western and central Europe and North America. Young gay men and other men who have sex with men (aged 15 to 24 years) are at particular risk in high-income countries of western and central Europe and North America, accounting for 36% of infections in the region in 2019.

Approximately 10% of new adult HIV infections worldwide were among people who inject drugs. This population made up almost half (48%) of new infections in eastern Europe and central Asia, 43% in the Middle East and North Africa, 17% in Asia and the Pacific, and 15% in western and central Europe and North America. An estimated 8% of new adult infections globally were among sex workers of all genders, while transgender women accounted for a small share of new HIV infections worldwide but disproportionally large shares of new infections in Asia and the Pacific (7%), Latin America (6%) and the Caribbean (5%).



Zero AIDS-related deaths

Increased access to antiretroviral therapy has averted an estimated 12.1 million AIDS-related deaths since 2010. Despite this progress, hundreds of thousands of people are dying each year of a disease that has multiple effective and relatively inexpensive treatment regimens available. The estimated 690 000 [500 000–970 000] lives lost due to AIDS-related illnesses worldwide in 2019 was a 39% reduction since 2010, but a ways off the 2020 target of less than 500 000 deaths (Figure 1.5).

The generally higher coverage of antiretroviral therapy among women is reflected in the lower number of AIDS-related deaths among women and girls globally in 2019: 300 000 [220 000–420 000] compared with 390 000 [280 000–560 000] among men and boys (Figure 1.6). There were 46% fewer deaths due to AIDS-related illness among women and girls in 2019 than in 2010, compared with 32% fewer deaths among men and boys over the same period. Even though there are much more females than males among people living

with HIV in sub-Saharan Africa (15.9 million women vs 9.8 million men), the epidemic claimed a similar number of lives in the region in 2019: an estimated 220 000 men and boys and an estimated 220 000 women and girls.

The region with the most rapid scale-up in HIV treatment, eastern and southern Africa, is unsurprisingly also the region with the most rapid decline in AIDS-related mortality: 49% between 2010 and 2019. The impact of expanded access to treatment is also evident in the Caribbean, western and central Africa, and western and central Europe and North America: all three regions had 37% fewer AIDS-related deaths in 2019 than in 2010. There were 28% fewer deaths due AIDS-related illnesses in Asia and the Pacific over the same period, while declines were less dramatic in Latin America (8%) and in the Middle East and North Africa (2%). An opposite trend prevails in eastern Europe and central Asia, where deaths due to AIDS-related causes increased by 24% between 2010 and 2019.

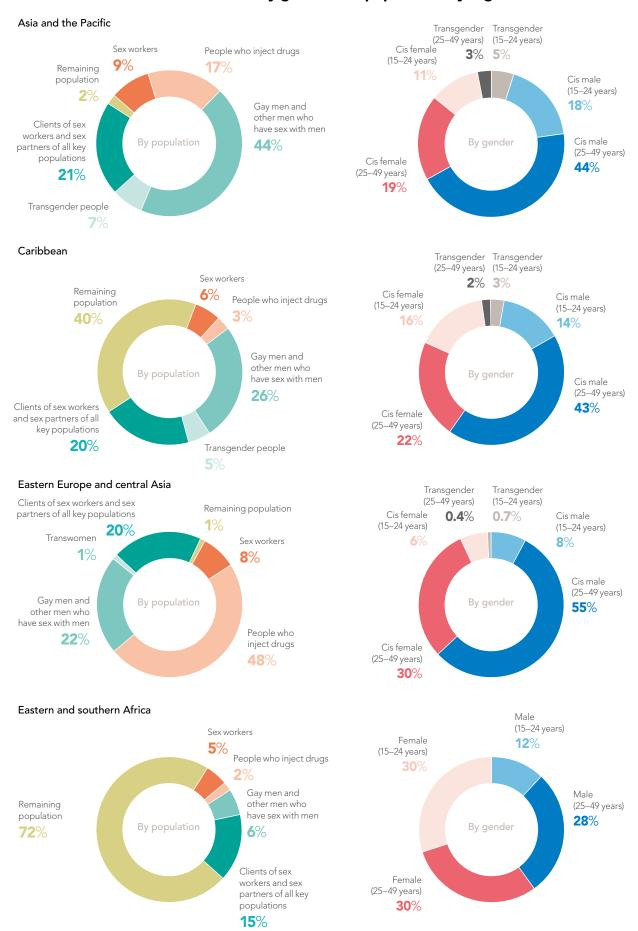
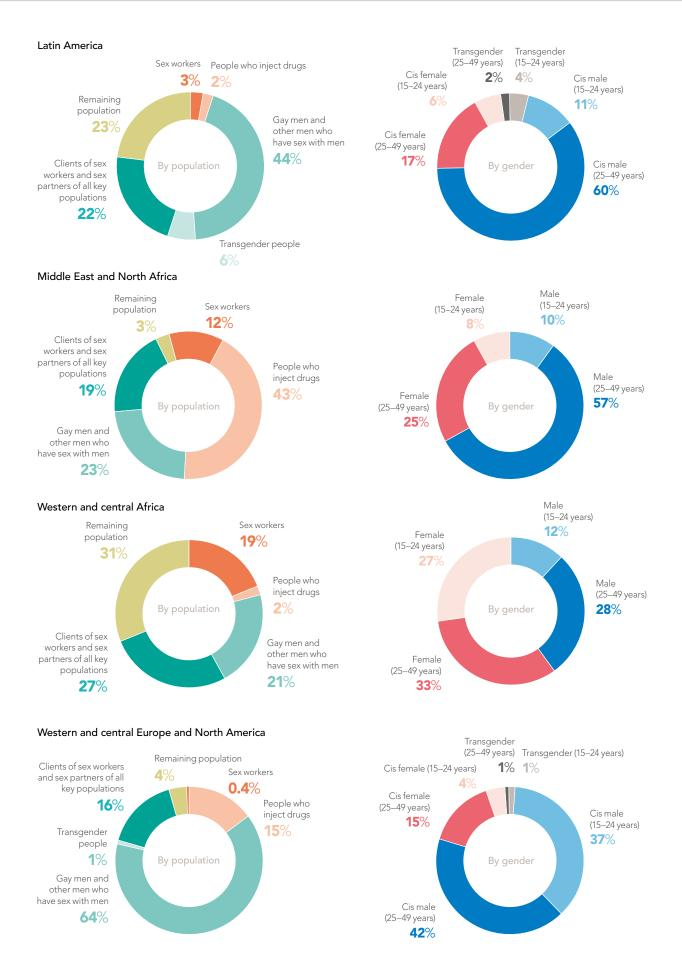
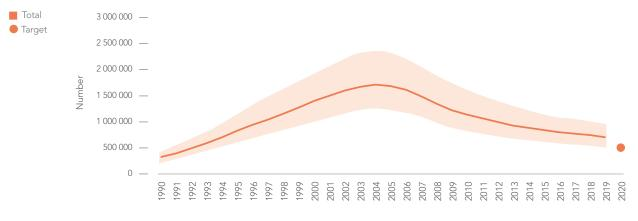


FIGURE 1.4 Distribution of new HIV infections by gender and population, by region, 2019



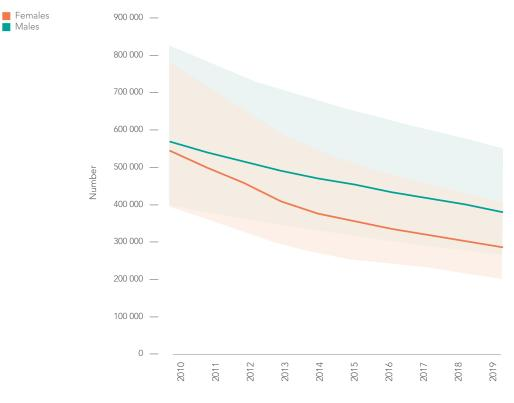
Note: Data regarding transgender people in some regions are not available for estimation of new HIV infections among that particular population. The unavailability of data does not imply that transgender people in the region are absent or unaffected by the HIV epidemic, however. It is more likely that they bear a disproportionate burden of HIV infection but are overlooked in surveillance activities for various social and technical reasons. Source: UNAIDS epidemiological estimates, 2020 (see https://aidsinfo.unaids.org/); UNAIDS special analysis, 2020 (see methods annex).

FIGURE 1.5 AIDS-related deaths, global, 1990–2019



Source: UNAIDS epidemiological estimates, 2020 (see https://aidsinfo.unaids.org/).





Source: UNAIDS epidemiological estimates, 2020 (see https://aidsinfo.unaids.org/).

Zero discrimination

Misinformed fears of HIV infection—and denigrating attitudes and behaviours towards people living with HIV and people at much higher risk of acquiring infection—have been features of the HIV epidemic for decades. HIV-related stigma and discrimination continues to do harm by aggravating the HIV and other health threats that people face, and by obstructing people from acquiring the information and making use of the services they need to protect their health.

Legal systems in many countries are failing to protect the people that HIV responses are trying to reach. Criminalization of same-sex sexual relationships, sex work and drug use give license to discrimination, harassment and violence, isolating key populations and hindering them from accessing vital services. Overly broad criminalization of HIV non-disclosure, exposure or transmission also deters people from seeking to know their HIV status or from accessing HIV services.

Levels of HIV-related stigma and discrimination are currently tracked through population-based surveys, which reveal discriminatory attitudes within the general population, and through surveys that ask people living with HIV and members of key populations whether they have experienced stigma and discrimination within the previous 12 months. Efforts are ongoing to strengthen the monitoring of stigma and discrimination as countries and communities aim to reach the goal of zero discrimination.

The most recent data from population-based surveys show that while discriminatory attitudes towards people living with HIV—measured by whether a person would buy fresh vegetables from a shopkeeper living with HIV—are declining consistently in some countries, they are rebounding in others. In eastern and southern Africa, for instance, discriminatory attitudes have been reduced in some countries to historically low levels. Elsewhere, however, disconcertingly large proportions of adults continue to hold discriminatory attitudes towards people living with HIV (Figure 1.7). In 25 of 36 countries with recent data on a composite indicator that includes two types of discriminatory attitudes, more than 50% of people aged 15 to 49 years reported having discriminatory attitudes towards people living with HIV (Figure 1.8).

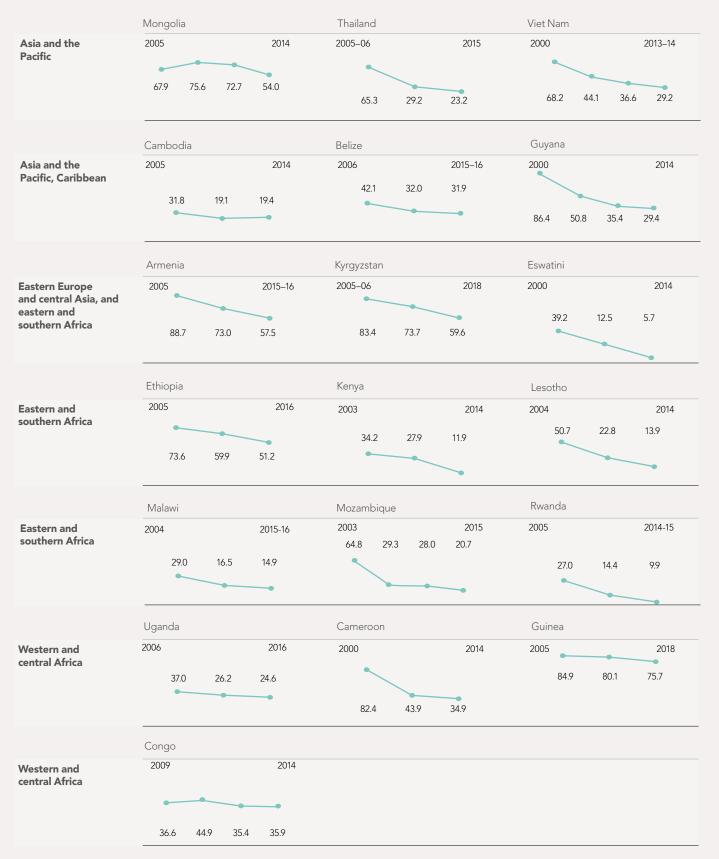
Surveys of people living with HIV confirm that stigma and discrimination at health-care facilities—in the shape of denial of care, dismissive attitudes, coerced procedures or breach of confidentiality—remain disturbingly common. This discourages people living with HIV from knowing their HIV status and seeking care. Such poor treatment from health-care providers also makes it more difficult for people living with HIV to adhere successfully to treatment, achieve the sustainable viral load required for their own health and reduce the risk of transmitting HIV to others (1–3).

Across 13 countries with available data, the percentage of people living with HIV who reported being denied health services at least once in the previous 12 months because of their HIV status ranged from 1.7% in Malawi to as high as 21% in Peru and Tajikistan. Coerced medical or health procedures remain common, as do breaches of confidentiality by health-care professionals (reported by at least 15% of people in eight of 13 countries with available data). Significant proportions of people living with HIV also reported that their ability to obtain antiretroviral therapy was conditional on them using certain forms of contraception (Figure 1.9).

FIGURE 1.7

Percentage of people aged 15 to 49 years who would not buy vegetables from a shopkeeper living with HIV, countries with available data, 2000–2019

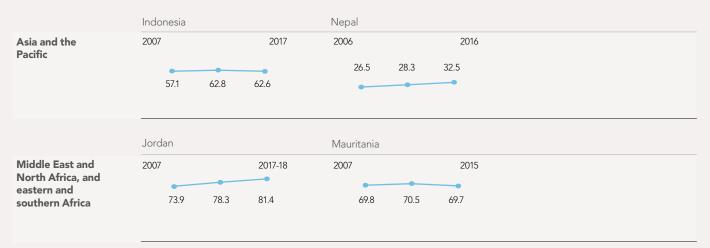
DISCRIMINATORY ATTITUDES CONSISTENTLY DECLINING





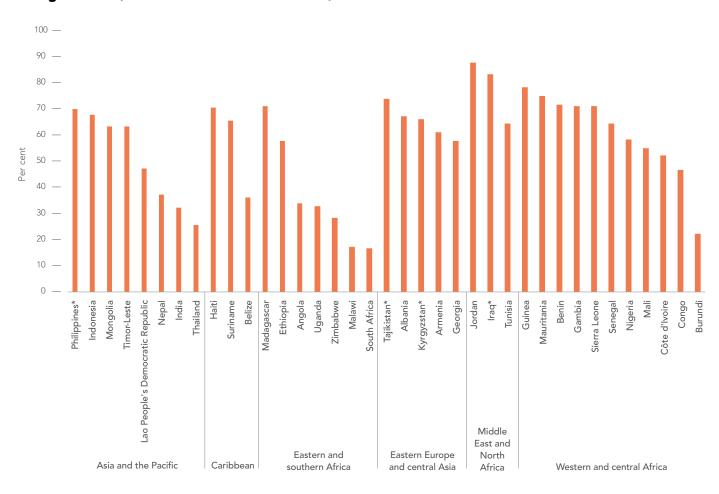
DISCRIMINATORY ATTITUDES DECLINING THEN INCREASING

DISCRIMINATORY ATTITUDES INCREASING OR REMAINING STABLE



Source: Population-based surveys, 2000–2019. Note: Data for one survey in Mongolia, two surveys in Thailand, two surveys in Belize, one survey in Guyana, two surveys in Kazakhstan, one survey in Mauritania, two surveys in Jordan, two surveys in Cameroon, two surveys in Guinea-Bissau and for all surveys for Kyrgyzstan and Viet Nam are for female respondents only.

FIGURE 1.8



Percentage of people aged 15 to 49 years who report discriminatory attitudes towards people living with HIV, countries with available data, 2014–2019

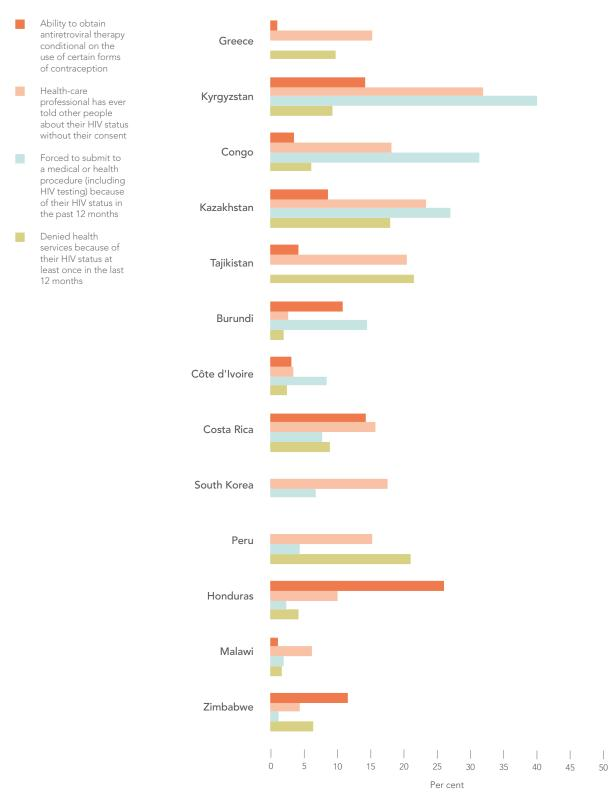
*Data are for women aged 15 to 49 only.

Source: Population-based surveys, 2014–2019.

Note: Discriminatory attitudes are measured through "No" responses to either of two questions: (1) Would you buy fresh vegetables from a shopkeeper or vendor if you knew this person had HIV?; and (2) Do you think that children living with HIV should be able to attend school with children who are HIV-negative?

FIGURE 1.9

Percentage of people living with HIV who experienced different forms of discrimination in health-care settings, countries with available data, 2013–2018



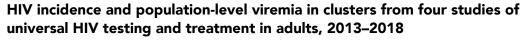
Source: People Living with HIV Stigma Index surveys, 2013–2018.

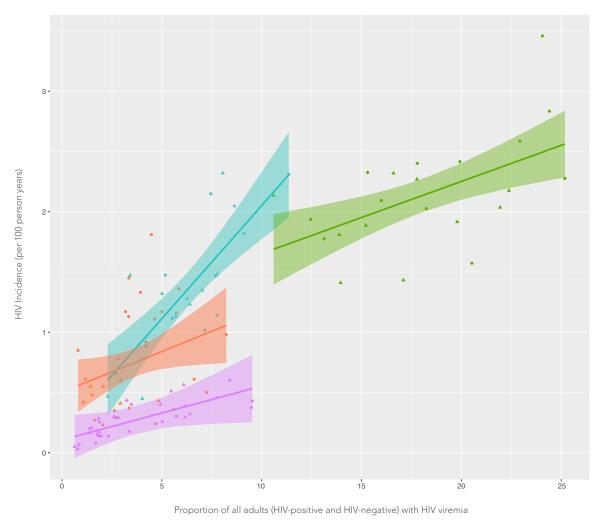
Maximizing the impact of **HIV responses**

There have been steady reductions in HIV infections in diverse settings where a combination approach to HIV prevention has been followed, including behavioural (e.g., consistent condom use), biomedical (e.g., HIV testing and treatment, voluntary medical male circumcision and preexposure prophylaxis) and structural components (e.g., enabling girls to stay in school).

Some epidemic models have suggested that universal HIV testing and treatment, combined with primary prevention, could reduce HIV transmission to such low levels that the epidemic could eventually be eliminated (4). Four large clusterrandomized trials—involving more than a quarter of a million people-in Botswana, Kenya, South Africa, Uganda and Zambia between 2012 and 2018 demonstrated that it is feasible to reach very high coverage of testing and antiretroviral therapy, as

FIGURE 1.10





Study

Ya Tsie (Botswana Combination Prevention Project) TasP (ANRS 12249 Treatment as prevention trial)

Arm

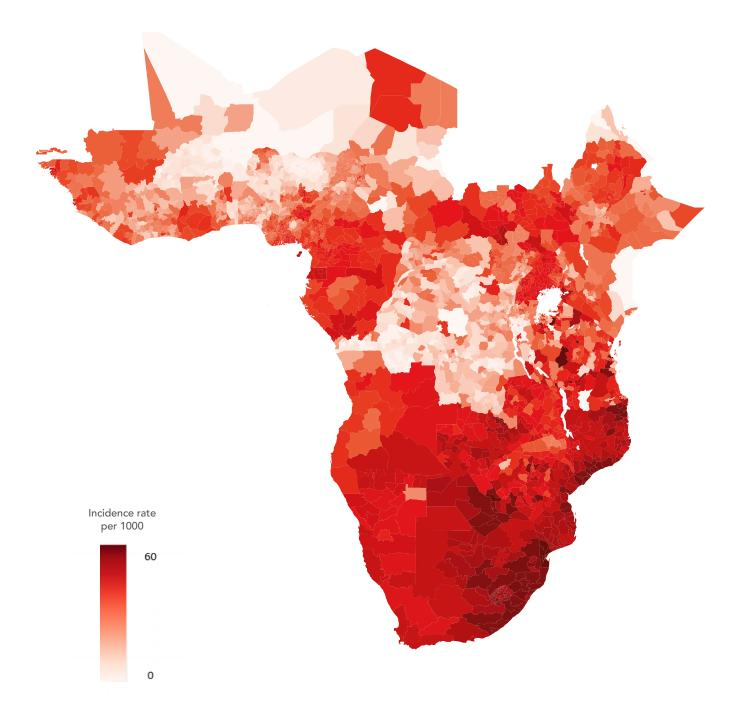
- Control
- ▲ Intervention

PopART (HPTN 071) SEARCH (The Sustainable East Africa Research in Community Health trial)

Source: Petersen ML, Larmarange J, Wirth K, Skalland T, Ayels H, Kamya MR et al. Population-level viremia predicts HIV incidence across university test & treat studies Conference on Retroviruses and Opportunistic Infections (CROI), Boston, 8–11 March 2020. Abstract 47. For a webcast of this presentation, please see: https://www.croicon-ference.org/abstract/population-level-viremia-predicts-hiv-incidence-across-universal-test-treat-studies/. Note: Population viremia, which is the proportion of all adults (HIV-positive and HIV-negative) with viral non-suppression, was measured at the midpoint of the trials.

FIGURE 1.11

HIV incidence among adolescent girls and young women aged 15 to 24 years, subnational levels, sub-Saharan Africa, 2019



Source: UNAIDS epidemiological estimates, 2020 (see https://aidsinfo.unaids.org/), see methods annex. Note: HIV incidence estimated as new HIV infections per 1000 person-years at risk. Countries: For selected countries in sub-Saharan Africa that had the data required to produce subnational HIV estimates. See Table 14.3, annex on methods.

well as very high levels of viral suppression (5). In study areas where HIV viremia—the proportion of the entire population (regardless of HIV status) with detectable viral load—was lower, the incidence of HIV was also lower (Figure 1.10). This reflects the impact of HIV treatment and other combination prevention services.

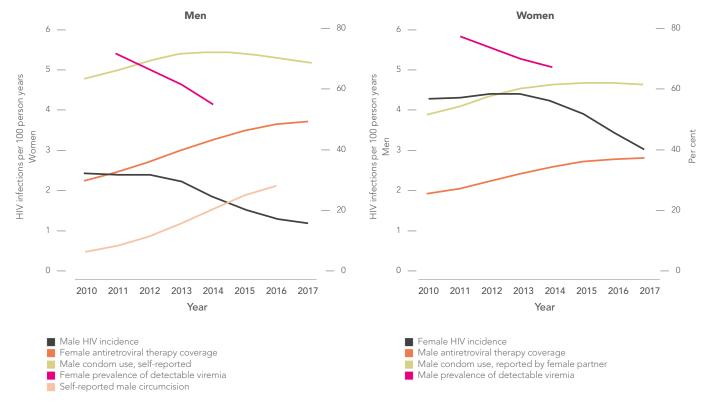
Differential impact

New HIV infection rates vary both across and within regions. In sub-Saharan Africa, for example, the incidence of HIV infection among adolescent girls and young women (aged 15 to 24 years) is generally highest in southern Africa, with subnational data showing how there are districts across the region with high rates of HIV infection (Figure 1.11). Data collected from specific communities over many years are showing an uneven impact of intensive combination HIV prevention efforts—between men and women, different age groups and different locations. According to longitudinal data from a cohort of almost 11 000 households, the scale-up of antiretroviral therapy services and voluntary medical male circumcision services in South Africa's KwaZulu-Natal province was followed by substantial declines in the incidence of HIV between 2012 and 2017 (6, 7). However, the reductions in the number of new HIV infections were much larger among men (62%) than women (34%), and they also occurred much earlier among men (Figure 1.12) (6).

The steeper decline in HIV incidence among men may seem counterintuitive, given that women were more likely than men to test for HIV, initiate treatment early, sustain treatment and achieve viral suppression. Among people living with HIV in South Africa and the wider eastern and southern Africa region, HIV-related morbidity and mortality is lower among women than men. However, when it comes to preventing HIV infections, it appears

FIGURE 1.12





Source: Vandormael A, Akullian A, Siedner M, de Oliveira T, Bärnighausen T, Tanser F. Declines in HIV incidence among men and women in a South African population-based cohort. Nature Communications. 2019;10:5482. https://doi.org/10.1038/s41467-019-13473-y

Note: Trends in HIV incidence, self-reported condom use, self-reported voluntary medical male circumcision, opposite-sex antiretroviral therapy coverage, and opposite-sex prevalence of detectable viremia. The figure shows that male HIV incidence began to decline after 2012, following increased voluntary medical male circumcision coverage, female antiretroviral therapy coverage surpassing 35%, and a decrease in the female prevalence of detectable viremia. Declines in female HIV incidence after 2014 correspond with male antiretroviral therapy coverage reaching 35% and declines in the male prevalence of detectable viremia. that men, at least initially, have been benefitting more from women's stronger engagement with the health-care system and from the impact of the local voluntary medical male circumcision programme (7).

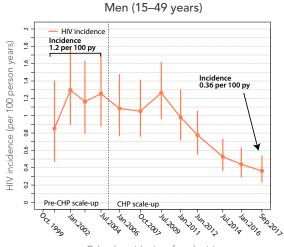
Low treatment coverage and viral suppression rates among men therefore not only threaten their own health, but they also put women at greater risk of HIV infection. As treatment coverage and viral suppression rates among men increase, women's risk of HIV acquisition tends to decrease, especially if other combination prevention services are also in wider use.

In Rakai, Uganda, when combination prevention programmes (including voluntary medical male circumcision, antiretroviral therapy and sexual behaviour change) were scaled up between 2006 and 2016, HIV incidence declined by 42% (8). Similar to the South Africa study, treatment coverage and viral load suppression was consistently higher among women than men, and the HIV incidence declines were steeper among men (54%) than women (32%) (Figure 1.13 (8). However, as HIV testing and treatment efforts intensified, incidence declines accelerated among women, especially young women. The trends among young women were likely due to a combination of increased delay in sexual debut and expanded HIV treatment and voluntary medical male circumcision coverage among men (9).

Similarly, variable declines in HIV incidence are also seen in other studies from sub-Saharan Africa (10, 11). Analysis of data from populationbased HIV surveys in Eswatini, Lesotho and South Africa (Figure 1.14) show that high coverage of combination prevention options (including high levels of treatment coverage and viral suppression) drives down the incidence of HIV infection.

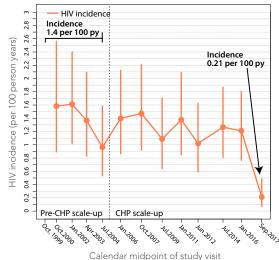
FIGURE 1.13

Trends in HIV incidence, by age and sex, Rakai, Uganda, 1999–2017

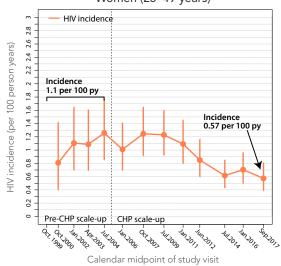


Calendar midpoint of study visit





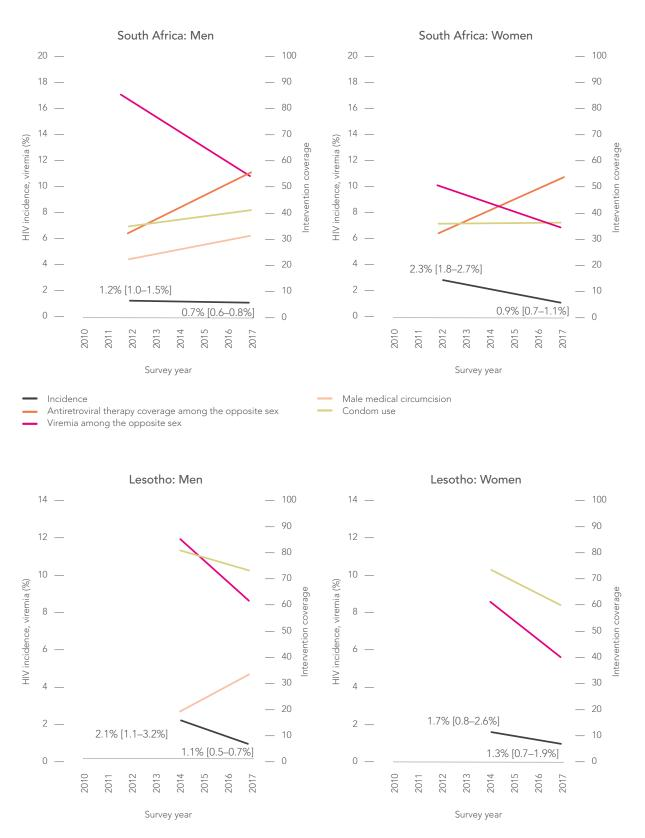
Women (25–49 years)



Source: Nakigozi G, Chang LW, Reynolds SJ, Nalugoda F, Kigozi G, Quinn TC et al. Rapidly declining HIV incidence among men and women in Rakai, Uganda. Conference on Retroviruses and Opportunistic Infections (CROI), Boston. Abstract 150. For a webcast of this presentation, please see: https:// www.croiconference.org/abstract/rapidly-declining-hiv-incidence-among-menand-women-in-rakai-uganda/.

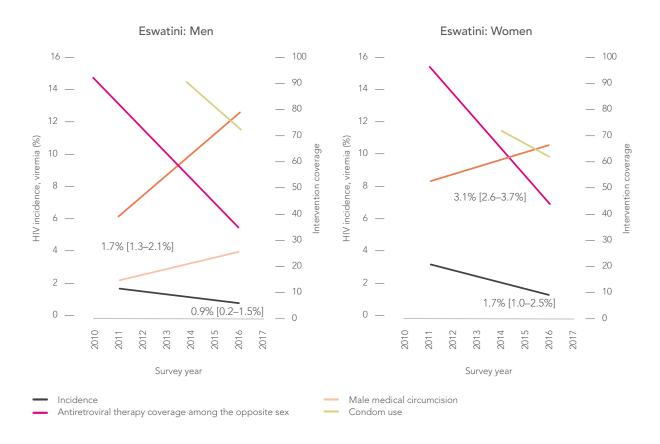
Note: CHP = combination HIV prevention; py = person years

FIGURE 1.14



HIV incidence and determinants of HIV incidence in men and women, Eswatini, Lesotho and South Africa, 2010–2017

Incidence
 Viremia among the opposite sex
 Male medical circumcision
 Condom use



Sources: Eswatini: Swaziland HIV Impact Surveys I and II, 2011 and 2017; Swaziland 2014 Multiple Indicator Cluster Survey; Lesotho: Lesotho: Demographic and Healthy Survey 2014; Lesotho Population Health Impact Assessment 2017; South Africa: Human Sciences Research Council surveys 2012 and 2017. The calculation of viremia used HIV prevalence from Thembisa model 4.3 (University of Cape Town); 2016 PHIA SURVEY & 2011 Swaziland HIV Incidence Measurement Survey (SHIMS).

Measuring HIV epidemic transitions

Several metrics have been established to measure whether an epidemic is expanding or being brought under control. One of these metrics, the reproduction number of an infectious disease known as " R_0 " or "R naught"—has entered mainstream discourse during the COVID-19 pandemic. The value of R_0 is the number of number of secondary infections produced by a single infectious person in an otherwise susceptible population.

If R_0 is below 1, the number of new infections will decline and the disease will disappear over the long run; if R_0 is above 1, the number of infections will rise and the disease will continue to spread (12). R_0 has limitations for measuring the trajectory of the HIV epidemic since it does not convey how HIV spreads through a population over a long period of time. R_0 can differ by population density (rural versus urban) and social structure (low-risk versus high-risk populations), thus a single overarching measure of R_0 may miss pockets of infections where the epidemic is increasing even as the overall trajectory appears to decline.

A similar metric calculates the ratio between the number of new HIV infections and the number of people living with HIV within a population. The incidence:prevalence ratio, which combines two desirable conditions: long, healthy lives for people living with HIV and a reduction in new infections. Assuming an average life expectancy of 30 years after a person acquires HIV infection, the total population of people living with HIV will progressively decrease if there are fewer than three new HIV infections per 100 people living with HIV per year. In such a scenario, the AIDS epidemic gradually disappears. The global incidence:prevalence ratio was 4.4% in 2019, lower than the 7.0% in 2010; this reflects the important progress made against the epidemic in the past decade. The rate of decline varies among regions. In eastern and southern Africa, the ratio fell steeply from 7.0% in 2010 to 3.5% in 2019, making it a realistic prospect to reach the 3% target in the near future. Progress has been much slower in western and central Africa, however (Figure 1.15). Western and central Europe and North America as a region has reached an incidence:prevalence ratio of less than 3%, while the Caribbean is not far behind at 3.9%. The remaining regions have changed little since 2010.

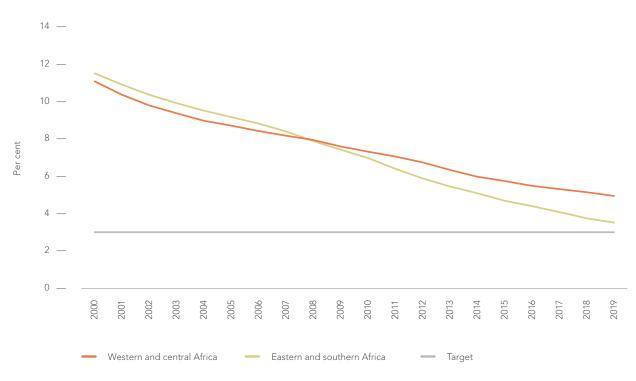
Among individual countries, 25 have reached the 3% milestone, which indicates that they are well on the way to ending their AIDS epidemics. Among them are some countries with large epidemics, such as Kenya, South Africa and Zimbabwe.

Another useful metric is the ratio of HIV incidence to AIDS-related mortality. When this ratio is less than 1 there are fewer new infections than deaths in a year, and thus a net decrease in the number of people living with HIV. The incidence:mortality ratio can be misleading, though. Although high AIDS-related mortality (due, for instance, to inadequate testing and treatment programmes) is certainly not desirable, it can push the incidence:mortality ratio below 1 when new infections are not increasing rapidly. The incidence:mortality ratio is therefore only useful in settings where antiretroviral therapy coverage and viral suppression levels are high and AIDS-related mortality is low—and new HIV infections are even lower.

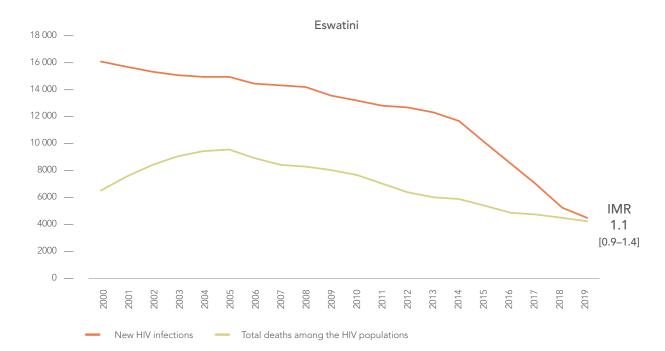
Not many countries have achieved this. At the end of 2019, only a few countries with large HIV epidemics were approaching that threshold. The incidence:mortality ratio in Eswatini, for example, was estimated at 1.1 in 2019, reflecting steep reductions in new HIV infections and a steady decline in deaths due to AIDS-related illnesses (Figure 1.16). In South Africa, important progress is also evident, but much work needs to be done to push the ratio to 1.

FIGURE 1.15

HIV incidence:prevalence ratio in eastern and southern Africa and western and central Africa, 2000–2019

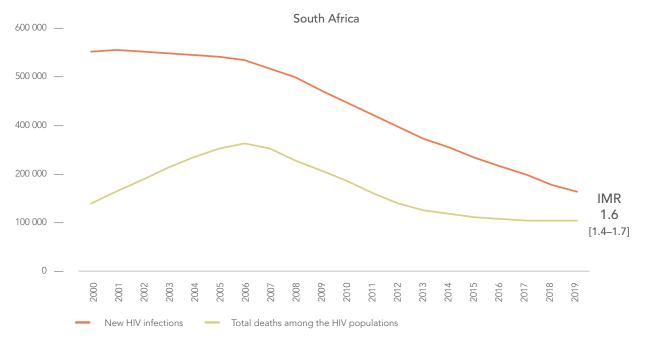


Source: UNAIDS epidemiological estimates, 2020 (see https://aidsinfo.unaids.org/).



New HIV infections, all-cause deaths among the HIV population and the incidence:mortality ratio, Eswatini and South Africa, 2000–2019

FIGURE 1.16



Source: UNAIDS epidemiological estimates, 2020 (see https://aidsinfo.unaids.org/).

References

- Croome N, Ahluwalia M, Hughes LD, Abas M. Patient-reported barriers and facilitators to antiretroviral adherence in sub-Saharan Africa. AIDS. 2017;31(7):995-1007.
- Ammon N, Mason S, Corkery JM. Factors impacting antiretroviral therapy adherence among human immunodeficiency virus-positive adolescents in sub-Saharan Africa: a systematic review. Public Health. 2018;157:20– 31.
- 3. Geter A, Sutton MY, Hubbard McCree D. Social and structural determinants of HIV treatment and care among black women living with HIV infection: a systematic review: 2005–2016. AIDS Care. 2018;30(4):409-16.
- 4. Stover J, Bollinger L, Izazola JA, Loures L, DeLay P, Ghys PD et al. What is required to end the AIDS epidemic as a public health threat by 2030? The cost and impact of the Fast-Track approach. PLoS ONE. 2016;11(5):e0154893.
- 5. Havlir D, Lockman S, Ayles H, Larmarange J, Chamie G, Gaolathe T et al. What do the Universal Test and Treat trials tell us about the path to HIV epidemic control? J Int AIDS Soc. 2020;23(2):e25455.
- Vandormael A, Cuadros D, Kim H-Y, Bärnighausen T, Tanser F. The state of the HIV epidemic in rural KwaZulu-Natal, South Africa: a novel application of disease metrics to assess trajectories and highlight areas for intervention. Int J Epidemiol. 2020;1-10.
- 7. Vandormael A, Akullian A, Siedner M, deOliveira T, Bärnighausen T, Tanser F. Declines in HIV incidence among men and women in a South African population-based cohort. Nat Commun. 2019;10:5482.
- 8. Grabowski MK, Serwadda DM, Gray RH, Nakigozi G, Kigozi G, Kagaayi J et al. HIV prevention efforts and incidence of HIV in Uganda. N Engl J Med. 2017;377(22):2154–66.
- Nakigozi, G, Chang LW, Reynolds SJ, Nalugoda F, Kigozi G, Quinn TC et al. Rapidly declining HIV incidence among men and women in Rakai, Uganda. Conference on Retroviruses and Opportunistic Infections (CROI), 8–11 March 2020. Abstract 150.
- Birdthistle I, Tanton C, Tomita A, de Graaf K, Schaffnit SB, Tanser F et al. Recent levels and trends in HIV incidence rates among adolescent girls and young women in ten high-prevalence African countries: a systematic review and meta-analysis. Lancet Glob Health. 2019;7:e1521-e1540.
- Kyle I, Kagaayi J, Kigozi G, Nakigozi, G, Ssekubugu R, Nalugoda F et al. Population-level HIV viral load varies by gender, age and location in Rakai, Uganda. Conference on Retroviruses and Opportunistic Infections (CROI), 8–11 March 2020. Abstract 865.
- 12. Fraser C, Donnelly CA, Cauchemez S, Hanage WP, van Kerkhove MD, Hollingsworth TD et al. Pandemic potential of a strain of Influenza A (H1N1): early findings. Science. 2009;324(5934):1557-61.



2020 COMMITMENTS

2020 COMMITMENTS



4 IN 5

PEOPLE LIVING WITH HIV KNOW THEIR HIV STATUS. 2 IN 3 ARE ON TREATMENT, AND 59% HAVE SUPPRESSED VIRAL LOADS

ONLY 53% OF CHILDREN

LIVING WITH HIV ARE ON TREATMENT

IN 6 OF 13 REPORTING COUNTRIES, LESS THAN HALF OF TRANSGENDER WOMEN ARE ABLE

TO ACCESS AT LEAST 2 HIV PREVENTION SERVICES

4.2 MILLION MEN AND BOYS

ACROSS 15 PRIORITY COUNTRIES HAD BEEN VOLUNTARILY AND MEDICALLY CIRCUMCISED IN 2019

FUNDING FOR HIV RESPONSES IN LOW-AND MIDDLE-INCOME COUNTRIES

DECREASED BY 7% BETWEEN 2017 AND 2019 United Nations (UN) Member States agreed at the UN General Assembly in 2016 that achieving the three zeros and ending AIDS as a public health threat by 2030 required an accelerated expansion of HIV services alongside rights-affirming and enabling environments for those services. The resulting United Nations Political Declaration on Ending AIDS contains 10 core commitments—Fast-Track Targets to be achieved by 2020. Progress against those targets has been decidedly mixed.

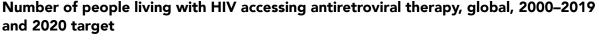
Countries in a diverse range of geographic, economic and epidemic settings are on track or nearly on track to achieve many of these commitments, proving that bold targets can be met with sufficient political will, financial resources and community engagement. However, there are many more countries where high ambition has not been matched with Fast-Track actions; and in some countries, HIV epidemics have been allowed to continue expanding, causing entirely avoidable morbidity and mortality.

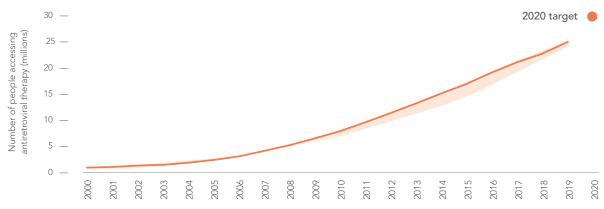
MORE PEOPLE LIVING WITH HIV THAN EVER BEFORE KNOW THEIR HIV STATUS, ARE ACCESSING ANTIRETROVIRAL THERAPY AND ARE VIRALLY SUPPRESSED, REFLECTING STRONG PROGRESS TOWARDS THE 90–90–90 TARGETS.

Credit: UNAIDS



FIGURE 2.1





Source: UNAIDS epidemiological estimates, 2020 (see https://aidsinfo.unaids.org/); UNAIDS Global AIDS Monitoring, 2020 (see https://aidsinfo.unaids.org/).

Gains in HIV testing and treatment

More people living with HIV than ever before know their HIV status, are accessing antiretroviral therapy and are virally suppressed, reflecting strong progress towards the 90–90 targets:

- 90% of people living with HIV know their HIV status.
- 90% of people who know their HIV-positive status are accessing treatment.
- 90% of people on treatment have suppressed viral loads.

When all three 90s are achieved, 73% of all people living with HIV have suppressed viral loads. An estimated 25.4 million [24.5 million–25.6 million] of the 38.0 million [31.6 million–44.5 million] people living with HIV worldwide were on antiretroviral therapy in 2019, a number that has more than tripled since 2010 (Figure 2.1). In spite of this impressive increase, the world may not achieve its target of 30 million on treatment by the end of 2020.

There have been gains across the HIV testing and treatment cascade. At the end of 2019, 81% [68–95%] of people living with HIV knew their HIV status, more than two thirds (67% [54–79%]) were on treatment, and almost 59% [49–69%] had suppressed viral loads (Figure 2.2). Gains in treatment effectiveness, as well as increases in the number of people who know their status and are on treatment, are reflected in the fact that rates of viral load suppression among all people living with HIV have risen by 44% (or 18 percentage points) between 2015 and 2019 (Figure 2.3).

Once people living with HIV start treatment, most are able to stay on treatment and achieve viral suppression, reflecting improvements in both antiretrovial medicines and differentiated care. Progress towards the third 90 within the 90–90–90 targets—the percentage of people on treatment who have durable viral suppression—stood at 88% [71–100%] in 2019 (Figure 2.4). Progress has also been made towards the second 90, with 82%

[66–97%] of people who know their HIV status on treatment. However, gaps across the testing and treatment cascade add up to 15.7 million people living with HIV globally who have an unsuppressed viral load, which endangers their health and facilitates the further spread of HIV.

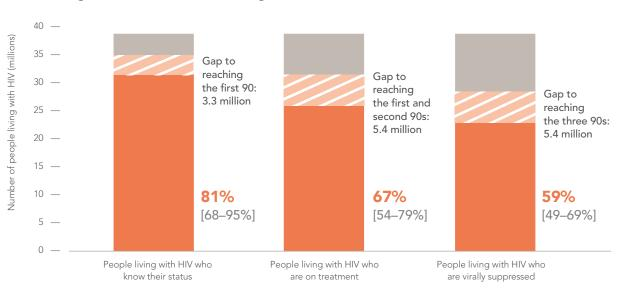
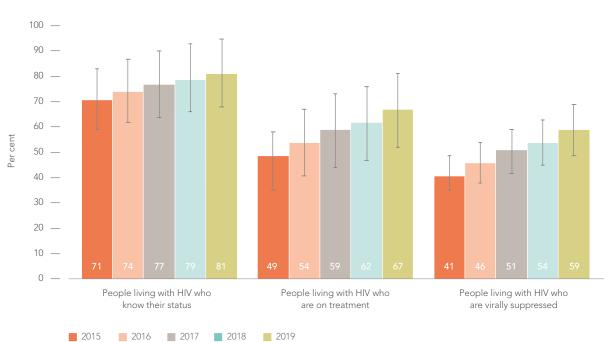


FIGURE 2.2 HIV testing and treatment cascade, global, 2019

Source: UNAIDS special analysis, 2020 (see annex on methods).

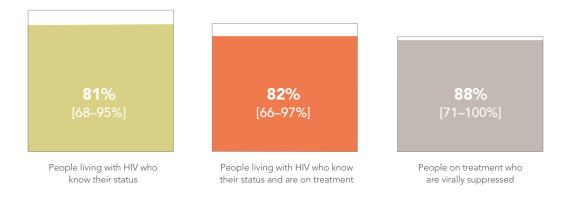
FIGURE 2.3



HIV testing and treatment cascade, global, 2015–2019

Source: UNAIDS special analysis, 2020 (see annex on methods).

Progress towards 90-90-90 targets, global, 2019

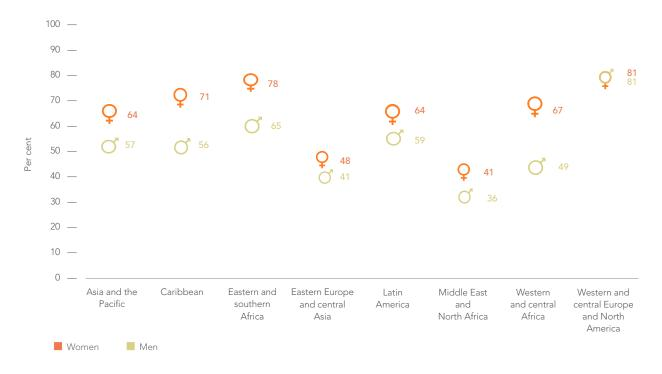


Source: UNAIDS special analysis, 2020 (see annex on methods).

Globally, and in nearly all regions, greater percentages of women are accessing antiretroviral therapy than men. In 2019, treatment coverage globally was 12 percentage points lower among men living with HIV than women living with HIV. This gap was largest in western and central Africa (67% treatment coverage among women and 49% treatment coverage among men), while treatment coverage among both sexes in western and central Europe and North America was equal at 81% (Figure 2.5).

FIGURE 2.5

Coverage of antiretroviral therapy by sex, men and women (aged 15 years and older), regional, 2019

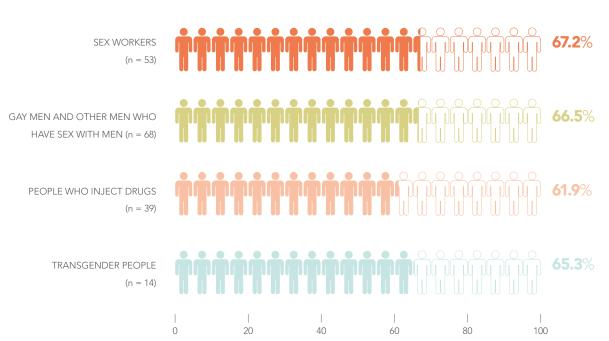


Source: UNAIDS epidemiological estimates, 2020 (see https://aidsinfo.unaids.org/); UNAIDS Global AIDS Monitoring, 2020 (see https://aidsinfo.unaids.org/).

HIV testing and status awareness among key populations

There are significant gaps in HIV testing among key populations at higher risk of HIV infection. Analysis of data from special surveys show that, on average, about two thirds of sex workers and gay men and other men who have sex with men globally either had taken an HIV test and received the results within the past 12 months or had previously tested positive for HIV—meaning that about one third did not know their HIV status.¹ This testing gap was even larger for people who inject drugs (Figure 2.6).

FIGURE 2.6



Average HIV testing and status awareness among key populations, global, 2016–2019

Note: N = number of countries reporting. Data shown come from surveys, which are typically conducted in areas that have services available and thus may not be nationally representative. Data include members of key populations who have been tested in the past 12 months and know that their results are negative, and ever-tested members of key populations who know that they are living with HIV. Source: UNAIDS Global AIDS Monitoring, 2020 (see https://aidsinfo.unaids.org/).

Region and country progress

Progress across the HIV testing and treatment cascade varies by region. Eastern and southern Africa has made remarkable progress, second only to western and central Europe and North America (Figure 2.7). Meanwhile, several regions are significantly off-track. There is a huge testing gap in the Middle East and North Africa, where just 52% [36-86%] of people living with HIV know their HIV status, 38% [25-63%] were on treatment and 32% [22–52%] were virally suppressed. In eastern Europe and central Asia, where 70% [61–79%] of people living HIV know their status, there is a large gap between testing and treatment initiation: just 63% [52-71%] of people living with HIV who know their HIV status in the region are on treatment (Figure 2.8), leaving just 41% [34-46%] of all people living with HIV in the region virally suppressed.

Achieving each of the three 90s results in a minimum of 73% of people living with HIV having durably suppressed viral loads. At the end of 2019, 14 countries across three regions had achieved the 73% target—Australia, Botswana, Cambodia, Eswatini, Ireland, Namibia, the Netherlands, Rwanda, Spain, Switzerland, Thailand, Uganda, Zambia and Zimbabwe. Two of these countries, Eswatini and Switzerland, have made the remarkable achievement of surpassing the 2030 target of 95–95–95, which equates to a minimum of 86% of people living with HIV having suppressed viral loads. Notably, Eswatini has achieved each of the 2030 targets: 95% of people living with HIV know their HIV status, 95% of people living with HIV who know their HIV-positive status are accessing treatment and 95% of people on treatment have suppressed viral loads. An additional five countries across five regions are within reach of achieving the 90–90–90 targets by the December 2020 deadline, and dozens more have achieved or nearly achieved one or more of the 90s (Table 2.1). What is particularly noteworthy is the diverse range of income levels, HIV epidemics and geography among these stand-out countries-proving that ambitious HIV targets are achievable when sufficient political will, financial resources and an enabling environment are all in place.



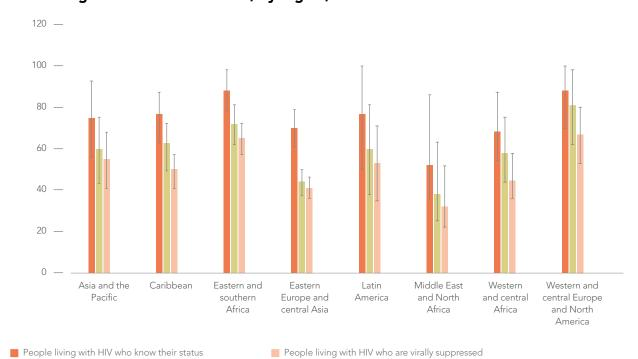


FIGURE 2.7 HIV testing and treatment cascade, by region, 2019

People living with HIV who are on treatment

Source: UNAIDS special analysis, 2020 (see annex on methods).

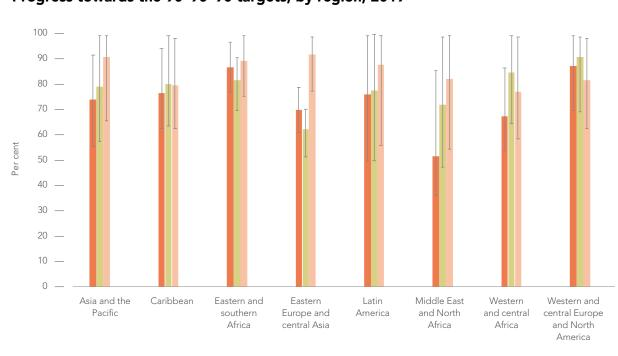


FIGURE 2.8 Progress towards the 90–90–90 targets, by region, 2019

People living with HIV who know their status

People on treatment who are virally suppressed

People living with HIV who know their status and are on treatment

TABLE 2.1

Progress towards 90–90–90 targets, by country, among those with treatment coverage equal to or greater than the annual global average, 2019*

	People living with HIV who know their status	People living with HIV who know their status and are on treatment	People on treatment who are virally suppressed		Viral load suppression among people living with HIV
ACHIEVED 2030 TARGET (95%)	<i>Eswatini</i> Namibia	Burundi Cambodia Denmark <i>Eswatini</i> Haiti Rwanda Senegal Switzerland Zambia	Australia Botswana Cambodia Eswatini Germany Ireland Japan Myanmar Netherlands Switzerland Thailand Viet Nam	ACHIEVED 2030 TARGET (86%)	Eswatini Switzerland
ACHIEVED 2020 TARGET (90%)	Australia Botswana Chile Guyana Ireland Kenya Malawi Netherlands South Africa Switzerland Zambia Zimbabwe	Australia Burkina Faso Ethiopia Germany Morocco Namibia Netherlands Singapore Spain Uganda United Republic of Tanzania Zimbabwe	Brazil Chile Kenya Malawi Morocco Namibia Rwanda Singapore South Africa Spain Trinidad and Tobago Uganda United Republic of Tanzania Zambia	ACHIEVED 2020 TARGET (73%)	Australia Botswana Cambodia Ireland Namibia Netherlands Rwanda Spain Thailand Uganda Zambia Zimbabwe
NEARLY ACHIEVED 2020 TARGET (85–89%)	Brazil Burundi Cuba Italy Romania Rwanda Spain Uganda United States of America	Algeria Botswana Cuba Ireland Italy Luxembourg Malawi Peru Portugal Slovakia	Ethiopia Guyana Italy Luxembourg Portugal Zimbabwe	NEARLY ACHIEVED 2020 TARGET (68–72%)	Italy Kenya Malawi Myanmar United Republic of Tanzania

*Countries are eligible for inclusion in the table if HIV treatment coverage is equal to or greater than global HIV treatment coverage in the year they last reported data (global treatment coverage: 49% in 2015, 54% in 2015, 54% in 2017, 62% in 2018 and 67% in 2019). In addition, countries must also have published estimates of people living with HIV to be included in the columns describing progress towards people living with HIV who know their status and viral load suppression among people living with HIV. Estimates are for 2019, except as follows: for 2015: Japan; for 2016: Denmark, Italy, Portugal and Spain; for 2017: Germany, Peru and Slovakia; and for 2018: Australia, Ireland, the Netherlands, Singapore and the United States. Eswatini, in **bold italics**, has reached all three of the 2030 95–95–95 target. Australia, Namibia, the Netherlands, Switzerland and Zambia, written in **bold**, have reported reaching each of the 2020 90–90–90 targets.

Estimates were not available at the time of publication for: Andorra, Argentina, Austria, the Bahamas, Bahrain, Bangladesh, Belgium, Bhutan, Brunei Darussalam, Canada, China, the Cook Islands, Cyprus, Czechia, Finland, France, Greece, Iceland, India, Indonesia, Iraq, Israel, Jordan, Kiribati, Kuwait, Latvia, Liechtenstein, Maldives, Malta, the Marshall Islands, Micronesia (Federated States of), Nauru, New Zealand, Niue, Norway, Palau, Panama, Paraguay, Poland, Qatar, the Republic of Korea, Sao Tome and Principe, Saudi Arabia, Serbia, Slovenia, Somalia, Sweden, the Syrian Arab Republic, Tonga, Turkey, Tuvalu, the United Arab Emirates, the United Kingdom of Great Britain and Northern Ireland, Uzbekistan and Vanuatu. Source: UNAIDS epidemiological estimates, 2020 (see https://aidsinfo.unaids.org/).



ELIMINATE NEW HIV INFECTIONS AMONG CHILDREN BY 2020 WHILE ENSURING THAT 1.6 MILLION CHILDREN HAVE ACCESS TO HIV TREATMENT BY 2018 AND 1.4 MILLION BY 2020.

The number of new child infections resulting from the vertical transmission of HIV from motherto-child has more than halved in less than two decades, progress that in large part reflects concerted efforts to increase the provision of antiretroviral therapy to pregnant women living with HIV. However, this decline falls far short of the targets set for 2018 and 2020. Globally, there were an estimated 150 000 [94 000–240 000] new HIV infections among children (aged 0 to 14 years) in 2019, compared to 310 000 [200 000–500 000] in 2010 (Figure 2.9).

Gaps in services to prevent vertical transmission—including uneven treatment coverage, women exposed to HIV during pregnancy and breastfeeding, and mothers living with HIV losing access to their antiretroviral

Number of new child infections, global, 2000–2019

therapy during breastfeeding—undermine further progress towards the target of eliminating new HIV infections among children.

Although the number of children living with HIV who are accessing treatment has more than doubled since 2010, all of the paediatric targets set in 2016 have been missed. In 2019, there were 950 000 [910 000–960 000] children living with HIV (aged 0 to 14 years) globally who were accessing antiretroviral therapy (Figure 2.10). Treatment coverage among children living with HIV in 2019 was 53% [36–64%]. The gap between that rate and adult treatment coverage (68% [54–80%]) represents nothing less than a global failure to provide life-sustaining care to the most vulnerable within our communities (see Chapter 5 for analysis of the challenges facing children living with HIV).

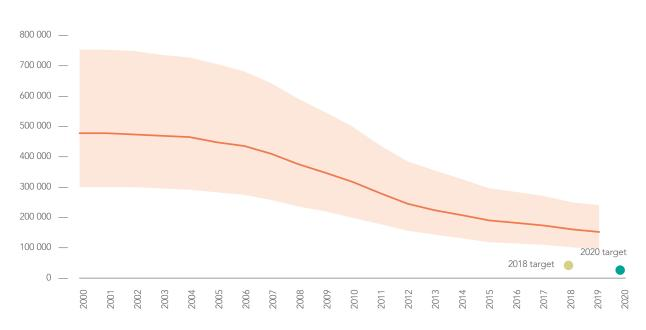
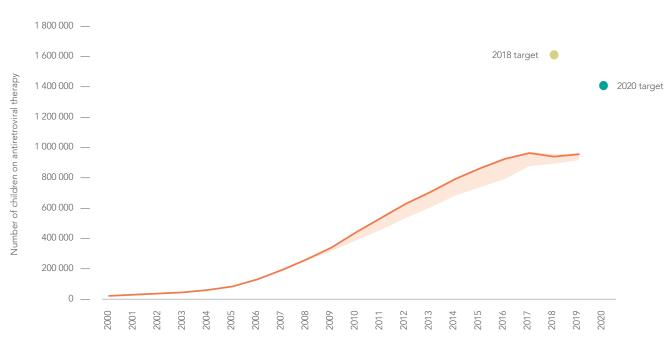


FIGURE 2.9

Source: UNAIDS epidemiological estimates, 2020 (see https://aidsinfo.unaids.org/).



Number of children (aged 0–14 years) accessing antiretroviral therapy, global, 2000–2019 and 2018 and 2020 targets

Source: UNAIDS epidemiological estimates, 2020 (see https://aidsinfo.unaids.org/); UNAIDS Global AIDS Monitoring, 2020 (see https://aidsinfo.unaids.org/).





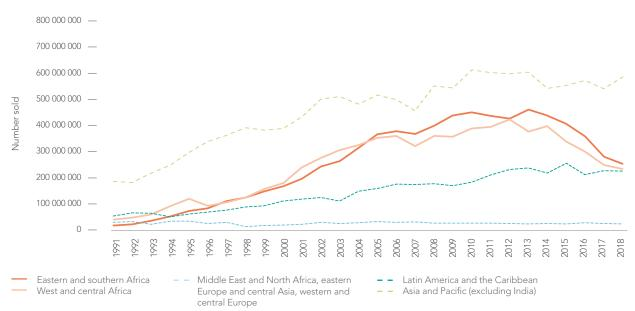
ENSURE ACCESS TO COMBINATION PREVENTION OPTIONS, INCLUDING PRE-EXPOSURE PROPHYLAXIS, VOLUNTARY MEDICAL MALE CIRCUMCISION, HARM REDUCTION AND CONDOMS, TO AT LEAST 90% OF PEOPLE BY 2020, ESPECIALLY YOUNG WOMEN AND ADOLESCENT GIRLS IN HIGH-PREVALENCE COUNTRIES AND KEY POPULATIONS—GAY MEN AND OTHER MEN WHO HAVE SEX WITH MEN, TRANSGENDER PEOPLE, SEX WORKERS AND THEIR CLIENTS, PEOPLE WHO INJECT DRUGS AND PRISONERS.

A combination approach to HIV prevention that includes behavioural, biomedical and structural approaches and is tailored to those in greatest need can lead to steep reductions in HIV infections. The launch of the Global HIV Prevention Coalition in 2017 sparked renewed focus among participating countries towards achieving global prevention targets. However, major gaps remain.

Declines in condom use among young women

The defunding of condom social marketing programmes and decline in sales of socially marketed condoms in sub-Saharan Africa (Figure 2.11) is emblematic of a decreased focus on condom demand generation, reduced emphasis on condoms in family planning services and weak stewardship of condom programmes since 2010, leaving the world far off the 90% target for condom use. A new generation of sexually active young people has not been exposed to the intense condom promotion that was in place a decade ago. Condom use at last higher risk sex reported by young women (aged 15 to 24 years) declined in five countries in western and central Africa and three countries in eastern and southern Africa (Figure 2.12). Condom use at higher risk sex among men (aged 15 to 49 years) also declined in five out of nine countries (compared to the previous survey).

FIGURE 2.11



Male condom sales through social marketing, by region, 1991–2018

Source: Contraceptive social marketing statistics, 1991–Present. In: DKT International [Internet]. Washington (DC): DKT International; c2020 (https://www.dktinternational.org/contraceptive-social-marketing-statistics/, accessed 2 May 2020).

Benin

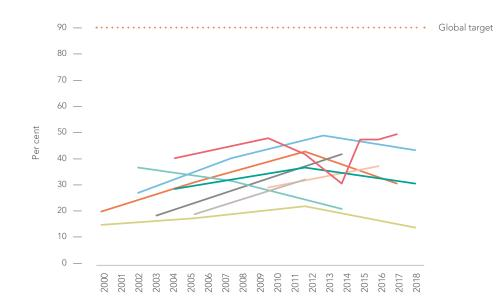
Mali Niger Nigeria Senegal

Burundi Chad

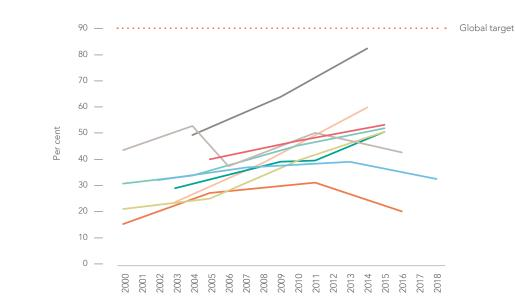
Ghana Guinea

Condom use at last higher risk sex, women (aged 15-24 years), by region, 2000-2018

Western and central Africa



Source: Population-based surveys, 2000–2018. Note: Condom use at last higher risk sex is defined as the percentage of respondents who say they used a condom the last time they had sex with a nonmarital, noncohabiting partner among those who did have sex with such a partner in the last 12 months.



Eastern and southern Africa

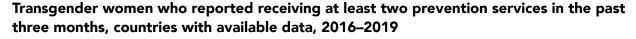
Ethiopia 📕 Kenya Lesotho Malawi Mozambuique 📕 Rwanda 📕 Uganda 🗾 Zambia Zimbabwe

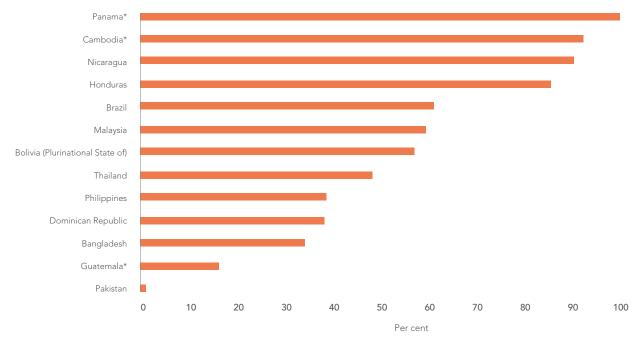
Source: Population-based surveys, 2000–2018.

Combination prevention for key populations

Key population access to combination HIV prevention options varies greatly among countries, and it remains insufficient globally. In six of 13 countries that have conducted surveys since 2016 and reported those data to UNAIDS, less than half of transgender women stated that they were able to access at least two HIV prevention services in the past three months (Figure 2.13). The same is true for female sex workers in 16 of 30 reporting countries (Figure 2.14), for gay men and other men who have sex with men in 26 of 38 reporting countries (Figure 2.15) and for men who inject drugs in 10 of 14 reporting countries (Figure 2.16).

FIGURE 2.13

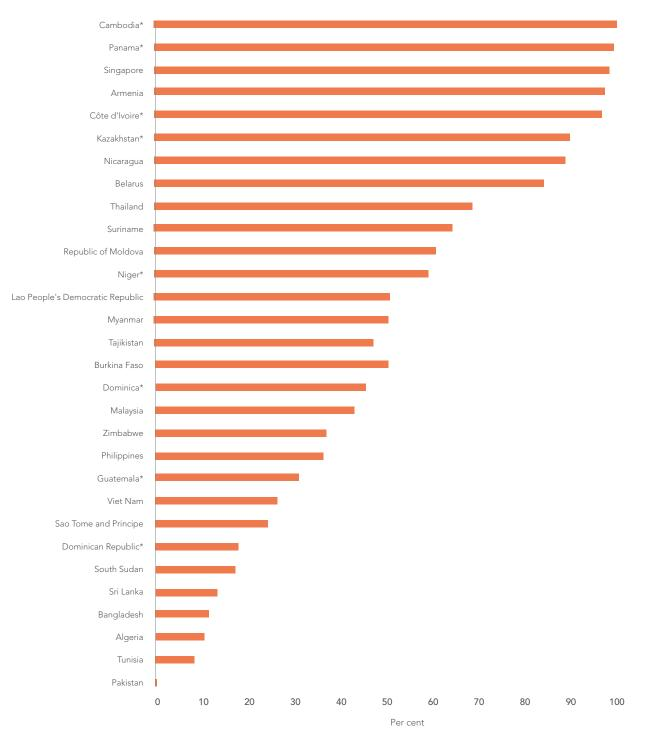




Source: UNAIDS Global AIDS Monitoring, 2020 (see https://aidsinfo.unaids.org/).

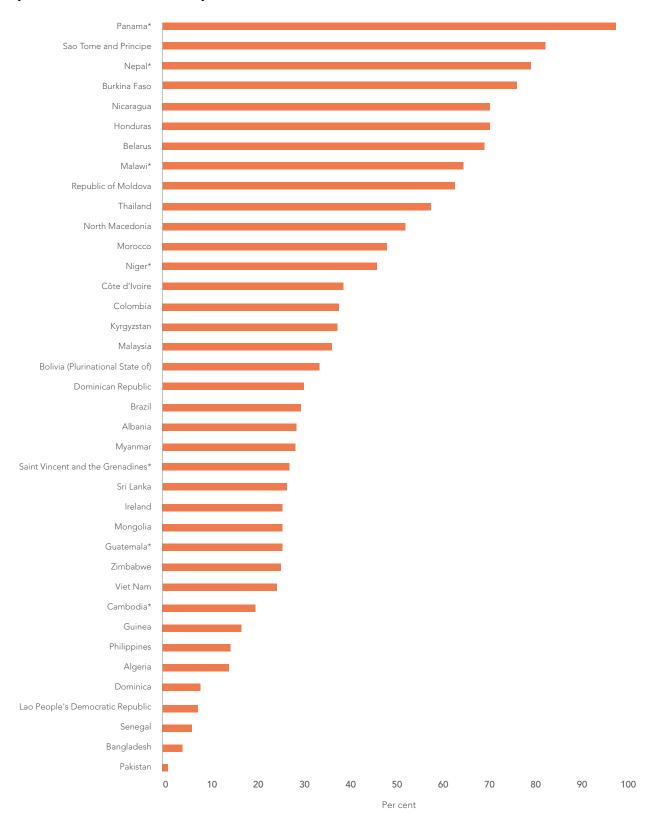
Note: The use of an asterisk (*) indicates that data for marked countries come from programme data (which tend to show higher values) and not from a survey. Possible prevention services received: condoms and lubricant, counselling on condom use and safe sex, and testing for sexually transmitted infections.

Female sex workers who reported receiving at least two prevention services in the past three months, countries with available data, 2016–2019



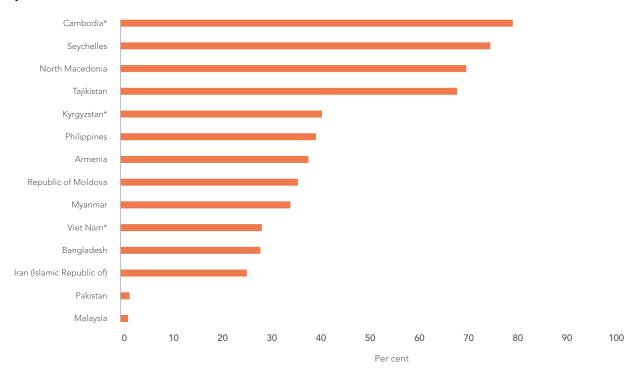
Source: UNAIDS Global AIDS Monitoring, 2020 (see https://aidsinfo.unaids.org/). Note: The use of an asterisk (*) indicates that data for marked countries come from programme data (which tend to show higher values) and not from a survey. Possible prevention services received: condoms and lubricant, counselling on condom use and safe sex, and testing for sexually transmitted infections.

Gay men and other men who have sex with men who reported receiving at least two prevention services in the past three months, countries with available data, 2016–2019



Source: UNAIDS Global AIDS Monitoring, 2020 (see https://aidsinfo.unaids.org/). Note: The use of an asterisk (*) indicates that data for marked countries come from programme data (which tend to show higher values) and not from a survey. Possible prevention services received: condoms and lubricant, counselling on condom use and safe sex, and testing for sexually transmitted infections.

Men who inject drugs who reported receiving at least two prevention services in the past three months, countries with available data, 2016–2019



Source: UNAIDS Global AIDS Monitoring, 2020 (see https://aidsinfo.unaids.org/). Note: The use of an asterisk (*) indicates that data for marked countries come from programme data (which tend to show higher values) and not from a survey. Possible prevention services received: condoms and lubricant, counselling on condom use and safe sex, and sterile injecting equipment.

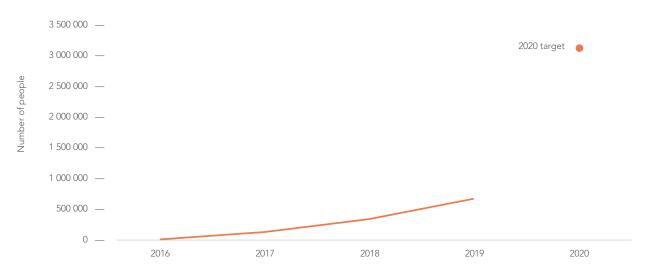


Pre-exposure prophylaxis

The number of people reported to have received PrEP at least once in the previous year has increased dramatically in recent years, from fewer than 2000 in 2016 to more than 590 000 in 2019 (Figure 2.17). In several cities in North America, Europe and Australia where PrEP is widely available, this relatively new prevention tool has contributed to steep reductions in HIV infections among gay men and other men who have sex with men. Global coverage, however, is still far short of the 2020 target of 3 million receiving PrEP (see Chapter 5 for additional analysis).

FIGURE 2.17

Number of people who received PrEP at least once during the reporting period, global, 2016–2019



Source: UNAIDS Global AIDS Monitoring, 2017–2020 (see https://aidsinfo.unaids.org/); Country Updates. In: PrEPWatch [Internet]. AVAC; c2020 (https://www.prepwatch.org/ in-practice/country-updates/); amfAR: PEPFAR Monitoring, Evaluation and Reporting Database [Internet]. amfAR; c2020 (https://mer.amfar.org/Manual/PrEP_NEW); Hayes R, Schmidt AJ, Pharris A, Azad Y, Brown AE, Weatherburn P et al. Estimating the "PrEP Gap": how implementation and access to PrEP differ between countries in Europe and central Asia in 2019. Eurosurveillance. 2019;24(41); and country documents and meeting reports (available on request).

Voluntary medical male circumcision

Voluntary medical male circumcision (VMMC) provides lifelong partial protection against femaleto-male HIV transmission, reducing heterosexual male vulnerability to HIV infection by approximately 60% (1, 2). VMMC can also act as an entry point for providing men and boys with broader health packages to improve their health outcomes. When combined with high levels of treatment coverage and viral suppression, evidence shows that the impact of VMMC is particularly significant (3).

By the end of 2019, more than 15 million men and boys across 15 priority countries had been voluntarily and medically circumcised since the beginning of 2016, 4.2 million of them in 2019 alone (Figure 2.18). Among 12 priority countries that reported age-disaggregated data, about 40% of those who underwent VMMC were between the ages of 10 and 14.

Among the priority countries, the United Republic of Tanzania performed the most VMMCs (nearly 800 000) in 2019. Annual circumcisions in the 15 priority countries have remained relatively stable since 2017, falling short of the annual amounts needed to reach the 2020 target of 25 million additional circumcisions since the beginning of 2016 (Figure 2.19).

Annual number of males voluntarily circumcised in 15 priority countries, 2016–2019

5 000 000 —

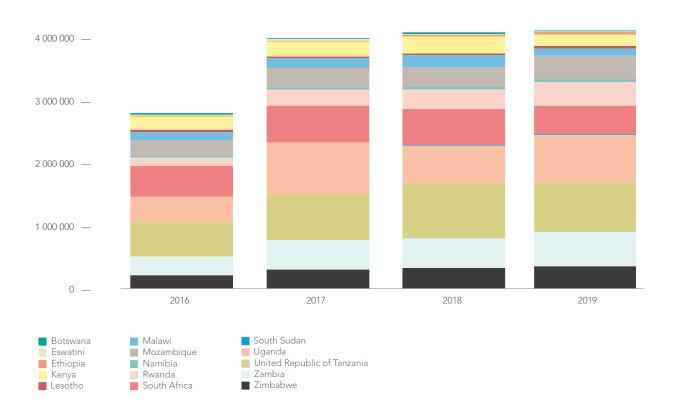
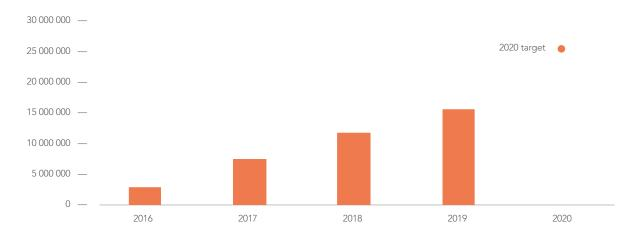


FIGURE 2.19

Cumulative number of males voluntarily medically circumcised, 15 priority countries, 2016-2019



Source: UNAIDS Global AIDS Monitoring, 2020 (see https://aidsinfo.unaids.org/). Note: The 15 priority countries are: Botswana, Eswatini, Ethiopia, Kenya, Lesotho, Malawi, Mozambique, Namibia, Rwanda, South Africa, South Sudan, Uganda, the United Republic of Tanzania, Zambia and Zimbabwe.

KEY POPULATION ACCESS TO COMBINATION HIV PREVENTION OPTIONS VARIES GREATLY AMONG COUNTRIES, AND IT REMAINS INSUFFICIENT GLOBALLY. IN SIX OF 13 COUNTRIES THAT HAVE REPORTED DATA TO UNAIDS SINCE 2016, LESS THAN HALF OF TRANSGENDER WOMEN STATED THAT THEY WERE ABLE TO ACCESS AT LEAST TWO HIV PREVENTION SERVICES IN THE PAST THREE MONTHS.

Credit: UNAIDS



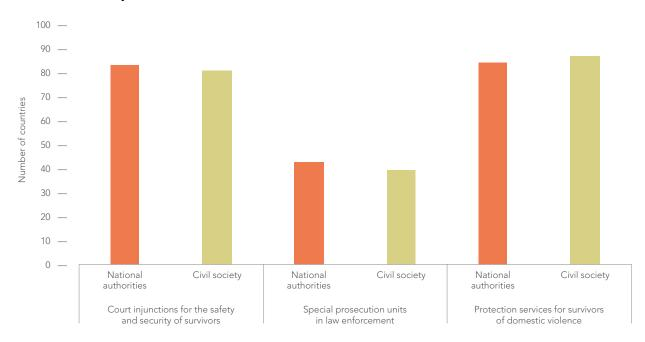
ELIMINATE GENDER INEQUALITIES AND END ALL FORMS OF VIOLENCE AND DISCRIMINATION AGAINST WOMEN AND GIRLS, PEOPLE LIVING WITH HIV AND KEY POPULATIONS BY 2020.

Gender inequality, stigma and discrimination, and violence continue to impact the lives of women and girls, people living with HIV and key populations in myriad negative ways (see Chapter 1 and Chapter 4 for more details).

National authorities and civil society representatives in dozens of countries reported to UNAIDS in 2019 that various provisions and services were in place to protect the health, safety and security of survivors of domestic and sexual violence (Figure 2.20). However, the degree to which policies and legislation are implemented and enforced—including their coverage and quality—varies widely. Prevention efforts are also lagging significantly, as evidenced by the high levels of intimate partner violence reported in surveys conducted around the world (Figure 2.22). Surveys conducted in 46 countries between 2014 and 2018 show that 19.7% of ever-married or partnered women and adolescent girls (aged 15 to 49 years) experienced physical and/or sexual violence by an intimate partner in the past 12 months. National prevalence of recent intimate partner violence ranged from 3.5% of respondents in Armenia to 47.6% in Papua New Guinea (Figure 2.22).

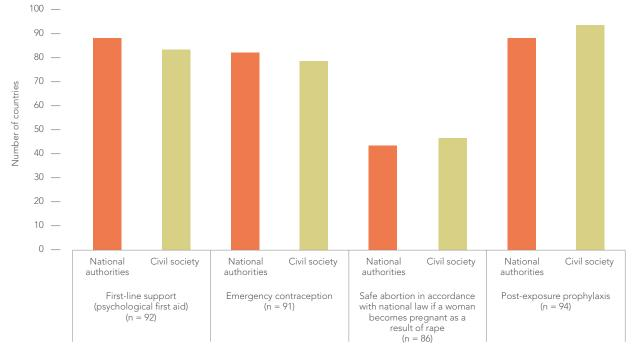
FIGURE 2.20

Countries with provisions related to domestic violence, countries with available data, 2019



Source: UNAIDS National Commitments and Policy Instrument, 2019 (see http://lawsandpolicies.unaids.org/).

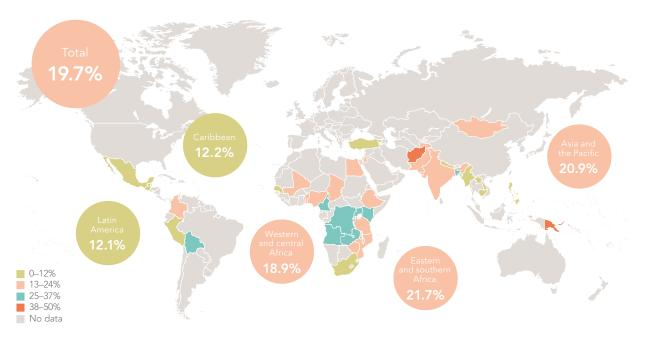
Countries with service delivery points providing appropriate medical and psychological care and support for women and men who have experienced sexual violence, countries with available data, 2019



Source: 2019 National Commitments and Policy Instrument.

FIGURE 2.22

Percentage of ever-married or partnered women aged 15 to 49 years who experienced physical and/or sexual violence by an intimate partner in the past 12 months, 2014–2018



Source: Population-based surveys, 2014–2018.

Note: Aggregates refer to the most recent data available from population-based surveys during the period of 2014 to 2018. Data coverage of aggregates: total: 46 countries, 43% of 2018 population; Asia and the Pacific: 12 countries, 48% of 2018 population; Caribbean: 3 countries, 40% of 2018 population; eastern and southern Africa: 11 countries, 84% of 2018 population; Latin America: 6 countries, 41% of 2018 population; western and central Africa: 10 countries, 85% of 2018 population. Aggregates for eastern Europe and central Asia, the Middle East and North Africa, and western Europe and North America are not shown, as data were available for few countries for the period of 2014 to 2018.



ENSURE THAT 90% OF YOUNG PEOPLE HAVE THE SKILLS, KNOWLEDGE AND CAPACITY TO PROTECT THEMSELVES FROM HIV AND HAVE ACCESS TO SEXUAL AND REPRODUCTIVE HEALTH SERVICES BY 2020, IN ORDER TO REDUCE THE NUMBER OF NEW HIV INFECTIONS AMONG ADOLESCENT GIRLS AND YOUNG WOMEN TO BELOW 100 000 PER YEAR.

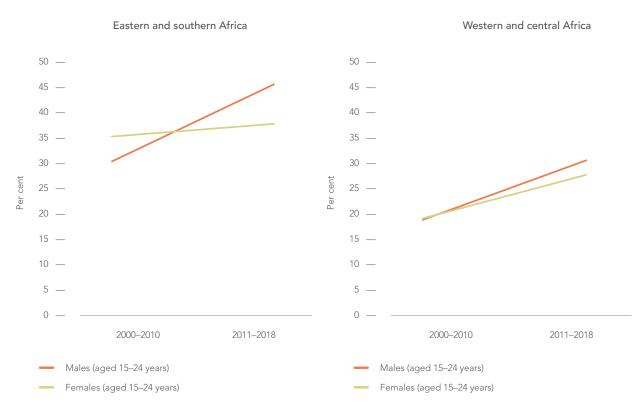
A critical component of HIV responses is ensuring that young people know both how to prevent HIV infections and where they can safely access HIV prevention and sexual and reproductive health services.

An analysis of population-based surveys conducted since 2000 suggests that comprehensive knowledge of HIV among young women and men in western and central Africa—and men in eastern and southern Africa—has steadily risen. However, there has been little progress in efforts to increase comprehensive knowledge of HIV among young women in eastern and southern Africa (Figure 2.23).

Recent surveys show that there is still significant work to be done. Among surveys conducted between 2011 and 2018, just 39% of young women (aged 15 to 24 years) in eastern and southern Africa—and 28% in western and central Africa—demonstrated comprehensive knowledge of HIV, compared to 46% and 31% of young men in the same age group, respectively.

FIGURE 2.23

Comprehensive knowledge of HIV among young people (aged 15–24 years), select countries in sub-Saharan Africa, 2000–2018



Source: Population-based surveys from countries with two or more such surveys, 2000–2018.

FAST-TRACK



ENSURE THAT 75% OF PEOPLE LIVING WITH, AT RISK OF AND AFFECTED BY HIV BENEFIT FROM HIV-SENSITIVE SOCIAL PROTECTION BY 2020.

The Sustainable Development Goals (SDGs) call for universal social protection and guaranteeing at least a basic level of social security for all. Increased efforts are needed to extend coverage: only 45% of the world's population are effectively covered by at least one social protection benefit, while the remaining 55%—about 4 billion people—are left unprotected (4).

In countries with a high HIV burden, it is recommended that social protection schemes be made sensitive to the needs of people living with HIV, those at higher risk of HIV infection and others affected by the epidemic. Among 35 countries that account for nearly 90% of new HIV infections globally, 31 reported to UNAIDS in either 2019 or 2020 that they had an approved social protection strategy, policy or framework (Table 2.2). Of those, 26 reported that their strategies were being implemented. Among the approved strategies, 25 refer to HIV, 22 refer to people living with HIV as key beneficiaries, and 13 refer to key populations at higher risk of HIV infection as key beneficiaries. Only two countries (the Islamic Republic of Iran and Mozambique) reported that all HIV-sensitive elements are reflected within a social protection strategy that is being implemented.

Across 25 high HIV burden countries with available data, the proportion of the population covered by at least one social protection benefit ranged from 1.6% in Myanmar to 90.4% in the Russian Federation, with a median of 15.3%. Less than half of the population was covered by at least one social protection benefit in 19 of the 25 countries with available data (5).

Among 21 high HIV burden countries that have strategies that refer to HIV and recognize people living with HIV as key beneficiaries, only five countries (Brazil, China, Indonesia, the Russian Federation and the United States of America) reported that at least half of the total population is covered by at least one social protection benefit.

TABLE 2.2

Effective coverage of social protection benefits and HIV-sensitivity of social protection strategies, policies or frameworks in Fast-Track countries, 2019 and 2020

	Proportion of the total population covered by at least one social protection benefit (SDG 1.3.1)	Has an approved social protection strategy, policy or framework	Refers to HIV	Recognizes people living with HIV as key beneficiaries	Recognizes key populations as key beneficiaries	Recognizes adolescent girls and young women as key beneficiaries	Recognizes children affected by HIV as key beneficiaries	Recognizes families affected by HIV as key beneficiaries	Addresses the issue of unpaid care work in the context of HIV
Angola	9.9	*							
Botswana	15.4								
Brazil	74.9								
Cameroon	8.7								
Chad	Data not available								
China	63								
Côte d'Ivoire	Data not available								
Democratic Republic of the Congo	14.1								
Eswatini	Data not available								
Ethiopia	11.6								
Ghana	18.3								
Haiti	Data not available	*							
India	22								
Indonesia	54								
Iran (Islamic Republic of)	Data not available								
Jamaica	Data not available								
Kenya	10.4								
Lesotho	9.2								
Malawi	21.3	*							
Mali	Data not available								
Mozambique	10.9								
Myanmar	1.6								
Namibia	Data not available								
Nigeria	11								
Pakistan	8	*							
South Africa	47.8								
South Sudan	Data not available	*							
Uganda	2.9								
Ukraine	73								
United Republic of Tanzania	4								
Viet Nam	37.9								
Zambia	15.3								
Zimbabwe	Data not available								
Russian Federation	90.4								
United States of America	76.1								

Yes

No

Data not available

Source: UNAIDS National Commitments and Policy Instrument, 2019 and 2020 (see http://lawsandpolicies.unaids.org/); SDG Indicators Global Database [Internet]. New York: United Nations Statistics Division; c2020 (https://unstats.un.org/sdgs/indicators/database/, accessed 17 April 2020). *Social protection strategy is not being implemented.







ENSURE THAT AT LEAST 30% OF ALL SERVICE DELIVERY IS COMMUNITY-LED BY 2020.

Communities play a critical role in HIV responses, serving as leaders, advocates, service providers and monitors. UN Member States recognized the role that community organizations play by making a commitment on community-led service delivery. However, progress on that commitment has proved difficult to measure, in part because community-led service delivery was not well-defined. To address this issue, civil society and governments are working together within the UNAIDS Programme Coordinating Board to produce recommendations on the use of definitions for community-led responses to HIV.



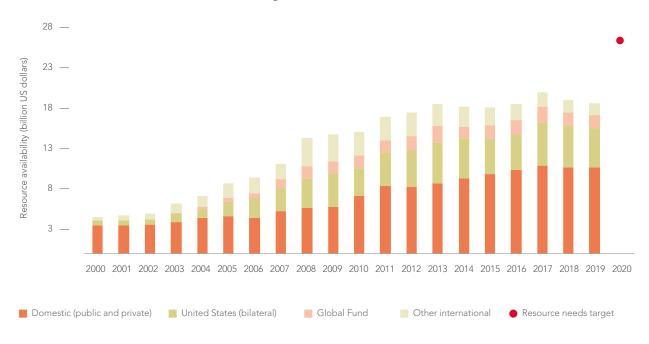
ENSURE THAT HIV INVESTMENTS INCREASE TO US\$ 26 BILLION BY 2020, INCLUDING A QUARTER FOR HIV PREVENTION AND 6% FOR SOCIAL ENABLERS.

The funding gap for HIV responses is widening. Momentum established following global agreement on the Millennium Development Goals (MDGs) in 2000 has been lost in the SDG era. Increases in resources for HIV responses in lowand middle-income countries halted in 2017, with funding decreasing by 7% between 2017 and 2019 (to US\$ 18.6 billion in constant 2016 US dollars) (Figure 2.24).² The total funding available in 2019 for HIV in these countries amounted to about 70% of the 2020 target set by the UN General Assembly.

Domestic investments in HIV responses in lowand middle-income countries have grown by 50% since 2010. This growth peaked in 2017 and then declined by 2% in the following two years (in real terms, adjusted for inflation).³ Financial support for these countries provided through the Global Fund to Fight AIDS, Tuberculosis and Malaria (Global Fund) increased by 26% between 2010 and 2017, but it then declined by 15% over the next two years, leaving a 7% total increase over the nine-year period. Bilateral funding provided to these countries by the United States Government—primarily through the United States President's Emergency Plan for AIDS Relief (PEPFAR)—increased by 50% between 2010 and 2017 before declining by 8% over the next two

FIGURE 02.24

Resource availability and key funding sources for HIV in low- and middle-income countries, 2000–2019, with 2020 target resource needs



Source: UNAIDS financial estimates, July 2020 (see http://hivfinancial.unaids.org/hivfinancialdashboards.html). Note: Constant 2016 US dollars.

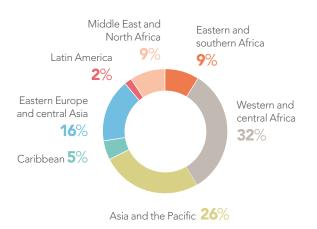
2 Resource availability estimates are presented in constant 2016 US dollars to account for inflation and thus be comparable to the target that was set by the UN General Assembly in the 2016 Political Declaration on Ending AIDS. 3 The nominal decrease (not adjusted for inflation) was 4%. years, leaving a 38% total increase since 2010 (in constant 2016 US dollars). Contributions from other international sources have declined by 50% between 2010 and 2019. These trends reflect the fact that most bilateral donors have substantially reduced their contributions to the global HIV response in recent years. The United Kingdom of Great Britain and Northern Ireland, the second largest bilateral contributor of official development assistance for HIV, decreased its bilateral funding by 30% between 2017 and 2018, and then maintained the 2018 level of funding in 2019.

Further analysis of financial resource data shows how the mix of funding sources for HIV responses in low- and middle-income countries has changed significantly since 2010. The share of domestic resources grew from 47% of total funding in 2010 to 57% in 2019 (Figure 2.26). Bilateral funding from the United States increased from 23% to 26% over the same period, funding from the Global Fund decreased from 11% to 9%, and funding from other international donors dropped from 20% of total HIV resources in 2010 to only 8% in 2019.

Over that same period (2010–2019), funding for HIV responses increased in all regions except western and central Africa, the Caribbean, and the Middle East and North Africa (see the region chapters for details).

FIGURE 02.25

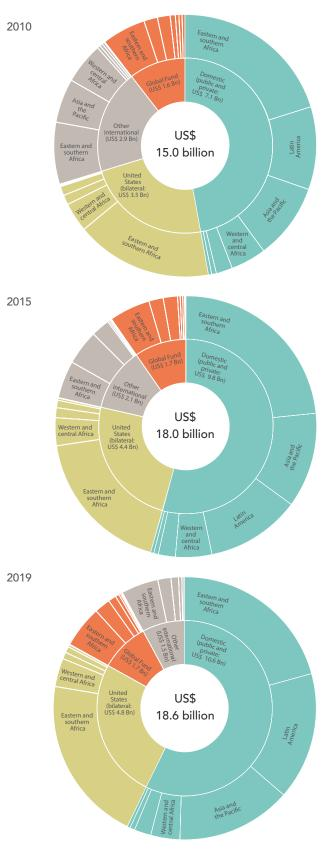
Funding gap between 2019 resources and estimated need, 2020, by region



Source: UNAIDS financial estimates, July 2020 (see http://hivfinancial.unaids.org/ hivfinancialdashboards.html).

FIGURE 2.26

Changes in the HIV funding landscape, all sources, 2010–2019



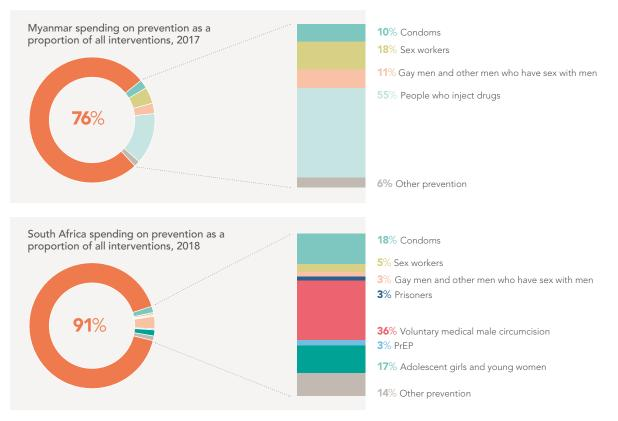
Note: All units in constant 2016 US dollars.

Source: UNAIDS financial estimates, July 2020 (see http://hivfinancial.unaids.org/ hivfinancialdashboards.html). In Latin America, where HIV responses are predominantly funded by domestic resources, total resource availability increased by 38% between 2015 and 2019. Total HIV resources available in western and central Africa, by contrast, decreased by 14% in 2015–2019, reflecting both a steep drop (59%) in funding from international sources other than the United States and the Global Fund and an 18% decline in domestic HIV investments. Global Fund and bilateral United States support became increasingly focused on sub-Saharan Africa between 2010 and 2019 (see Chapter 5 for additional analysis). The regions with the largest shares of the overall resource gap in low- and middle-income countries in 2019 were western and central Africa (32%), Asia and the Pacific (26%), and eastern Europe and central Asia (17%) (Figure 2.25).

Large shares of HIV response spending in lowand middle-income countries go to HIV testing and antiretroviral therapy. UN Member States recognized in 2016 that HIV prevention efforts required greater attention, leading to a global commitment to spend a quarter of HIV response resources on prevention. The percentage of total spending needed for evidence-informed primary HIV prevention programmes varies from country to country, depending on the number of people living with HIV in the country, the per person cost of antiretroviral therapy and other variables.⁴ In Myanmar, spending on HIV prevention that focused on populations in greatest need accounted for most of the 24% of total HIV spending that went to primary prevention in 2017 (Figure 2.27). In South Africa, the country with the most people living with HIV on treatment, spending on primary HIV prevention in 2018 was about 9% of total HIV spending. In addition, some countries continue to spend significant proportions of their HIV funding on less effective forms of HIV prevention.

FIGURE 2.27

Country spending on prevention interventions as a proportion of total spending on HIV interventions, 2017 and 2018



Note: Interventions included only when greater than 1% of prevention spending Source: Country reports to UNAIDS; UNAIDS Global AIDS Monitoring, 2019–2020 (see https://aidsinfo.unaids.org/).

4 Priority primary HIV prevention interventions are: (i) combination prevention for adolescent girls and young women and their male partners in high-prevalence locations, mainly in sub-Saharan Africa; (ii) combination prevention programmes for all key populations; (iii) strengthened national condom and related behaviour change programme (iv) voluntary medical male circumcision; and (v) PrEP. See: HIV prevention road map 2020: accelerating HIV prevention to reduce new infections by 75%. Geneva: UNAIDS;

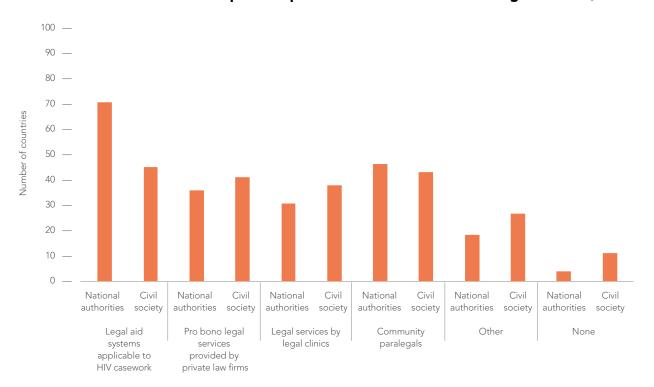




EMPOWER PEOPLE LIVING WITH, AT RISK OF AND AFFECTED BY HIV TO KNOW THEIR RIGHTS AND TO ACCESS JUSTICE AND LEGAL SERVICES TO PREVENT AND CHALLENGE VIOLATIONS OF HUMAN RIGHTS.

Effective HIV responses require legal, policy and social environments that empower people living with HIV, those at higher risk of HIV infection and others affected by the epidemic to claim their rights and receive redress when those rights are violated.

National authorities from 90 countries reported to UNAIDS in 2019 on whether various rights protection mechanisms were in place. Most (69) reported the existence of legal aid systems applicable to HIV casework, while half (45) reported the availability of community paralegals. Much less commonly reported were pro bono legal services provided by private law firms (35) and legal services provided by legal clinics (30). Civil society representatives were less likely to report the existence of legal aid systems applicable to HIV casework, but they were more likely to report the existence of pro bono legal services and legal services provided by legal clinics (Figure 2.28).

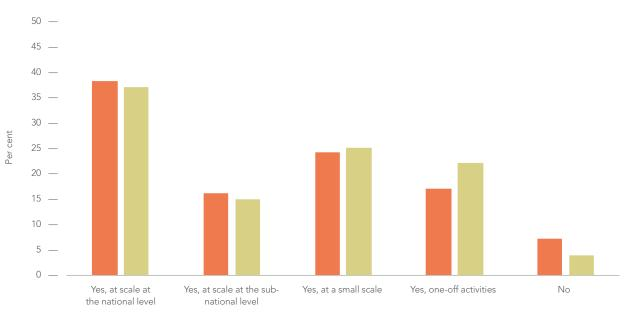


Countries with mechanisms in place to promote access to affordable legal services, 2019

Source: UNAIDS National Commitments and Policy Instrument, 2019 (see http://lawsandpolicies.unaids.org/). Note: Data correspond to reporting by national authorities from 90 countries and by civil society representatives from 89 countries. The National Commitments and Policy Instrument consists of two parts, the first completed by national authorities and the second by civil society and other nongovernmental partners engaged in the national response.

FIGURE 2.29

Countries with training and/or capacity-building programmes for people living with HIV and key populations on their rights in the context of HIV, 2019



National authorities Civil society

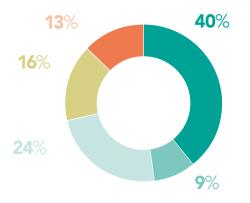
Source: UNAIDS National Commitments and Policy Instrument, 2019 (see http://lawsandpolicies.unaids.org/).

Reports from national authorities and civil society representatives were similar regarding whether training programmes for people living with HIV and key populations on their rights in the context of HIV were available in 2019, and at what level and scale (Figure 2.29). Country reporting to UNAIDS in 2019 show that training programmes on human rights and non-discrimination legal frameworks applicable to HIV are operating at scale at the national level for police and other law enforcement personnel in 40 out 102 reporting countries, for members of the judiciary in 36 out of 100 reporting countries, and for lawmakers and parliamentarians in 30 out of 97 reporting countries (Figure 2.30). Reporting from national authorities and civil society representatives suggests that complaints procedures and systems to protect patient confidentiality and privacy in health-care settings are often in place, but that barriers to accessing these mechanisms are common. This includes limited awareness or knowledge of how to use these mechanisms, poor functionality of the mechanisms, cost constraints and a lack of HIVsensitive approaches (Figure 2.31).

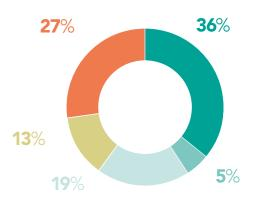
FIGURE 2.30

Countries with training programmes on human rights and non-discrimination legal frameworks as applicable to HIV, 2019

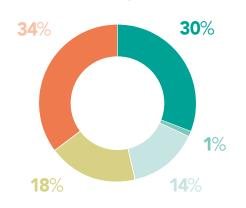
Police and other law enforcement personnel (n = 102)



Members of the judiciary (n = 100)



Elected officials (lawmakers/parliamentarians) (n = 97)

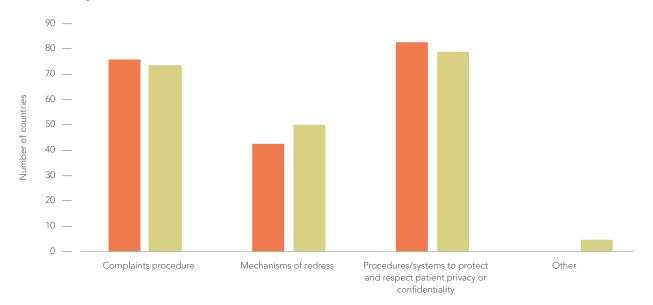


Yes, at scale at the national level
Yes, at scale at the subnational level
Yes, at a small scale
Yes, one-off activities
No

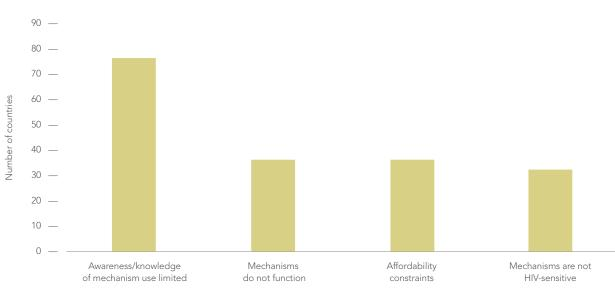
Source: UNAIDS National Commitments and Policy Instrument, 2019 (see http://lawsandpolicies.unaids.org/).

Countries with accountability mechanisms on discrimination and human rights violations in health-care settings and barriers to accessing these mechanisms, global, 2019





Barriers to access



National authorities

Civil society

Source: UNAIDS National Commitments and Policy Instrument, 2019 (see http://lawsandpolicies.unaids.org/). Note: The National Commitments and Policy Instrument consists of two parts, the first completed by national authorities and the second by civil society and other nongovernmental partners engaged in the national response.



COMMIT TO TAKING AIDS OUT OF ISOLATION THROUGH PEOPLE-CENTRED SYSTEMS TO IMPROVE UNIVERSAL HEALTH COVERAGE, INCLUDING TREATMENT FOR TUBERCULOSIS, CERVICAL CANCER AND HEPATITIS B AND C.

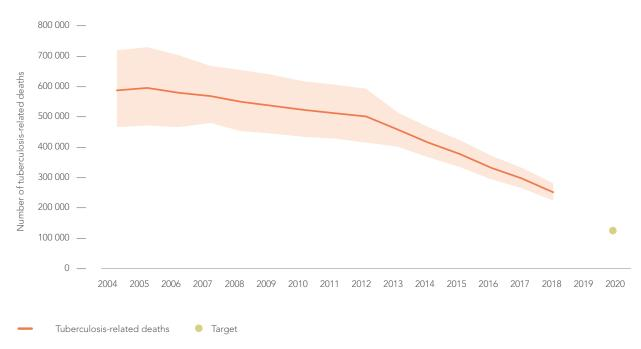
The risk of developing tuberculosis is 19 times higher (range, 15–22) for a person living with HIV than the rest of the world population. And tuberculosis remains the single largest cause of premature death among people living with HIV (6).

Scale-up of antiretroviral therapy and improvements in the integrated delivery of HIV and tuberculosis services has reduced tuberculosisrelated deaths among people living with HIV by 58% globally, from a 2005 peak of 590 000 [470 000–730 000] to 250 000 [220 000–280 000] in 2018 (Figure 2.32). Among the 135 countries that reported data to UNAIDS and the World Health Organization (WHO) in 2019, 47.5% of the estimated 862 000 [776 000–952 000] people living with HIV who developed tuberculosis (incident cases) received treatment for both HIV and tuberculosis.

Since 2010, tuberculosis-related deaths among people living with HIV have declined in all 10 countries that account for the majority of such deaths: the Democratic Republic of the Congo (33% decline), India (84% decline), Kenya (69% decline), Malawi (56% decline), Mozambique (49% decline), Nigeria (39% decline), South Africa (52% decline), Uganda (14% decline), the United Republic of Tanzania (60% decline) and Zambia (8% decline).

FIGURE 2.32

Number of tuberculosis-related deaths among people living with HIV, global, 2004–2018 and 2020 target



Source: Global tuberculosis report. Geneva: WHO; 2019.

The tuberculosis testing gap among people living with HIV is narrowing (Figure 2.33). However, the 477 461 tuberculosis cases among people living with HIV that were notified in 2018 represented just 56% of the estimated number of incident tuberculosis cases among people living with HIV that year. Among people living with HIV who were notified tuberculosis cases, 86% were accessing antiretroviral therapy in 2018.

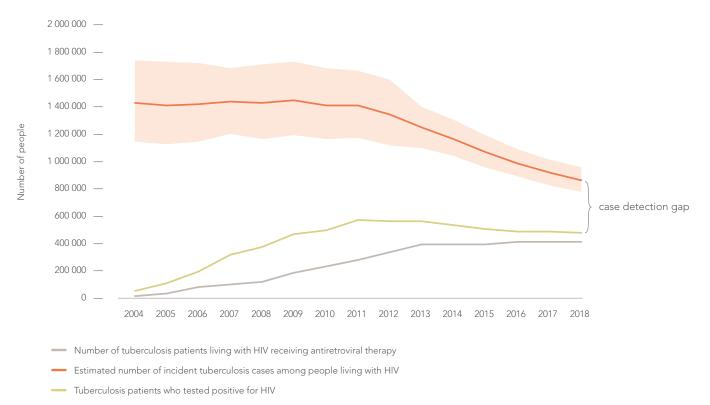
Additional information on the integration of HIV and tuberculosis responses, including the provision of preventive treatment for tuberculosis among people living with HIV, can be found in Chapter 5.

Hepatitis C coinfection with HIV is reported across all key populations at higher risk of HIV, especially among people who inject drugs. This is due to the ease with which both viruses are spread through the sharing of non-sterile drug preparation and injecting equipment (Figure 2.34). Additional information on the integration of HIV and viral hepatitis responses can be found in Chapter 5. Cervical cancer is the most common cancer among women living with HIV, and the likelihood of a woman living with HIV developing invasive cervical cancer is up to five times greater than for a woman who is not living with HIV (7). Almost all cases of cervical cancer are caused by human papillomavirus (HPV), a common but preventable infection that women living with HIV have a higher risk of acquiring, with the risk increasing when CD4 count is lower (8). Data and analysis on efforts to expand HPV vaccination can be found in Chapter 5.

Most countries with high rates of cervical cancer are in sub-Saharan Africa. Cervical screening programmes are slowly building in high-burden countries, with a total of 11 countries in sub-Saharan Africa reporting having either opportunistic or organized population-based screening programmes for cervical cancer in 2019. The estimated coverage of cervical cancer screening programmes in the 11 countries varies, from less than 10% in Ethiopia, Guinea and Madagascar to 50–70% in Mozambique and South Africa (Table 2.3).

FIGURE 2.33

Number of notified new and relapse tuberculosis cases known to be HIV-positive, number of HIVpositive tuberculosis patients receiving antiretroviral therapy, and estimated number of incident tuberculosis cases among people living with HIV, 2004–2018



Source: UNAIDS Global AIDS Monitoring, 2019 (see https://aidsinfo.unaids.org/); Global tuberculosis report. Geneva: WHO; 2019.

100 — 90 — 80 — 70 — 2 60 — Per cent 50 — 40 — 30 — 20 — 10 — 0 — Men who Women who Sex workers Gay men and Transgender Prisoners inject drugs inject drugs (n = 18) other men who have people (n = 6) (n = 20) (n = 12) sex with men (n = 4) (n = 23)

Distribution of coinfection with hepatitis C and HIV, by key population, countries with available data, 2016-2019

Source: UNAIDS Global AIDS Monitoring, 2020 (see https://aidsinfo.unaids.org/).

TABLE 2.3

Sub-Saharan African countries reporting a cervical cancer screening programme, its characteristics and estimated coverage, 2019


Estimated coverage	Country	Type of screening	Most widely used screening method	
50–70%	Mozambique	Opportunistic screening	Visual inspection ¹	
	South Africa	Opportunistic screening	PAP smear	
10–50%	Burkina Faso	Organized population-based screening	Visual inspection ¹	
	Côte d'Ivoire	Opportunistic screening	Visual inspection ¹	
	Djibouti	Organized population-based screening	PAP smear	
	Kenya	Opportunistic screening	HPV test	
	Malawi	Organized population-based screening	Visual inspection ¹	
	Senegal	Opportunistic screening	Visual inspection ¹	
<10%	Ethiopia	Opportunistic screening	Visual inspection ¹	
	Guinea	Opportunistic screening	Visual inspection ¹	
	Madagascar	Opportunistic screening	Visual inspection ¹	

Source: Coverage of national cervical cancer screening program (%). In: The Global Health Observatory [database]. Geneva: WHO; c2020 (https://www.who.int/data/gho/data/indicators/ indicator-details/GHO/coverage-of-national-cervical-cancer-screening-program-(-), accessed 2 June 2020). ¹ Visual inspection with acetic acid.

¹ Visual inspection with acetic acid. Note on coverage estimation methodology: WHO coverage recommendation is cervical cancer screening for all women over 30 years. Official country response to the WHO NCD Country Capacity Survey. Countries that indicated they had a national cervical cancer screening programme were asked to indicate its coverage: "less than 10%," "10% to 50%," "more than 50% but less than 70%" or "70% or more." Note on type of screening: Organized screening programmes are preferred to an ad-hoc, opportunistic approach to achieve high screening coverage.

References

- 1. Galarraga O, Wamai RG, Sosa-Rubí SG, Mugo MG, Contreras-Loya D, Bautista-Arrodondo S et al. HIV prevention costs and their predictors: evidence from the ORPHEA Project in Kenya. Health Policy Plan. 2017;32(10):1407-16.
- 2. Kahn JG, Marseille E, Auvert B. Cost-effectiveness of male circumcision for HIV prevention in a South African setting. PLoS Med. 2006;3(12):e517.
- Borgdorff MW, Kwaro D, Obor D, Otieno G, Kamire V, Odongo F et al. HIV incidence in western Kenya during scaleup of antiretroviral therapy and voluntary medical male circumcision: a population-based cohort analysis. Lancet HIV. 2018;5(5):e241-e249.
- 4. World social protection report 2017–19: universal social protection to achieve the Sustainable Development Goals. Geneva: ILO; 2017.
- 5. SDG Indicators Global Database [Internet]. New York: United Nations Statistics Division; c2020 (https://unstats.un.org/sdgs/indicators/database/, accessed 17 April 2020).
- 6. Global tuberculosis report. Geneva: World Health Organization; 2019.
- 7. Denslow SA, Rositch AF, Firnhaber C, Ting J, Smith JS. Incidence and progression of cervical lesions in women with HIV: a systematic global review. Int J STD AIDS. 2014;25:163-77.
- 8. Liu G, Sharma M, Tan N, Barnabas R. HIV-positive women have higher risk of HPV infection, precancerous lesions, and cervical cancer: a systematic review and meta-analysis. AIDS. 2018 Mar 27;32(6):795-808.



SYNERGIES BETWEEN PANDEMIC RESPONSES

SYNERGIES BETWEEN PANDEMIC RESPONSES

DATA POINTS

A SIX-MONTH DISRUPTION IN HIV TREATMENT WOULD CAUSE MORE THAN

500 000 EXTRA

DEATHS FROM AIDS-RELATED ILLNESSES IN SUB-SAHARAN AFRICA

THE GLOBAL FUND TO FIGHT AIDS, TUBERCULOSIS AND MALARIA HAS MADE UP TO

US\$1 BILLION

AVAILABLE TO HELP COUNTRIES FIGHT COVID-19

AT LEAST 101 COUNTRIES

HAVE NATIONAL POLICIES FOR DISPENSING A THREE-MONTH SUPPLY OF MEDICINE FOR PEOPLE WHO ARE STABLE ON ANTIRETROVIRAL THERAPY, AND ANOTHER 14 COUNTRIES DISPENSE A SIX-MONTH SUPPLY FOR STABLE PATIENTS

IF CURRENT MULTIMONTH DISPENSING POLICIES ARE FULLY IMPLEMENTED, AN

ESTIMATED 28%

REDUCTION IN CLINIC VISITS COULD BE ACHIEVED

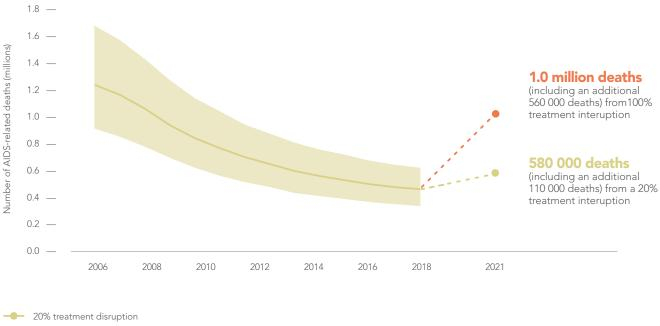
he COVID-19 pandemic is affecting the lives and livelihoods of people everywhere, but the impact is especially severe among people who are socioeconomically disadvantaged and marginalized, and among people with underlying medical conditions (1, 2). As the coronavirus spreads in countries in sub-Saharan Africa with high HIV prevalence, there is evidence that people living with HIV and people with active tuberculosis are both at higher risk of COVIDrelated morbidity and mortality (3).

People living with HIV and people at higher risk of HIV infection are also facing life-threatening disruptions to health and HIV services as COVID-19 cases overwhelm health system capacities and lockdowns limit movement and strain economies. Voluntary medical male circumcision, condom production and distribution, pre-exposure prophylaxis (PrEP), HIV testing and treatment, and other programmes have all been negatively affected.

Recent modelling has estimated that a six-month disruption of antiretroviral therapy could lead to more than 500 000 [471 000–673 000] additional deaths from AIDS-related illnesses (including tuberculosis) in sub-Saharan Africa in 2020–2021 (Figure 3.1) (4). If services to prevent mother-to-child HIV transmission were similarly halted for six months, the estimated increases in new child infections would more than double in Malawi, Uganda and Zimbabwe, and increase by 83% in Mozambique (5).

AS COUNTRIES MOBILIZE AGAINST COVID-19 THEY ARE TAPPING INTO EXPERIENCE AND INVESTMENTS FROM THE HIV RESPONSE, LEVERAGING SYSTEMS AND APPLYING LESSONS LEARNED—LESSONS THAT STRESS THE IMPORTANCE OF POLITICAL LEADERSHIP, COMMUNITY ENGAGEMENT, RIGHTS-BASED AND MULTISECTORAL APPROACHES, AND GUIDING ACTIONS WITH EVIDENCE.

FIGURE 3.1



The impact of six months of varying levels of treatment interruption on AIDS-related deaths, sub-Saharan Africa, 2020-2021

100% treatment disruption

Sources: UNAIDS epidemiological estimates, 2019. Projected estimated AIDS-related deaths and child new HIV infections were derived from mathematical modelling by five research groups exploring disruptions of HIV prevention and treatment services over periods of three and six months and their effect on HIV mortality and incidence in sub-Saharan Africa. For the 100% disruption: pre-print manuscript available at: Jewell B, Mudimu E, Stover J, Kelly SL, Phillips A, Smith JA et al. for the HIV Modelling Consortium. Potential effects of disruption to HIV programmes in sub-Saharan Africa caused by COVID-19: results from multiple models. Manuscript before publication. https://doi.org/10.6084/m9.figshare.12279914.v1. The 20% disruption projection was produced by Britta L Jewell; Department of Infectious Disease Epidemiology, Imperial College London; Edinah Mudimu, Department of Decision Sciences, University of South Africa; John Stover Avenir Health; Debra ten Brink, Burnet Institute; Andrew N Phillips, Institute for Global Health, University College London; 25 June 2020.

A six-month total disruption in these services is an extreme scenario, but HIV service disruptions caused by lockdowns and the huge additional burden that COVID-19 has placed on health systems are very real. In the weeks prior to a partial lockdown in Zambia, for instance, a project funded by the United States President's Emergency Plan for AIDS Relief (PEPFAR) that is providing antiretroviral therapy to almost 46 000 people living with HIV near military installations took special measures aimed at maintaining HIV testing and treatment services (6). This included strengthening the clinics' patient communications approaches and safeguarding the logistics and supply chains for HIV medicines and test kits. As the partial lockdown began, the project nonetheless experienced steep drops in the number of HIV diagnoses, the number of people starting HIV treatment and the number of people living with HIV who were receiving their medications (Figure 3.2). The adjustments made before and during lockdown ultimately paid off, and services

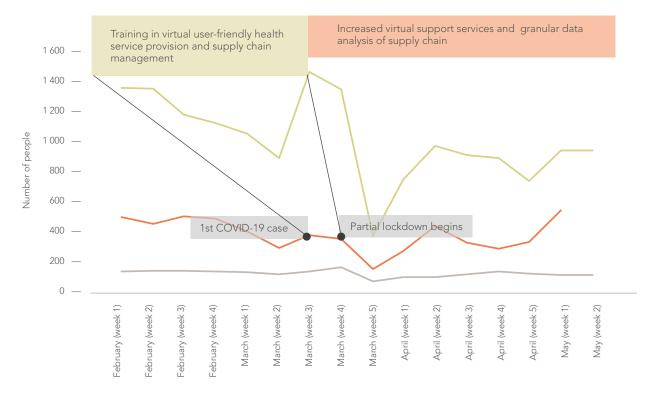
rebounded within a few weeks. However, they did not quite reach pre-crisis levels (6).

Similar scenarios playing out across countries and regions could see the global HIV response fall further behind on its 2020 commitments. For instance, if the COVID-19 pandemic interrupts antiretroviral therapy for 20% of people living with HIV for six months, it would result in more than 110 000 additional AIDS-related deaths (7).

HIV and other critical health services must be maintained as communities, cities and countries respond to this new pandemic. Countries around the world are accelerating HIV response innovations to minimize disruptions. At the same time, they are tapping into experience and investments from the HIV response, leveraging systems and applying lessons learned—lessons that stress the importance of political leadership, community engagement, rights-based and multisectoral approaches, and guiding actions with evidence.

FIGURE 3.2

HIV testing and treatment services during COVID-19-related lockdown, Zambia Defence Forces Prevention, Care and Treatment project, February to May 2020



- --- Number of individuals who received HIV tests and their test results
- Number of clients who were dispensed six months of HIV treatment
- Number testing positive for HIV

Source: US/DHAPP Zambia Defense Forces Prevention, Care and Treatment (ZDFPCT) project, led by FHI 360, May 2020 Note: Population is from the military base catchment area



Leveraging HIV leadership and lessons against a new pandemic threat

As countries grapple with a growing COVID-19 pandemic, the leadership, resources and infrastructure of HIV responses are being mobilized to meet the challenge. Veterans of national HIV responses have emerged as COVID-19 response coordinators in dozens of countries. In South Africa, a global leader in HIV prevention research is heading the medical advisory committee for the COVID-19 response, while the director of the national AIDS coordinating body is helping to coordinate the response (8). In the United States of America, key leaders of the national COVID-19 response include the head of the PEPFAR programme and the director of the United States government agency that drove development of antiretroviral therapy. National AIDS directors or coordinators

in countries such as Angola, Brazil, China, the Democratic Republic of the Congo, Ethiopia, Guatemala, Guinea, the Islamic Republic of Iran, Kenya, Malawi, Mexico, Nigeria, Viet Nam and Zambia are serving as members of national planning and decision-making bodies for national COVID-19 responses (8).

International HIV partnerships have also been mobilized against COVID-19. The International AIDS Society, convener of the largest HIV-related international scientific conferences for nearly 40 years, is hosting a virtual international COVID-19 conference to share the latest scientific findings on the pandemic at this critical, early moment in the response. Unitaid, a multilateral, market-shaping organization created by five national governments



in response to the global HIV epidemic, is actively engaged in international efforts to ensure ready access to COVID-19 vaccines, diagnostics and treatments. The Global Fund to Fight AIDS, Tuberculosis and Malaria (the Global Fund) has made up to US\$ 1 billion available to help countries fight COVID-19.

Community leadership and engagement

The leadership and engagement of communities remain central features of the HIV response. Local, national, regional and international community organizations contributing to HIV responses have quickly brought their energy and experience to the COVID-19 response. Civil society groups are leading efforts to ensure that COVID responses are rights-based and gender-sensitive, and that they do not prejudice marginalized communities, such as lesbian, gay, bisexual, transgender and intersex (LGBTI) people (see Chapter 3 for details). Communities are also stepping forward to lead local COVID-19 responses, challenging misinformation and stigmatization, delivering essential supplies to the vulnerable and organizing local support systems (9).

By empowering and partnering with communities, responses can achieve a reach, impact and equity that government facilities could never realize on their own. According to a recent survey of 160 civil society organizations by the Civil Society Institute for HIV and Health West and Central Africa, a majority (72%) of HIV-focused organizations are already working to raise COVID-19 awareness in the general population, even though little or no funding has been made available for their efforts. In New York City, the HIV nongovernmental organization Housing Works, which helped pioneer a model of people-centred, supportive housing for homeless people living with HIV, opened two shelters specifically for homeless people who have tested positive for COVID-19 (10). In Burkina Faso, community-based HIV organizations are engaged in the COVID-19 response, using differentiated approaches to mobilize communities, follow contacts of people with confirmed COVID-19 diagnoses and reengage individuals who have been lost to followup (8).

Laboratory and strategic information systems

The expertise, analytical capacity, and surveillance and monitoring systems developed through HIV funding have great potential to support COVID-19 responses. Indeed, this is already occurring in some countries, such as Argentina, where the national HIV programme's coordinator of monitoring and research has been assigned to the country's COVID-19 epidemiology committee.

COVID-19 responses are also immediately benefiting from laboratory systems that have been vastly expanded and improved as a result of HIV investments. For example, GeneXpert machines procured through HIV and tuberculosis programmes are being mobilized for COVID-19 testing. In 2018, PEPFAR provided US\$ 141 million in support to laboratory systems in HIVaffected countries, primarily in sub-Saharan Africa (11). The World Health Organization (WHO) has established three consortia to address global market shortages in critical supplies required for the global COVID-19 response, especially in lowand middle-income countries with severely limited resources (12). The African Union and the Africa Centres for Disease Control and Prevention's new PACT (Partnership to Accelerate COVID-19 Testing in Africa) is working with UNAIDS to leverage the community links and sentinel surveillance sites of the HIV response to support diagnosis and contract tracing for COVID-19 on the continent (13).

Adapting HIV services during the COVID-19 pandemic

Amid the upheaval associated with the COVID-19 pandemic, people-centred approaches pioneered by HIV programmes are demonstrating their ability to reach people with services, and they are being adopted more widely.

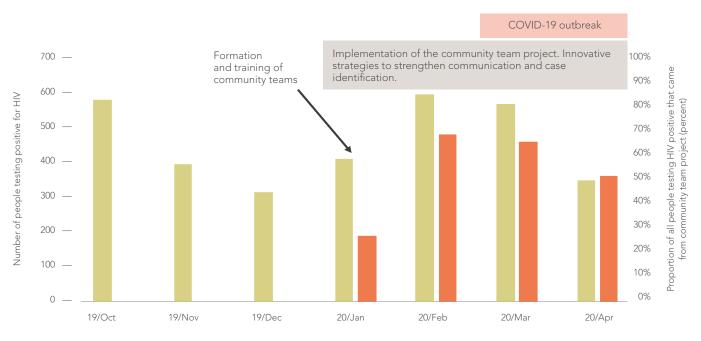
HIV service delivery models that emphasize client autonomy and self-care—and that minimize physical contact with health facilities—are critical during a time when health facilities need to manage the influx of COVID-19 patients, while at the same time maintaining vital health services without putting other clients at risk of COVID-19 infection.

HIV self-testing, which empowers people to choose for themselves the circumstances in which they take an HIV test, has the advantage of decongesting health facilities and increasing access to HIV testing to populations at higher risk of HIV infection. Burundi, Eswatini, Guatemala and Myanmar are among the countries that have reported expanding HIV self-testing during the COVID-19 pandemic (8).

In Poland, mandatory stay-at-home orders grounded efforts to expand HIV testing, and all voluntary counselling and testing sites in the country were closed in April 2020. Project Test, part of a nationwide preventive campaign by the Foundation for Social Education, reacted by adding a new service—HIV counselling by phone, followed by mail delivery of a free-of-charge HIV testing kit (14). The new service garnered media attention and public interest, and during six weeks of the lockdown, the Foundation distributed 600 tests, more than half of which were ordered by women. This represented a big change from normal voluntary counselling, where women in Poland account for only one in six HIV tests (14). Fifty-three per cent of mail order HIV selftesting clients were also first-time testers (14). The Foundation has decided to continue the service after the end of the lockdown.

FIGURE 3.3

HIV testing during the COVID-19 outbreak and the increased role of community antiretroviral management teams, Cross River State, Nigeria, October 2019 to April 2020



People testing positive for HIV (total)

- People testing positive for HIV (community antiretroviral management teams)

Proportion of positive tests through community antiretroviral management teams

Source: USAID/PEPFAR Strengthening Integrated Delivery of HIV/AIDS Services (SIDHAS) project, led by FHI 360, May 2020

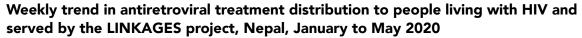
Community-based services are also growing in importance. In Nigeria's Cross River State, for example, improved HIV case-finding methods were introduced shortly before the COVID-19 pandemic reached the country. Community treatment management teams-composed of a clinician, pharmacist, lab scientist, and case managers and data entry clerks—were put in place in early 2020. Strategies used by the teams include index testing, geographic mapping of hotspots and targeted testing in areas of the community with a potentially high number of recent HIV infections. During daily reviews, high-performing teams share the strategies that gave them better results, and poor performing teams share the challenges they experienced and get real-time guidance (15).

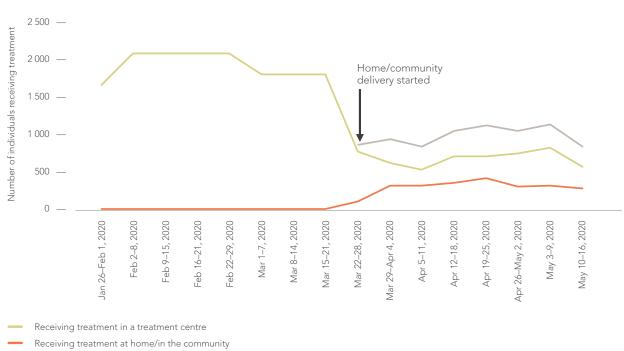
In their first month of operations, these teams were involved in 41% of HIV diagnoses recorded at PEPFAR-supported treatment sites. This rose to 71% of HIV diagnoses in February 2020 and a near doubling of total diagnoses since December 2019. As the COVID-19 pandemic advanced and lockdown measures were put in place, the teams' share of HIV diagnoses rose to 92% within an overall reduction in case-finding (Figure 3.3) (15).

A community pharmacy model has also been introduced in Nigeria. About 15 000 people living with HIV are collecting their antiretroviral medicines at 320 pharmacies that have enrolled in the project. When appropriate, the pharmacies also refer clients to hub facilities for clinical assessment or viral load tests. The project has achieved an 88% retention rate and reduced attendance at nearby hospitals by up to half (8).

The adaptation and broadening of differentiated, community-based HIV services in the face of challenges related to COVID-19 has also been achieved in Sierra Leone. The West African country's emergency preparedness plan for COVID-19 uses networks of service providers, community health workers and peer supporters to maintain HIV services, limit the burden on clinics and hospitals, and reduce exposure to the new coronavirus (*16*). A special service package was developed that provides for the home delivery of multimonth supplies of medicines,

FIGURE 3.4





Total number receiving treatment during COVID-19-related lockdown

Source: LINKAGES Nepal project. Data provided by Rose Wilcher via email, 25 May 2020.

fast-tracked pick-up at health facilities, and home collection of blood samples for viral load testing and early infant diagnosis. Treatment adherence counselling is done by telephone. Volunteers from communities of people living with HIV are also supporting district health management teams to deliver antiretroviral medicines and provide tuberculosis, malaria and nutrition services (16).

Home deliveries of HIV self-test kits, antiretroviral medicines and other essential medications during the COVID-19 lockdowns have also become increasingly common in other regions. In remote communities in the Republic of Moldova, for example, nongovernmental organizations have been delivering antiretroviral medicines to the homes of about 800 people living with HIV and 100 people who are using PrEP (*17*).

In Nepal, the USAID- and PEPFAR-supported LINKAGES project arranged with local hospitals, community organizations and people living with HIV for antiretroviral medicines to be delivered directly to homes or collected at local drop-off points. By mid-April 2020, as lockdown measures greatly reduced the number of people living with HIV visiting the antiretroviral therapy centre, an average of more than 30% of people served by the project were receiving home deliveries of their medicines (Figure 3.4). Multimonth dispensing of antiretrovirals contributed to an overall drop in the number of medicine pick-ups (*18*).

Lockdowns and physical distancing requirements have also forced a shift from in-person activities to virtual ones. Countries in sub-Saharan Africa, Asia and the Pacific, and the Caribbean have shifted community-based peer support services to social media and messenger apps (8).¹ In Nepal, for example, treatment adherence support and case management moved online after the lockdown, with peer navigators using phone calls and social media to contact individuals. By May 2020, more than 1100 people living with HIV in Nepal were receiving treatment adherence support via LINKAGES-supported social media apps. Social media platforms also are being used in the country to provide information about COVID-19, perform risk assessments, and arrange consultations and referrals (18).

CAMBODIAN PEER COUNSELLORS HELP MAINTAIN HIV TREATMENT DURING THE COVID-19 CRISIS

The chairs in the HIV clinic waiting room at the Khmer–Soviet Friendship Hospital in the Cambodian capital, Phnom Penh, have been carefully placed a few metres apart from each other. The patients sitting in them wear face masks to prevent the spread of COVID-19. Behind a small reception desk are a group of women living with HIV who are part of the clinic's essential staff—members of the Antiretroviral Users Association (AUA) who provide counselling, treatment literacy and support to people living with HIV.

Theary So is an AUA counsellor who has been living with HIV for 15 years. "I provide counselling services every day," she says. "I did not stop coming to work even though I am scared that I might get infected with COVID-19."

The Khmer–Soviet Friendship Hospital was the first HIV treatment site in Cambodia. Many years later, it is serving as the national COVID-19 centre, the country's flagship facility fighting the new pandemic. Theary's family worries about her continuing to work during the COVID-19 pandemic, but she soldiers on. "They all tell me to stop working in the antiretroviral therapy clinic. My children beg me to come home early."

She takes precautions—including the use of face masks, gloves and alcohol sanitizer—to ensure she neither acquires nor transmits the new coronavirus to her patients, her family and her neighbours. That level of vigilance has helped Cambodia largely contain the spread of COVID-19: in early June 2020, there were 126 confirmed cases in the country and zero deaths.

CHAMPION PROFILE



Theary So provides group counselling on treatment adherence to people living with HIV at the Khmer–Soviet Friendship Hospital in Phnom Penh, Cambodia.

Turning a crisis into an opportunity for multimonth dispensing of HIV medicines

Crises are accelerators of innovation, and the COVID-19 crisis has accelerated a multitude of innovations as individuals, families, organizations and societies adapt to the new realities of physical distancing and lockdown. HIV responses at the community, country and global level are no exception: more and more countries are shifting to multimonth prescription and dispensing of antiretroviral drugs so that people living with HIV are assured of uninterrupted supplies of their medications during the COVID-19 pandemic.

People-centred and differentiated approaches such as multimonth dispensing put people in charge of their HIV treatment, make health systems more adaptable and responsive, reduce the strain on standard health facilities, and free up those resources for other priorities. Multimonth dispensing does away with a patient's need for frequent, costly and time-consuming clinic visits that are strictly to collect antiretroviral medications. It also reduces the workload of health-care facilities, and in the context of the COVID-19 crisis, it reduces the chances of acquiring the new coronavirus for both health-care workers and patients.

Early adopters of multimonth dispensing have been better placed to avoid serious disruptions to their HIV treatment services during the COVID-19 pandemic. Zimbabwe introduced a multimonth dispensing policy in 2017, and by early 2020, 80% of people on HIV treatment were receiving threemonth supplies of antiretroviral medicines, thus reducing their need for routine clinic visits (8, 19). A rapid needs assessment survey among people living with HIV on treatment that was conducted just after the start of the lockdown by UNAIDS, the Zimbabwe National Network of People Living with HIV and the National AIDS Council found relatively high proportions of people living with HIV who had at least three months of stock of their medicines, and that 74% of respondents had more than one month of stock (8). Importantly, Zimbabwe built a solid buffer against antiretroviral medicines stockouts by maintaining at least eight months of stock for first-line antiretroviral medicines.

WHO first recommended multimonth dispensing in 2016 as part of differentiated service delivery and decentralization. Many countries have since adopted multimonth dispensing policies: among 101 countries that reported data to WHO in early 2020, 63 had national policies for three-month prescription and dispensing of antiretroviral medicines, and another 14 countries had policies allowing for the dispensing of a six-month supply for stable patients (Figure 3.5).

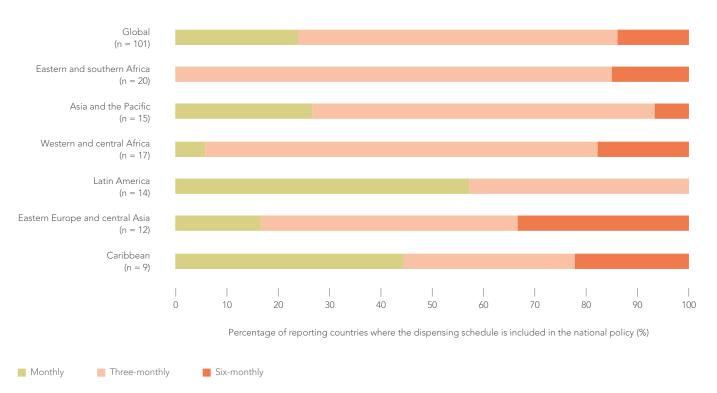
However, implementation of multimonth dispensing has lagged behind the passage of policies, often due to challenges in adapting procurement and supply chain management systems. Reports from UNAIDS country offices suggest that many people living with HIV in eastern and southern Africa receive only one or two months worth of supplies, despite the existence of three- or six-month policies (8). The prospect of overwhelmed health facilities due to the COVID-19 pandemic has compelled many countries to accelerate the implementation of their multimonth dispensing policies (8).

Malawi has had a six-month dispensing policy since early 2019 for specified categories of people receiving antiretroviral therapy. It relaxed those eligibility criteria in April 2020 as part of its COVID-19 response, and by early June 2020, the majority of people on HIV treatment in Malawi were eligible for six-month prescriptions, while pregnant and lactating women were receiving three-month prescriptions (8). Zambia also stuck with an existing multimonth dispensing policy, which calls for six-month prescriptions for adults who are stable on treatment and three-month prescriptions for those who require additional assistance. Adherence counseling is also being provided by telephone or text messaging, a practice that is being widely adopted in other countries.

In Thailand, dispensing for three to six months of antiretroviral medicines was added to national treatment guidelines in 2017 as part of differentiated care services for HIV treatment. Among participating hospitals that provide antiretroviral therapy to 70% of all Thais living with HIV through the health insurance coverage of the National Health Security Office (NHSO), adoption of multimonth dispensing was initially slow. The COVID-19 pandemic, however, has accelerated

FIGURE 3.5

Distribution of countries by national policy on the dispensing schedule of antiretroviral medicine refills, and proportion of the global number of people on treatment, by region, 2019



Source: 2020 WHO policy data

Note: For each country, the maximum possible monthly dispensing schedule is reported. The western and central Europe and North America region, which accounts for 7% of the global total of people on HIV treatment, is not included. The Middle East and North Africa region, which accounts for <0.5% of the global total of people on HIV treatment, is not included.

multimonth dispensing to stable antiretroviral therapy patients. The postal service is being used to mail medications to patients both within and outside of Thailand, and people living with HIV are acting as volunteer outreach workers, supporting hospitals by bringing antiretroviral medicines closer to the homes of patients.

These efforts are having an impact. A May 2020 study conducted in 30 Thai hospitals found that over a 12-week period, 85% of stable patients benefited from multimonth dispensing (20). National coverage of multimonth dispensing increased to 40% of all people living with HIV who are on treatment, and planning is underway to expand it through Thailand's universal health coverage scheme in order to allow the prescription of a six-month supply of antiretroviral medicines for all eligible people living with HIV (21, 22).

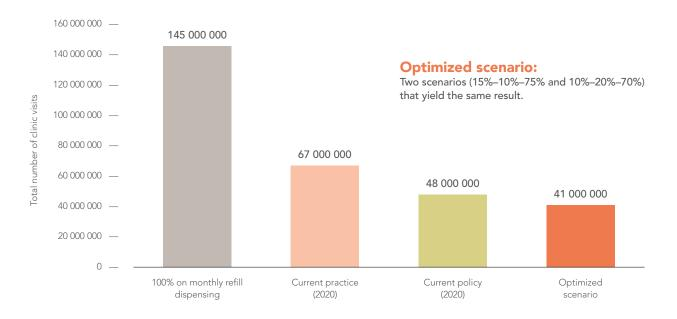
Viet Nam has sped up the countrywide implementation of multimonth dispensing for

all HIV-related drugs, including antiretroviral medicines and those for the prevention and treatment of tuberculosis and other opportunistic infections. As of May 2020, about 30% of people on HIV treatment were receiving a three-month supply of medicines through multimonth dispensing, up from 10% in January 2020 (8).

Belarus, the Dominican Republic, Ethiopia, Mozambique, Papua New Guinea and South Africa are among the countries that have at least temporarily adopted more liberal dispensing policies for people who are stable on HIV treatment (8). For instance, as South Africa's health system worked to decongest health facilities in the face of rapidly rising COVID-19 cases, the Department of Health's Central Chronic Medicines Dispensing and Distribution programme decided in late May 2020 to provide automatic six- and 12-month extensions of antiretroviral medicine prescriptions, with the timeframe of the extension depending on the date of the prescription. This policy change,

FIGURE 3.6

Comparison of different antiretroviral dispensing policies on the total number of visits to a health facility for people on HIV treatment, selected countries, 2020



Current practice: The number of visits, as per current dispensing practice.

Current practice: The number of visits, as per current dispersing practice. Current policy: The number of visits that would be possible if dispensing practice was fully coherent with policy. Optimized scenario: The number of visits in a hypothetical scenario of 15% of people on treatment with one-month refills, 10% with three-month refills and 75% with six-month refills. This number of visits was the same as a scenario where 10% of people on treatment have one-month refills, 20% have three-month refills and 70% have sixnonth refills. 100% on monthly refill dispensing: The number of visits if all people living with HIV and on treatment attended a health-care facility monthly for refills. This was the intitial

policy in 2016

Source: UNAIDS epidemiological estimates, 2020 (see https://aidsinfo.unaids.org/); UNAIDS special analysis, 2020 (see methods annex). Note: The analysis is from 46 low- and middle-income countries, based on the estimated number of people receiving HIV treatment in 2019. This represents more than 40% of the global total of people on HIV treatment.

which includes alternative options for picking-up medications, expires in April 2021 (23).

UNAIDS analysis of treatment data from 46 countries shows how implementation of multimonth dispensing policies has already more than halved the number of clinic visits, saving both time and money for health systems and people living with HIV (8). If current multimonth dispensing policies were fully implemented, an additional 28% reduction in clinic visits could be achieved, and an optimized scenario where 70% of people living with HIV on treatment in those countries are provided with a six-month supply of antiretroviral medicines would result in 26 million fewer antiretroviral medicine-related health facility visits per year, a 39% reduction (Figure3.6) (8).

UNAIDS has advised countries with sufficient stocks of antiretroviral medicines to switch to or extend multimonth dispensing, and to implement the necessary support services and systems (e.g., telephone or online adherence support and advice). In the context of the COVID-19 pandemic, multimonth dispensing should also be considered for other treatment programmes, including those for tuberculosis, viral hepatitis and various noncommunicable diseases, and for substitution therapy for opioid drug dependence. In Lesotho, for instance, tuberculosis patients can now receive three-month supplies of tuberculosis treatment.



Avoiding antiretroviral medicine stock-outs during the COVID-19 pandemic

As COVID-19 lockdowns took effect across the world in March 2020, concerns grew about possible disruptions to procurement, supply and distribution chains for antiretroviral medicines and other essential health commodities.

All forms of freight transport have slowed during the pandemic, and the shutting of international (and, in some cases, internal) borders have added to the delays. This is affecting the sourcing of raw materials for medicines and the procurement and distribution of finished products. In addition, the concentration of generic antiretroviral medicine production in one country (India, which accounts for approximately 80% of the production) renders the supply chain vulnerable to production slowdowns or shutdowns (24).

UNAIDS, the Global Fund, PEPFAR and other partners have been working with countries to avoid stock-outs. When the COVID-19 pandemic began spreading across Latin America and the Caribbean, country surveys conducted by UNAIDS and the Pan American Health Organization (PAHO) revealed possible shortages of antiretroviral medicines (8). In response, loans and donations of medicines were coordinated between countries (for example, from Brazil to Panama, Haiti to El Salvador, and Paraguay to Honduras), and Global Fund resources were reallocated in some countries to procure additional stocks (e.g., Cuba) (8). These coordinated actions help to avoid serious disruptions of HIV treatment.

Similarly, when lockdowns and flight suspensions in India and Nepal affected a consignment of antiretroviral medicines destined for Nepal, the LINKAGES project and PEPFAR identified alternative suppliers and transport options. The new stocks arrived a day before the original supplies ran out, thus avoiding supply disruptions for 18 000 people receiving antiretroviral therapy in Nepal (25).

Governments, donors and suppliers can prevent stock-outs by closely monitoring production and stock levels of antiretroviral medicines to identify possible risks, and by communicating their findings and concerns with each other and with their supporting partners, improving forecasting and strengthening procurement and supply chain management systems.

IRANIAN MOBILE HARM REDUCTION FACILITIES JOIN THE FIGHT AGAINST COVID-19

The Islamic Republic of Iran was hit early and hard by the new coronavirus. As the country mobilized its health system against the emerging COVID-19 pandemic, the experience and infrastructure of other communicable disease programmes played an important role, including mobile facilities normally used to provide services to people at higher risk of HIV infection. The successful 2015 piloting of a mobile HIV testing programme called the AIDS Bus had been expanded in 2017 with UNAIDS support to provide vulnerable women with a comprehensive package of HIV, STI, and other sexual and reproductive health services (*26*). In 2018, the Global Fund to Fight AIDS, Tuberculosis and Malaria (the Global Fund) and the United Nations Development Programme (UNDP) supported the Islamic Republic of Iran's Welfare Organization to establish 17 additional mobile units—including minibuses, vans and mobile stations—that also provide harm reduction services to people who inject drugs (*27*).

As COVID-19 cases increased in early 2020 and the country went into lockdown, the Welfare Organization and UNDP teamed up to use the mobile units to help prevent the further spread of the new coronavirus. Staff were trained on COVID-19 preventive measures, and the mobile units were adapted and equipped with personal protective equipment, including masks, gloves, hand sanitizers, soap and alcohol pads (28).

The units were then dispatched to hotspots around the country, where they have been distributing COVID-19 education material, personal protective equipment and food packages to vulnerable women and people who inject drugs. They also conduct coronavirus screening and referred suspected cases of infection to medical centres.

The mobile units are operating in 11 provinces: Alborz, Bushehr, East Azerbaijan, Hormozgãn, Kerman, Kermanshah, Khorasan Razavi, Khuzestan, Lorestan, Tehran and West Azerbaijan.

There are plans to expand the programme to a total of 52 mobile units, which are expected to play a key role in the country's efforts to end the HIV epidemic by 2030, to strengthen the resilience of its health system and to achieve universal health coverage (29).

Mobile HIV and harm reduction units provide COVID-19 information and personal and protective equipment to people at high risk of HIV infection in the Islamic Republic of Iran.



Adapting services for key populations during the COVID-19 pandemic

Key populations at higher risk of HIV infection already face a litany of challenges, and COVID-19 lockdowns have left them even more vulnerable than usual. Fears of contracting the novel coronavirus are compounded by the equally real danger of being exposed to aggressive enforcement of the lockdowns. There have been reports of sex workers and gay men and other men who have sex with men being scapegoated or harassed in Cameroon, Kenya, the Philippines, South Korea, Uganda and elsewhere (*30*). These challenges are creating even greater barriers to services for HIV and other health needs.

Many have also lost their livelihoods. For example, when Thailand shut 23 000 entertainment venues as part of its lockdown, tens of thousands of sex workers were instantly left unemployed and without a source of income (*31*). A rapid community-led assessment managed by the Service Workers in Groups (SWING), a Thai sex worker-led organization, showed many sex workers were unable to cover the cost of daily expenses, housing and medicine (*32*). Community-based organizations, the Department of Disease Control, the Global Fund and United Nations agencies partnered to provide a support package for sex workers, including food, personal hygiene items, and COVID-19 and HIV prevention commodities (masks, hand sanitizers, condoms and lubricants) (8).

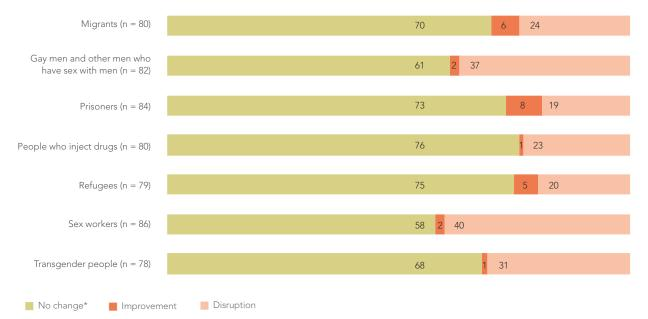
By June 2020, many UNAIDS country offices had reported that access to HIV services, commodities and harm reduction services had been disrupted (Figure 3.7). In more than two dozen countries, some HIV facilities were either shut, only open for limited hours or had been converted into sites for COVID-19 services (8).

Uptake of HIV services has dropped in some places. In the United Kingdom of Great Britain and Northern Ireland, for example, a major sexual health clinic in London that mainly serves gay men and other men who have sex with men issued 80% fewer prescriptions (28 versus 161) for postexposure prophylaxis (PEP) during the first four weeks of the lockdown, compared with a similar period prior to the lockdown (33).

Health service providers and community organizations have responded by changing the ways they provide key population-focused HIV services and support. In Côte d'Ivoire, Indonesia,

FIGURE 3.7

Disruptions of HIV services for key and other priority populations under COVID-19 lockdown, March to June 2020



* No change, including for instances where no specific services existed before the COVID-19 epidemic. Source: Data reported by UNAIDS country offices through the UNAIDS data portal.

Kenya, Nepal and elsewhere, health-care providers, community health workers or peer supporters are delivering antiretroviral and tuberculosis medicines and HIV self-testing kits to people's homes, or they are arranging for collection at community pharmacies or local drop-in centres. These methods are also relieving pressure on congested health facilities and helping people to avoid acquiring COVID-19 during facility visits.

Early in India's pandemic, for example, the National Coalition of People Living with HIV (NCPI+) was arranging home deliveries of antiretrovirals to more than 45 000 people living with HIV (34). They also persuaded policy-makers to allow patients to pick up their medications from any clinic in the country rather than requiring them to go to a designated facility. Also in India, the Human Touch Foundation, a community-based organization in Goa that focuses on supporting children and adolescents living with HIV, organized volunteers to deliver antiretroviral medication to people's doorsteps. The Foundation also delivers grocery and personal hygiene supplies to families of children living with HIV (35).

In China, doctors have been delivering antiretroviral supplies to patients in rural parts of the country, while couriers make deliveries in cities. In the Indonesian capital, Jakarta, the Jak-Anter system—developed by the USAID- and PEPFARsupported LINKAGES project—is using motorcycle and courier services to deliver medicines to people living with HIV (Figure 3.8) (36). Condoms, lubricants and HIV self-testing kits are being delivered to key population-friendly community distribution points in many countries, including Eswatini, Kenya and Nepal (8).

The use of online platforms (such as social media and messenger apps), text messaging and phone calls for case management and support is no longer a novel innovation, but now it has become essential for maintaining core HIV services and for doing outreach and case management during times of physical distancing. In the second half of March 2020, for instance, face-to-face community-based outreach services supported by the LINKAGES programme in Nepal were halted and replaced with virtual services. By the third week of April, 3300 people were receiving prevention services via social media channels, an increase of one third over the number of people reached prior to the lockdown (18). In Kenya and Malawi, LINKAGES is using its Key Populations Living with HIV Tracker to ensure that people on HIV treatment receive multimonth supplies of antiretroviral medicines, and that they are scheduled for viral load testing (37).

FIGURE 3.8

Facilitation of home delivery of antiretroviral medicines in a community HIV treatment project, Jakarta Indonesia, 2020

come to the service to collect antiretroviral medicines and/or Patient has out-oftown address Service contacts patient and confirms address, mobile number and suitability for reiving antiretroviral medicines at the esignated location

Antiretroviral medicines sent to the patient by taxi or courier, costs covered by service receipt of antiretroviral medicines (through photograph, phone message or WhatsApp) District health office collects antiretroviral medicine home delivery information through technical assistance staff

Service sends proof of payment of delivery costs for reimbursement by project

Source: Adapted from Jak-Anter, USAID/PEPFAR LINKAGES Indonesia project, led by FHI 360, May 2020.



MAKING EVERY LIFE COUNT IN CHENNAI

Intensified policing, curfews and shuttered services during the COVID-19 lockdown have made life even tougher for people who use drugs in Chennai, the capital of India's Tamil Nadu state.

HIV and harm reduction services were disrupted, and harsh policing during the lockdown left people who use drugs even more fearful than usual of trying to access health services. Many also avoided the relief measures available to residents for fear of being arrested or victimized. Those who live or spend most of their time on the streets have thus been left even more vulnerable to the COVID-19 pandemic and its disruptions.

Early in the lockdown, the Tamil Nadu's Drug Users Forum, a community network of people who use drugs, noted increases in opioid withdrawals, overdosing and mental health difficulties among people who use drugs. Working with partner organizations, it stepped up its efforts to manage overdoses, safely link people to available services, and arrange take-home doses of opioid substitution therapy (38).


The Forum teamed up with the Hopers Foundation, a community-based organization that provides harm reduction services for people who inject drugs, in order to link street-based homeless people to opioid substitution therapy (buprenorphine) services managed by the Tamil Nadu State AIDS Control Society. The national authorities agreed to authorize the provision of take-home doses of opioid substitution therapy, and forum members were trained online to act as first responders due to the shortage of paramedics and other service providers (*39*).

The Forum also arranged a deal with railway authorities that allowed homeless people who use drugs to sleep on Chennai's railway platforms and use the railway ablution facilities, and it has mobilized charities and faith-based organizations to provide meals (*38*).

References

- 1. World Bank Group. Global economic prospects. June 2020. Washington (DC): The World Bank; 2020 (https://openknowledge.worldbank.org/bitstream/handle/10986/33748/9781464815539.pdf).
- 2. Coronavirus. In: who.int [Internet]. Geneva; WHO; c2020 (https://www.who.int/health-topics/coronavirus#tab=tab_1).
- Western Cape: COVID-19 and HIV/tuberculosis. Presentation by Mary-Ann Davies, Western Cape Department of Health. 9 June 2020 (https://storage.googleapis.com/stateless-bhekisisa-website/wordpressuploads/2020/06/94d3ea42-covid_update_bhekisisa_wc_3.pdf).
- 4. Jewell B, Mudimu E, Stover J, ten Brink D, Phillips AN, Smith JA et al. for the HIV Modelling Consortium. Potential effects of disruption to HIV programmes in sub-Saharan Africa caused by COVID-19: results from multiple models. Pre-print manuscript. https://doi.org/10.6084/m9.figshare.12279914.v1.
- Stover J, Chagoma N, Taramusi I, Teng Y, Glaubius R, Mahiane SG. Estimation of the potential impact of COVID-19 responses on the HIV epidemic: analysis using the Goals Model. Pre-print manuscript. https://doi.org/10.1101/2020.05 .04.20090399.
- 6. Information provided by US/DHAPP Zambia Defense Forces Prevention, Care and Treatment (ZDFPCT) project, led by FHI 360; May 2020.
- Personal communication with Britta L Jewell; Department of Infectious Disease Epidemiology, Imperial College London; Edinah Mudimu, Department of Decision Sciences, University of South Africa; John Stover Avenir Health; Debra ten Brink, Burnet Institute; Andrew N Phillips, Institute for Global Health, University College London; 25 June 2020.
- 8. Internal UNAIDS data, 2020.
- Wickramanayake J. Meet 10 young people leading the COVID-19 response in their communities. Africa Renewal [Internet]. 3 April 2020. United Nations Africa Renewal; c2020 (https://www.un.org/africarenewal/web-features/ coronavirus/meet-10-young-people-leading-covid-19-response-their-communities).
- 10. Vincent I. Housing Works CEO opens coronavirus homeless shelters in NYC. New York Post [Internet]. 11 April 2020. New York: NYP Holdings; c2020 (https://nypost.com/2020/04/11/housing-works-ceo-charles-king-opens-coronavirus-homeless-shelters/).
- 11. The United States President's Emergency Plan for AIDS Relief. 2019 Annual Report to Congress. Washington (DC): PEPFAR; 2019 (https://www.state.gov/wp-content/uploads/2019/09/PEPFAR2019ARC.pdf).
- 12. Coronavirus disease 2019 (COVID-19). Situation report 92. 21 April 2020. Geneva: WHO; 2020 (https://www.who.int/docs/default-source/coronaviruse/situation-reports/20200421-sitrep-92-covid-19.pdf?sfvrsn=38e6b06d_8).
- AU and Africa CDC launch Partnership to Accelerate COVID-19 Testing: Trace, Test and Track. In: Africa CDC [Internet]. 21 April 2020. Addis Ababa: Africa CDC; c2020 (https://africacdc.org/news-item/african-union-and-africacentres-for-disease-control-and-prevention-launch-partnership-to-accelerate-covid-19-testing-trace-test-and-track/).
- 14. Personal communication with Agata Stola, Foundation for Social Education, 12 June 2020.
- 15. Information provided by USAID/PEPFAR Strengthening Integrated Delivery of HIV/AIDS Services (SIDHAS) project, led by FHI 360; May 2020.
- 16. Differentiated service delivery and COVID-19: updates on policy and practice adaptations from Sierra Leone and Zambia. HIV Learning Network: The CQUIN Project for Differentiated Service Delivery webinar; 12 May 2020.
- Badiane K. HIV drug distribution: increasing patient-centred care and minimizing PLHIV exposure to COVID-19. Presentation to: Differentiated service delivery and COVID-19: updates on policy and practice adaptations from Sierra Leone and Zambia. HIV Learning Network: The CQUIN Project for Differentiated Service Delivery webinar; 7 April 2020.
- 18. Information provided by the USAID/PEPFAR LINKAGES Nepal project, led by FHI 360; May 2020.
- 19. Operational and service delivery manual for the prevention, care and treatment of HIV in Zimbabwe. Harare: Zimbabwe Ministry of Health and Child Care, AIDS and TB Programme; 2017.
- 20. Study results provided to UNAIDS by Thailand's Ministry of Public Health, Division of AIDS and STIs, and the United States Centers for Disease Control's Division of Global HIV & TB, June 2020.
- 21. National AIDS database [Thailand]. Bangkok: Government of Thailand, National Health Security Office; June 2020.
- 22. Personal communication with Patchara Benjarattanaporn, UNAIDS Country Director, Thailand, 16 June 2020.

- Republic of South Africa, Department of Health. Providing patients with dispensing for 12 months on CCMDD. Correspondence to Centralised Chronic Medicines Dispensing and Distribution Task Team (CCMDD) members, 26 May 2020.
- 24. The impact of the COVID-19 response on the supply chain, availability of and prices for generic antiretroviral medicines for HIV in low- and middle-income countries. Geneva: UNAIDS; 2020.
- U.S. Government Delivers Emergency Shipment of Anti-retroviral (ARV) Medicine. In: U.S. Embassy in Nepal [Internet].
 15 May 2020. Kathmandu: U.S. Embassy in Nepal; 2020 (https://np.usembassy.gov/u-s-government-deliversemergency-shipment-of-anti-retroviral-arv-medicine/).
- 26. Report No.1 on the use of Fast-Track catalytic funds in the Islamic Republic of Iran. Tehran: UNAIDS Iran Country Office; January 2016.
- 27. Good practice report: promotion of mobile HIV/STD services for vulnerable women. Tehran: Center for Communicable Diseases Control, Ministry of Health and Medical Education (Islamic Republic of Iran); 2018.
- Going mobile: using harm reduction centers to prevent the spread of COVID-19 in Iran. In: UNDP Iran [Internet]. 26 March 2020. UNDP; c2020 (https://www.ir.undp.org/content/iran/en/home/presscenter/articles/2020/Going-mobile. html, accessed 8 June 2020).
- 29. Personal communication with Fardad Doroudi, UNAIDS Country Director, Islamic Republic of Iran. 9 June 2020.
- 30. Kenyan sex workers abandoned and vulnerable during COVID-19. In: UNAIDS.org [Internet]. 20 May 2020. Geneva: UNAIDS; c2020 (https://www.unaids.org/en/resources/presscentre/featurestories/2020/may/20200520_kenya).
- 31. Nortajuddin A. Thai Sex Workers Hit Hard By Virus Lockdown. In: The ASEAN Post [Internet]. 14 April 2020. Digital Media Nusantara; c2020 (https://theaseanpost.com/article/thai-sex-workers-hit-hard-virus-lockdown).
- "We cannot provide only HIV services while sex workers are hungry": Thai community organization steps in. In: UNAIDS.org [Internet]. 1 June 2020. Geneva: UNAIDS; c2020 (https://www.unaids.org/en/resources/presscentre/ featurestories/2020/june/20200601_thailand).
- Junejo M, Girometti N, McOwan A, Whitlock G; Dean Street Collaborative Group. HIV postexposure prophylaxis during COVID-19. Lancet HIV. 2020;S2352-3018(20)30146-6.
- Shukla S. Community networks playing a central role in ensuring access to HIV treatment during India's COVID-19 lockdown. In: aidsmap.com [Internet]. 20 April 2020. NAM Publications; c2020 (http://www.aidsmap.com/news/apr-2020/community-networks-playing-central-role-ensuring-access-hiv-treatment-during-indias).
- Mitigating the impact of the COVID-19 pandemic among people living with HIV in India. In: UNAIDS.org [Internet].
 6 May 2020. Geneva: UNAIDS; c2020 (https://www.unaids.org/en/resources/presscentre/featurestories/2020/ may/20200506_india).
- 36. Information provided by USAID/PEPFAR LINKAGES Indonesia project, led by FHI 360; May 2020.
- 37. Information provided by USAID/PEPFAR LINKAGES Kenya and Malawi projects, led by FHI 360; May 2020.
- In India's Chennai, a Community of People Who Use Drugs are Scripting an Inspiring Story during Lockdown. In: Alliance India [Internet]. 11 May 2020. New Delhi: Alliance India; c2016 (http://www.allianceindia.org/indias-chennaicommunity-people-use-drugs-scripting-inspiring-story-lockdown/).
- 39. Personal communication with Kunal Kishore, Associate Director of Alliance India, Drug Use & Harm Reduction, 6 June 2020.



SECURING RIGHTS

SECURING RIGHTS

— DATA POINTS

OF MARRIED OR IN-UNION

WOMEN, JUST 55%

USING ANY TYPE OF CONTRACEPTION, OR MAKE THEIR OWN DECISIONS REGARDING THEIR SEXUAL AND REPRODUCTIVE HEALTH AND RIGHTS

IN 8 SUB-SAHARAN AFRICAN COUNTRIES, 33% OF

TRANSGENDER WOMEN

SAID THEY HAD BEEN PHYSICALLY ATTACKED AT SOME POINT, AND 28% HAD BEEN RAPED

ADOLESCENT GIRLS

WHO RECEIVE MULTIPLE LAYERS OF SUPPORT ARE MORE LIKELY TO REPORT CONSISTENT CONDOM USE AND TO TEST FOR HIV

DECRIMINALIZING SEX WORK COULD AVERT AN ESTIMATED

33–46% OF

HIV INFECTIONS OVER 10 YEARS

AT LEAST

69 COUNTRIES


HAVE LAWS THAT CRIMINALIZE SAME-SEX SEXUAL RELATIONS

108 COUNTRIES

REPORT THAT DRUG USE OR POSSESSION FOR PERSONAL USE IS A CRIMINAL OFFENSE; JUST 17 COUNTRIES ALLOW POSSESSION OF A CERTAIN AMOUNT OF DRUGS he gaps between the commitments made by all countries at the 2016 United Nations (UN) General Assembly High-Level Meeting on Ending AIDS and the progress achieved thus far reflect the many barriers faced by people living with HIV and those at risk of HIV infection. Multiple and intersecting other forms of discrimination—such as those based on income, race, age, ethnicity, disability, immigration status, sexual orientation and gender identity—are holding back HIV responses.

Gender inequality, underpinned by harmful gender norms and unequal power or relationship dynamics that reinforce notions of masculinity based on male control and strength and female vulnerability, continue to restrict women's control in deciding how, when and with whom they have sex. It also shapes women's use of HIV and other health services, and it limits their ability to lead lives that are free from violence. Calls for change are growing louder as women leaders and community mobilizers mark the 25th anniversary of the Beijing Declaration and Platform for Action.

For all genders, laws and policies aimed at discouraging or criminalizing individual behaviours—such as sex work, drug use and samesex sexual relationships—can legitimize stigma and give license to discrimination and harassment. This isolates people who are at particularly high risk of acquiring HIV and hinders them from SUBSTANTIAL PROGRESS HAS BEEN MADE TOWARDS IMPROVING ACCESS TO EDUCATION FOR GIRLS AND MOVING TOWARDS GENDER PARITY WITHIN EDUCATION SYSTEMS. THIS HAS BEEN ACCOMPLISHED THROUGH SUSTAINED EFFORTS TO ESTABLISH POLICIES AND PROGRAMMES AIMED AT CHANGING SOCIAL ATTITUDES, TO PROVIDE FINANCIAL SUPPORT TO FEMALE STUDENTS AND TO MAKE SCHOOLS MORE ACCESSIBLE TO GIRLS.



accessing the services they need, further elevating their risk of infection.

The COVID-19 pandemic threatens to magnify existing inequalities, including those related to gender and poverty. A rights-based and genderresponsive approach is needed to overcome these barriers. Empowering women in all of their diversity requires action on multiple fronts, from uprooting the harmful gender norms and patriarchal systems that perpetuate gender-based discrimination and violence, to confronting racism, providing comprehensive sexual and reproductive health services, keeping girls in school, achieving economic empowerment and reforming laws, policies and institutional practices. Securing the rights of all people creates an enabling environment for successful HIV responses, affirming the dignity and agency of individuals, creating more equitable access to services and leaving no one behind.



Empowering women in all of their diversity requires action on multiple fronts, from uprooting the harmful gender norms and patriarchal systems that perpetuate gender-based discrimination and violence, to confronting racism, providing comprehensive sexual and reproductive services, keeping girls in school, achieving economic empowerment and reforming laws, policies and institutional practices.

Sexual and reproductive health and rights

Sexual and reproductive health and rights are central to empowering women and adolescent girls, fulfilling their human rights, ensuring their health and well-being, and creating gender-equal societies and economies. Investments in sexual and reproductive health yield enormous social and economic returns for women in all of their diversity, and for their families and societies, paying dividends across generations (1).

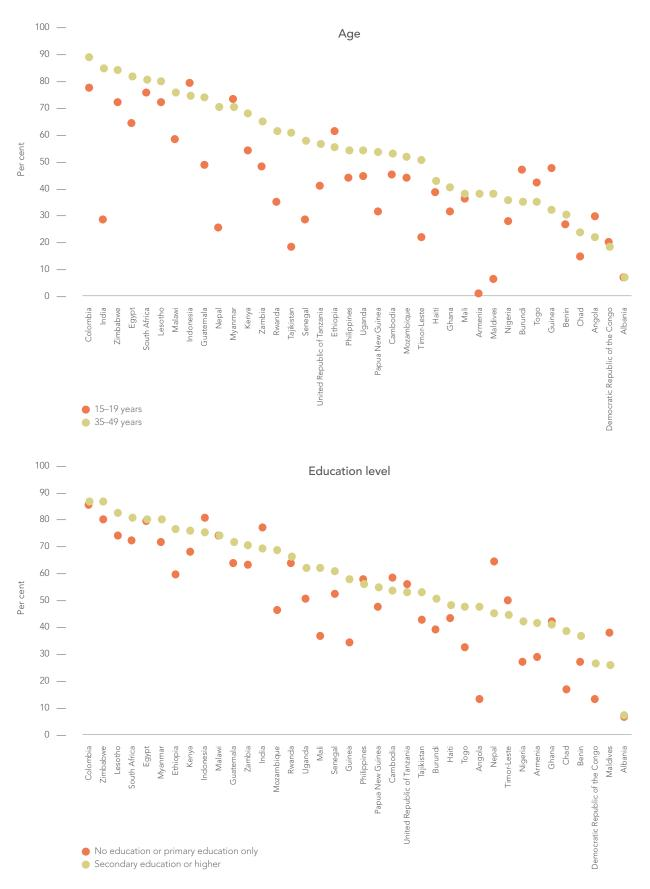
In much of the world, women continue to have insufficient access to high-quality sexual and reproductive health information, education and services—including family planning—all of which are central to realizing and protecting their sexual and reproductive rights and reducing HIV risk. According to recent population-based surveys, the percentage of women (aged 15 to 49 years) who had their demand for family planning satisfied by modern methods ranged from 6.3% in Albania to 86.6% in Colombia (2).

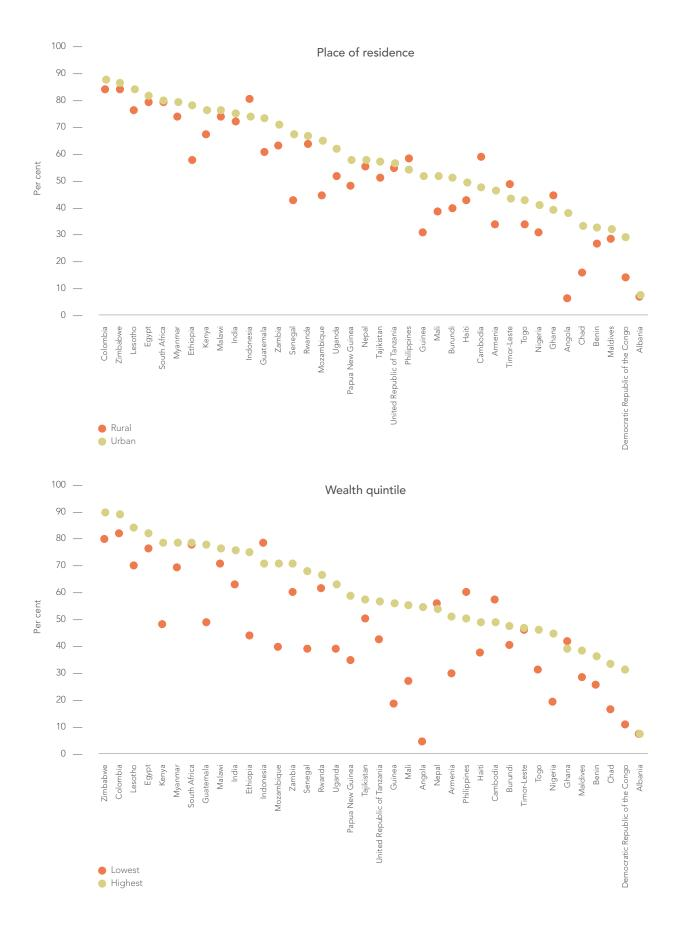
Access to sexual and reproductive health information and services is often impeded by multiple intersecting forms of inequality and stigma and discrimination, creating barriers at the individual, interpersonal, community and societal levels (3). Rural and urban poor, minority ethnic groups, adolescents and lesbian, gay, bisexual, transgender and intersex (LGBTI) people are particularly underserved (4). In the majority of countries with recent survey data, women are less likely to have their demand for family planning satisfied by modern methods if they live in rural areas, have not attained a secondary or higher level of education, and/or are in the lowest wealth index quintile (Figure 4.1) (2). The fact that the poorest women in Zimbabwe have greater access to family planning than the wealthiest women in 34 countries suggests that good policies and programmes can expand service access across all income levels.

Women living with HIV face particular challenges, as HIV stigma and gender inequality intersect and negatively impact their health (5). While health-care settings should be safe spaces, as many as one in three women living with HIV across 19 countries reported experiencing at least one form of discrimination related to their sexual and reproductive health in a health-care setting within the past 12 months (6). Health rights abuses documented by various studies include unauthorized disclosure of status, being advised to not have children, forced and coerced sterilization or termination of a pregnancy, denial of sexual and reproductive health services, and related psychological violence (6–8).

FIGURE 4.1

Women aged 15 to 49 years who have their demand for family planning satisfied by modern methods, by age, education level, place of residence and wealth quintile, countries with available data, 2014–2018





Unequal gender norms undermine health rights

Patriarchal gender norms limit the agency and voice of women and girls, reduce their access to education and economic resources, and stifle their civic and political participation. Gendered power dynamics within intimate relationships, harmful masculinities and male controlling behaviour also constrain women's sexual and reproductive rights and health outcomes and limit their decision-making power, including their ability, to refuse unwanted sex, negotiate safer sex and mitigate HIV risk (4, 9–11). For example, multiple studies show an association between lower relationship power and a lack of condom use, or more inconsistent condom use (12, 13).

Based on data from 57 countries globally, only 55% of married or in-union adolescent girls and women aged 15 to 49 years who are currently using any type of contraception make their own decisions regarding sexual and reproductive health and rights (15). Trends over time are mixed. Across 22 countries where at least two surveys were conducted since 2005, the percentage who were making their own sexual and reproductive health decisions has increased in eight countries, decreased in seven countries and remained similar (within five percentage points) in eight countries (Figure 4.2).

Even in settings where women make decisions about their health care, there are gaps in their sexual autonomy. In southern Africa, for example, population-based survey data show that 92% of married or in-union women make decisions about their health care, but only 75% report being able to say "no" to sex (15). A 2019 study in Mozambique showed that men make the majority of decisions about fertility and family size, with respondents reporting that deeply patriarchal gender norms limit the agency and participation of women in decision-making, including around their own sexual and reproductive health. Both women and men reported that women must obtain permission from their male partners before seeking health services (16).

Patriarchal and discriminatory gender norms in many cultures—including binary concepts of gender and taboos about sexuality—also perpetuate stigma, homophobia and transphobia. AGENCY: WOMEN HAVE THE CAPACITY TO EXERCISE STRATEGIC CONTROL OVER THEIR LIVES.

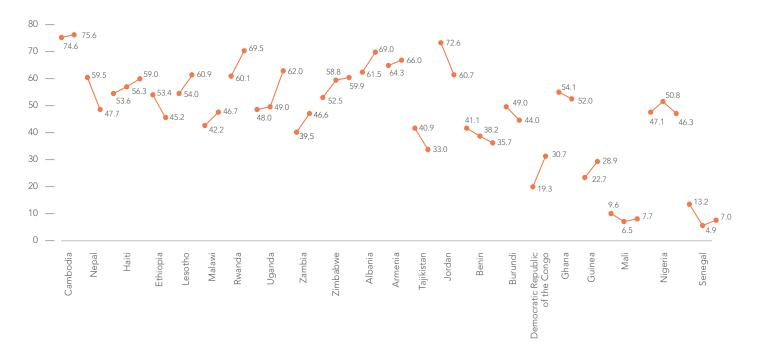
VOICE: WOMEN CAN DEFINE GOALS AND ACT ON THEM, AND THEY CAN NEGOTIATE THEIR RELATIONSHIPS WITH OTHERS (14).

LGBTI persons and marginalized women (such as sex workers or women who use drugs) who fear judgement, violence or arrest struggle to access sexual and reproductive health services, especially those related to contraception and HIV prevention. In Mongolia, a survey of female sex workers found that 40% had avoided seeking health care in the previous 12 months due to fear of discrimination (17). This percentage rises to 52% among women in Canada who inject drugs (18).

Familial and societal rejection, denial of care, harassment and a lack of competent and sensitive service providers with adequate knowledge of transgender people's specific needs also are persistent barriers to the realization of transgender rights (19, 20). In Thailand, for instance, 47% of transgender women report having had negative experiences when receiving health services due to their gender identity (21). This form of structural stigma undermines the right of individuals to protect their health, prevent HIV and make informed decisions about their sexual and reproductive health and lives.

FIGURE 4.2

Percentage of women aged 15 to 49 years who make their own informed decisions regarding sexual relations, contraceptive use and their own health care, countries with available data, 2005–2018



Source: Population-based surveys, 2005–2018.

Note: Data refer to women aged Storeys, 2003–2019. Note: Data refer to women aged Storeys, 2003–2019, Armenia (2010, 2015–2016), Benin (2006, 2011–2012, 2017–2018), Burundi (2010 and 2016), Cambodia (2010 and 2014), the Democratic Republic of the Congo (2007 and 2013–2014), Ethiopia (2011 and 2016), Ghana (2008 and 2014), Guinea (2012 and 2018), Haiti (2006, 2012 and 2017), Jordan (2012 and 2017–2018), Lesotho (2009 and 2014), Malawi (2010 and 2015–2016), Mali (2006, 2012–2013) and 2018), Nepal (2011, and 2016), Nigeria (2008, 2013 and 2018), Rwanda (2010 and 2014–2015), Senegal (2011, 2016 and 2017), Tajikistan (2012 and 2017), Uganda (2006, 2011 and 2016), Zambia (2007, 2013–2014) and Zimbabwe (2005–2006, 2010–2011 and 2015).



Gender-based violence

Unequal power dynamics, harmful gender norms and social constructs around masculinity—which promote men's dominance and control of women, including physical and sexual dominance—are root causes of violence against women and girls (22).

Violence impacts the lives of hundreds of millions of women and girls. Nearly one in three women worldwide have experienced physical or sexual violence by an intimate partner, nonpartner sexual violence or both in their lifetime (23). Across 46 countries with available data between 2014 and 2018, the percentage of women aged 15 to 49 years who reported having experienced physical and/or sexual violence by an intimate partner in the past 12 months ranged from 3.5% in Armenia to 47.6% in Papua New Guinea (24). More than one third of women who are intentionally killed are killed by a current or former intimate partner (25).

Violence often starts early in life. Data from violence against children surveys (VACS) conducted in nine countries between 2014 and 2017 show that the percentage of young people aged 18 to 24 years who experienced one or more types of violence (physical, sexual or emotional) during childhood (before age 18) was high, ranging between 21.4% in El Salvador and 75.6% in Uganda among males, and between 26.5% in Zimbabwe and 75.3% in Uganda among females (Figure 4.3).

Social and gender norms—introduced in childhood and consistently reinforced throughout life—drive such violence. In 24 of 43 countries with recent data from population-based surveys, more than 40% of young women (aged 15 to 24 years) stated that a husband is justified in hitting or beating his wife (Figure 4.4).

Adolescent girls, young women, women belonging to ethnic and other minorities, transgender women and women with disabilities face a higher risk of different forms of violence (26). Rates of intimate partner violence and gender-based violence among women who inject drugs are up to five times higher than they are among women who do not use drugs (27). It is estimated that 45–75% of adult female sex workers are assaulted or abused at least once in their lifetime, while mechanisms for reporting abuse or accessing services for survivors of violence, including sexual and reproductive health and HIV services, are often blocked due to the criminalization of sex work and related stigma and discrimination (28).

IKATAN PER

Terwujudnya pera yang berdaya, ba warga negara In sosial, pendidikar

Memperkuat kem dan terdampak u kesehatan, sos untuk mencapai

EMPUAN POSITIF

VISI

empuan dengan HIV erkualitas hidup tingg donesia lainnya dalam n dan ekonomi.

MISI

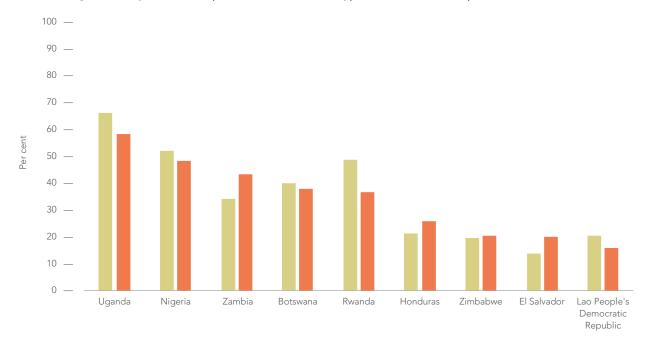
ampuan perempuan intuk memberdayak ial, dan peningk. kualitas hidupnya.

> NEARLY ONE IN THREE WOMEN WORLDWIDE HAVE EXPERIENCED PHYSICAL OR SEXUAL VIOLENCE BY AN INTIMATE PARTNER, NONPARTNER SEXUAL VIOLENCE OR BOTH IN THEIR LIFETIME.

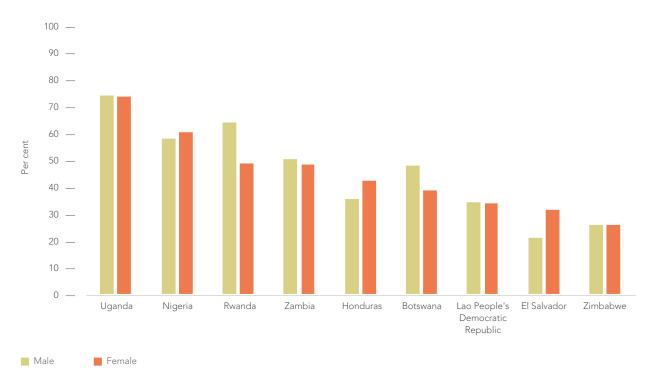
FIGURE 4.3

Children and young people aged 13 to 24 years who experienced one or more types of violence in childhood, countries with available data, 2014–2017

Children (aged 13-17 years) who experienced one or more types of violence in the past 12 months



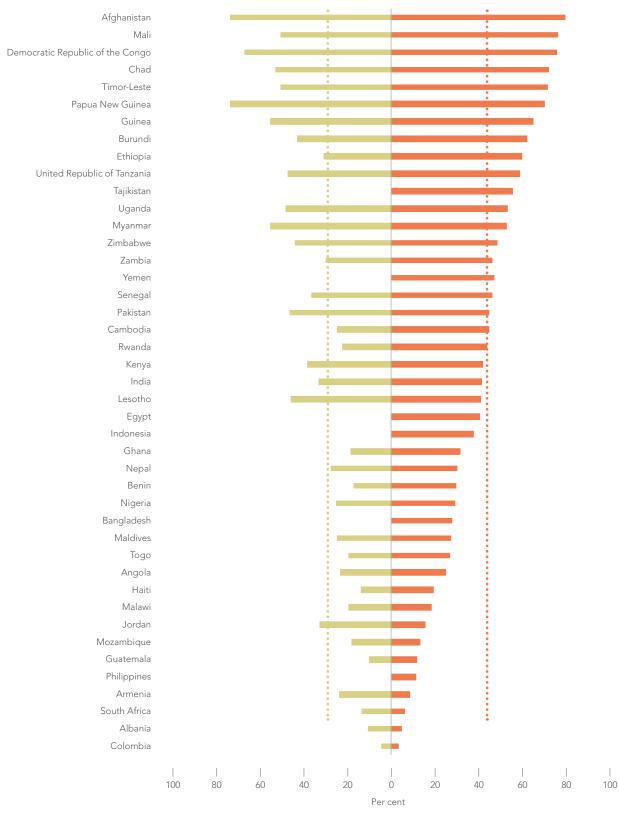
Young people (aged 18-24 years) who experienced one or more types of violence before the age of 18



Source: Violence against children surveys, 2014-2017.

FIGURE 4.4

Percentage of young women and men aged 15 to 24 years who agree that a husband is justified in hitting or beating his wife, countries with available data, 2014–2018



Men Women

Source: Demographic and Health Surveys, 2014–2018.

Note: The dotted lines represent the median values across all countries with available data.

VIOLENCE AGAINST WOMEN AND GIRLS **UNDER LOCKDOWN**

The response to the COVID-19 pandemic appears to be magnifying existing gender inequalities and vulnerabilities that contribute to gender-based violence (30). Extended confinement measures and restrictions on movement in most countries across the globe, compounded by economic and social stresses brought on by the pandemic, have coincided with reports of increased numbers of women and girls facing abuse in many countries (31). India reported double the usual number of domestic abuse cases in the first week of nationwide movement restrictions, according to the country's National Commission for Women (32), while South African police reported 87 000 gender-based violence calls in the first week of that country's lockdown (33). Helplines in Cyprus and Singapore registered 30% and 33% increases in calls, respectively (34). The availability and continuity of key public services (including health centres and women's shelters)—along with referral pathways and support services—have been disrupted in many countries, with worrying implications for those who are at risk of (or already experiencing) violence (35).

FIGURE 4.5

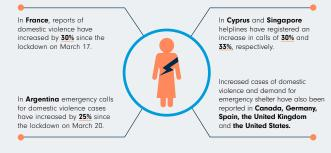
UN women infographic on violence against women in Covid

The Shadow Pandemic: Violence Against Women and Girls and COVID-19



The number is likely to INCREASE as security, health, and money worries heighten tensions and strains are accentuated by cramped and confined living conditions.

Emerging data shows that since the outbreak of COVID-19, violence against women and girls (VAWG), and particularly domestic violence, has INTENSIFIED.



As stay-at-home orders expand to contain the spread of the virus, women with violent partners increasingly find themselves isolated from the people and resources that can help them

Violence against women and girls is pervasive but

at the same time widely

than **40%** of women

who experience violence

report these crimes or

under-reported. Less

87,000 women

were intentionally killed in 2017. The majority of these killings were committed by an intimate partner or family member of the victim.

The surge in COVID-19

cases is straining even the

most advanced and best-

resourced health systems

including those at the front

line in violence response

to the breaking poin

A strong message from law enforcement that

Justice actors must ensure

and care must be taken to

address the manifestations

of violence emerging in the context of COVID 19.

that incidents of VAWG

are given high priority

impunity will not be tolerated. Police and

National responses to COVID-19 must include:



Services to address violence against women and girls, including increased resources to support shelters, hotlines and online counselling These essential services should be expanded and adapted to the crisis context to ensure survivors' access to support.



at approximately. US\$1.5 trillion That figure can only be rising as violence increases

The global cost of violence

previously been estimated

against women had

now, and continues in the aftermath of the pandemic Domestic violence shelters are reaching capacity, or unable to take new victims due to lockdown and social distancing measures. In other

cases, they are being

re-purposed to serve as health centers.



Psychosocial support for women and girls affected by the outbreak, gender-based violence survivors, frontline health workers and othe frontline social support staff must be prioritized



Source: COVID-19 and ending violence against women and girls. Rapid Response Brief by UN Women, 2020 (https://www.unwomen.org/-/media/headquarters/attachments/sections/ library/publications/2020/issue-brief-covid-19-and-ending-violence-against-women-and-girls-en.pdf?la=en&vs=5006, accessed 4 June 2020).

Multiple intersecting forms of gender-based violence—including structural, physical and sexual violence, hate crimes and human rights abuses—are experienced by transgender and gender diverse people across the world. In a study in eight sub-Saharan African countries, 33% of transgender women said they had been physically attacked at some point, 28% had been raped and 27% said they were too afraid to use health-care services (29).

Violence not only impacts the physical and mental health of survivors; it also limits access to sexual and reproductive health services, and it increases HIV risk. Forced sex and limited or compromised negotiation of safer sex due to violence or fear of violence lead to an increased risk of acquiring HIV. In areas of high HIV prevalence, intimate partner violence has been shown to increase women's risks of acquiring HIV by 50% (*36*).

HIV can also be a trigger for violence. Women living with HIV frequently report experiences of violence or the fear of violence from intimate partners and family members (37). Violence against women living with HIV—including intimate partner violence and institutional and obstetric violence—can lead to reduced access and adherence to treatment, lower CD4 counts and higher viral loads (38).

Challenges faced by adolescent girls and young women

Adolescent girls and young women face particular challenges that can leave them at elevated risk of unintended pregnancy, violence and HIV. They are unable to access the sexual and reproductive health services they need: of the 38 million sexually active adolescent girls aged 15 to 19 years, more than half are not using modern contraceptives (1). At least 10 million unintended pregnancies occur each year among adolescent girls aged 15 to 19 years in low- and middle-income countries (39), and complications during pregnancy and childbirth are the leading cause of death globally for girls aged 15 to 19 years (40, 41).

Restrictive gender norms have been shown to contribute to stigma and discrimination in healthcare settings and limit the uptake of sexual and reproductive health and HIV services (42). A recent study in the United Republic of Tanzania found that culturally rooted biases held by health-care providers about the sexuality of adolescents and their sexual and reproductive health were linked to a lower willingness to prescribe pre-exposure prophylaxis (PrEP) (43).

In many countries around the world, adolescent girls also experience high rates of gender-based and sexual violence. In eight of 31 countries with recent survey data, the percentage of adolescent girls (aged 15 to 19 years) who experienced intimate partner violence in the past 12 months was higher than among older women (aged 20 to 49 years) (44). Surveys of adolescent girls and young women in Kenya and Zambia show that experiences of sexual violence were associated with negative health outcomes, including increased odds of sexually transmitted infection (STI) symptoms and increased levels of anxiety and depression (45).

Child, early and forced marriage is a form of violence against girls that violates their rights to health, safety and education (46). Girls married before 18 years of age also are more likely to report intimate partner violence and forced sex than those married after the age of 18 (47–50). They tend to fall pregnant and have children earlier, are less able or likely to access education, and can be socially isolated (51). Child marriage also often sees young girls married to older men, with whom they have less power to negotiate safe sex. Between 2013 and 2019, 35% of young women in sub-Saharan Africa were married before the age of 18 (52).

Adolescent girls and young women in sub-Saharan Africa are at higher risk of HIV than young men, which is in part linked to their earlier sexual debut (4). Knowledge about sexual and reproductive health and the prevention of HIV and STIs among adolescent girls and young women is also low: only about one third of women aged 15 to 24 years in sub-Saharan Africa have comprehensive knowledge about HIV (53). This high level of vulnerability is fuelled by a complex interplay of social, economic and structural drivers, including poverty, gender inequality, unequal power and relationship dynamics, gender-based violence, social isolation and limited access to schooling.



Access to education

Equitable access to guality education is a human right. It can advance gender equality by dismantling harmful gender stereotypes and norms (54, 55). Education is also strongly associated with good health, and it is an important predictor of well-being among women and their children (56). Multiple studies have shown that staying in school longer has a protective benefit in reducing the risk of HIV infection (57–59). For example, after compulsory and free secondary education was expanded in Botswana, each additional year of secondary schooling led to an 8.1% reduction in the cumulative risk of HIV infection, and a 11.6% reduction in HIV risk among young women in particular (60). Higher levels of educational attainment among women are also associated with increased control over sexual and reproductive health and rights (4). Positive effects of enrolment in secondary school on reduced sexual risk-taking behaviour and rates of HIV infection were also found in Uganda and Zimbabwe, respectively (61, 62).

Despite evidence for the multiple benefits of remaining in school, girls and young women in multiple settings around the world face significant barriers to education, driven by poverty, unequal social and cultural norms, harmful practices (such as child, early and forced marriage), poor infrastructure, gender-based violence and instability. Patriarchal norms that devalue the education of women and girls also limit their opportunities to access and stay in education. Analysis of the sixth round of the World Values Survey,¹ carried out in 51 countries between 2010 and 2014, showed that about 27% of respondents agreed that "a university education is more important for a boy than a girl," with shares ranging from 2% in Sweden to 56% in Pakistan and 59% in Haiti (63, 64).

Pregnancy among adolescent girls can also spell the end of their education in many countries. This might be due to explicit policies or laws that prohibit pregnant girls from attending school, or to barriers they encounter when attempting to re-enter the education system after the birth of their child. This can include discrimination among teachers and schools or a lack of child care or age-appropriate alternative education pathways that mainstream new mothers back into formal education. Approximately 12 million girls aged 15 to 19 years—and at least 777 000 girls under 15 years of age—give birth each year in developing regions (*39, 65*). As access to education is increased, efforts must be made to end school-related gender-based violence, which has far-reaching impacts on children and young people, including affecting their mental and physical well-being, education and health, including HIV status and early pregnancy (66).



LESSONS FROM THE EBOLA RESPONSE SHOW THAT EDUCATION DISRUPTIONS THREATEN ADOLESCENT GIRLS

The COVID-19 pandemic poses a significant threat to education, particularly the education of girls in low- and middle-income countries. Country-wide school closures implemented to fight the spread of the virus in more than 190 countries have led to more than 1.57 billion learners being out of school, including 743 million girls (67, 68). More than 111 million of these girls are living in the world's least developed countries, where there are already significant gender disparities and multiple barriers to girls accessing and staying in education (68).

The impact of this period of disrupted education will be far-reaching, and is likely to hit marginalized girls the hardest (69). Lessons learned from the Ebola crisis show that school closures can lead to increases in gender-based violence, teenage pregnancies, child marriage, exploitation and other forms of abuse against adolescent girls (including online sexual exploitation and grooming). School closures may be especially devastating for girls with greater vulnerabilities, such as refugees, internally displaced persons, returnees and girls living with disabilities (70).

While school gates will eventually reopen, some girls may never return to school. The Ebola crisis illustrated that the high burden of unpaid domestic labour carried by girls and young women, including caregiving responsibilities, negatively impact home learning, causing girls to fall behind (71). In countries where limited social protection measures are in place, economic hardships caused by crises often force families to re-assess the financial and opportunity costs of educating their daughters, leading to school dropouts (68).

Extreme poverty, exacerbated by the pandemic, can also drive harmful practices, such as child or early marriage or girls engaging in transactional sex. For example, Human Rights Watch research in several African countries shows that child marriage and resulting early pregnancies increase significantly during crises (72). Similarly, the Malala Fund drew on data from the Ebola epidemic in Sierra Leone to estimate that approximately 10 million more secondary school-aged girls could be out of school after the COVID-19 pandemic if dropouts increase by the same rate (73).

The spike in teen pregnancies during Sierra Leone's Ebola outbreak increased calls for the country to end its ban on pregnant girls attending secondary school. In December 2019, a court of the Economic Community of West African States ordered Sierra Leone to establish nationwide programmes to help pregnant girls return to school (74). A few months later, Sierra Leone's leaders announced an end to the school ban (75).

Working without pay or protections

Unequal gender norms dictate the roles of women and girls within households in multiple contexts around the world, assigning higher levels of domestic work and caregiving responsibilities, denying women the freedom to enter and remain in the labour force on terms that suit their needs, and ultimately impacting women's economic independence, security and control.

The sixth round of the World Values Survey found that half of respondents agreed or strongly agreed with the statement that "when a woman works for pay, the children suffer." The idea was widespread in India and countries in the Middle East, such as Jordan, where more than 80% of respondents agreed or strongly agreed with the statement (63).

There is a significant gender gap in the global labour force. Based on data from 84 countries, 95% of men aged 25 to 54 years are in the labour force, compared to just 52% of women (76). The main reason reported by women for being out of the labour force was unpaid care work (77).

Women perform 76.2% of the total hours of unpaid care work—more than three times as many as men (78). Data from 64 countries indicate that 16.4 billion hours per day are spent on unpaid care work, the equivalent of more than 2 billion people working for eight hours a day with no remuneration. Were such services to be valued on the basis of an hourly minimum wage, they would amount to 9% of global GDP or US\$ 11 trillion (purchasing power parity in 2011) (78).

Of the women who are in the workforce, more than half are in the informal economy, often in jobs that lack security or rights. About 60% of countries lack legislation that ensure equal opportunities in hiring practices and require equal remuneration for work of equal value (79). Data from 13 countries suggest that women living with HIV are less likely to be employed than men living with HIV and have less economic autonomy than their male counterparts (80).

Transgender persons in many countries in the world also suffer high levels of discrimination from employers, forcing them into poverty and, in some cases, resulting in individuals turning to sex work to support themselves and their families (81). Transgender sex workers are among the most marginalized and vulnerable sex workers due to widespread social and structural stigma, underpinned by transphobia (82). Unemployment among transgender people living with HIV is also particularly high (80).



CHAMPION PROFILE

FAMILY PLANNING FOR WOMEN LIVING WITH **HIV UNDER** LOCKDOWN IN MOROCCO

Fadoua Bakhadda (middle) and staff at the Moroccan Family Planning Association discuss strategies for reaching young people in Morocco. Credit: Francois Beauraim/IPPF women. A network of more than 900 youth activists refers young people to the Moroccan Family Planning Association for HIV testing, while leaders within the local community of

people living with HIV refer women

gender-based violence. Support to

women living with HIV also includes

free contraceptives, STI screening, and

A primary concern during lockdown has been ensuring that people living with

living with HIV are able to safely deliver

their babies without risk to their own

health (including COVID-19 exposure) and without risk of vertical transmission

The psychological impact of disrupted

including cases of attempted suicide.

In response, the Moroccan Family

services has been significant,

HIV still have access to antiretroviral medicines, and that pregnant women

other sexual and reproductive health

services.

of HIV.

living with HIV to services for HIV and

Planning Association has prioritized psychological services, working with doctors and psychologists to provide counselling and support services.

"One woman living with HIV called us in a panic, crying and telling us she will die because of the coronavirus," recalls Fadoua. "We went to her and took her to hospital, where she stayed for 36 hours. When she returned home, our team visited her every day to offer primary care for bedsores."

Reflecting on the challenges of COVID-19, Fadoua explains that "vulnerability assessments are not the same in periods of crisis. Priorities need to be reviewed and contingency plans are a must. For women living with HIV, their concerns during this crisis have been more about gender-based violence and the health and safety of their children. They worry more about keeping their babies safe from HIV and COVID-19 rather than about themselves."

Lockdown measures in Rabat, Morocco, are flattening the COVID-19 curve, but they are also making it more difficult for women to access sexual and reproductive health services. The Moroccan Family Planning Association has been working throughout the lockdown to ensure continued access to services for the most vulnerable. Services quickly switched to telephone and online formats, providing telemedicine and gender-based violence screening, referrals and athome services.

"Everyone is under crisis, but some are suffering more than others," says the Association's executive director, Fadoua Bakhadda. "Vulnerable people feel that directly accessing the services they've become used to is more difficult than ever. Doctors are busy with COVID-19 and not giving much attention to them."

The association's HIV services are focused on young people and pregnant



Comprehensive approaches to empowerment and health

Realization of the rights of women in all their diversity requires action on multiple fronts: (a) uprooting harmful gender norms and patriarchal systems that perpetuate discrimination and violence; (b) reforming laws, policies and institutional practices; (c) building integrated services that meet diverse needs; (d) keeping girls in school; and (e) building economic empowerment and autonomy.

A comprehensive package for sexual and reproductive health and rights

Sexual and reproductive health and rights are core to the empowerment of women and adolescent girls in all their diversity, to the enjoyment of their human rights, and to building gender-equal societies and economies. They must be part of universal health coverage. Investments in sexual and reproductive health yield enormous individual, social and economic returns across generations (1). Beyond the immediate health benefits are long-term benefits, such as increases in education, earnings and savings at the individual and family levels, and increases in economic growth and reductions in poverty at the societal level (83).

The United Nations Population Fund (UNFPA) and a panel of experts convened by the Guttmacher Institute and the Lancet recommended in 2018 a comprehensive package of quality sexual and reproductive health and rights services that are: (a) accessible and gender-responsive; (b) free from coercion and stigma and discrimination; (c) grounded in a human-rights-based approach; and (d) linked to other relevant services. The package is built around a definition of sexual reproductive health and rights that addresses violence, stigma and discrimination, respect for bodily autonomy, the rights of people to express their individual sexuality, and the sexual and reproductive health and rights of neglected groups (e.g., adolescent girls, LGBTI individuals, those living with disabilities, and people living with HIV) (1, 4).

Comprehensive sexuality education

Comprehensive sexuality education is a key element of good quality education and a vital component of sexual and reproductive health and rights. It is cost-effective and improves sexual reproductive health outcomes, including delayed initiation of sexual intercourse, decreased number of sexual partners, reduced sexual risk-taking and increased use of condoms and contraception, all of which result in reduced rates of STIs, HIV infections and unintended pregnancies (15, 84, 85).

Studies show that taking a rights-based approach in comprehensive sexuality education programmes leads to short-term positive effects on knowledge and attitudes, including increased knowledge of one's rights within a sexual relationship, increased communication with parents about sex and relationships, and greater self-efficacy to manage high-risk situations (86). There are also longer term positive effects on psychosocial and some behavioural outcomes (87).

Evidence also shows that sexuality education has the greatest impact when school-based programmes are complemented with community elements, including condom distribution, providing training for health providers to deliver youth-friendly services, and involving parents and teachers (88). According to a United Nations Educational, Scientific and Cultural Organization (UNESCO) review, multicomponent programmes—especially those that link schoolbased sexuality education with youth-friendly health services that are not school-based—are particularly important for reaching marginalized young people, including those who are not in school (*85*).

Comprehensive sexuality education that emphasizes gender, power and rights has been found to have a greater likelihood of reducing rates of STIs and unintended pregnancy (89). Studies also suggest that comprehensive sexuality education may have the potential to: (a) prevent and reduce gender-based and intimate partner violence and discrimination; (b) support selfefficacy, confidence and gender-equitable norms; and (c) teach students to build stronger and healthier relationships (90).

Gender-focused programmes are substantially more effective than so-called gender-blind programmes at achieving these health outcomes because they include transformative content and teaching methods that support students to question social and cultural norms around gender and to develop gender-equitable attitudes (90).

LAYERING INTERVENTIONS IMPROVES DREAMS FOR ADOLESCENT GIRLS AND YOUNG WOMEN

Adolescent girls and young women in sub-Saharan Africa are more than twice (2.4 times) as likely to acquire HIV than their male peers. While individual interventions have shown promise in addressing aspects of their HIV risk, no single intervention has dramatically reduced new HIV infections among this vulnerable group (91).

Momentum is growing for a comprehensive, multisectoral approach that reaches beyond the health sector, and that is gender-transformative, rightsbased and tailored to address the multiple social, economic and structural drivers that fuel the HIV risk of adolescent girls and young women. Studies of social protection programmes have shown that layering and combining social protection elements with health-care interventions and community-based activities can amplify benefits, especially in relation to HIV, with significant impacts noted among adolescent girls and young women (92, 93).



The DREAMS partnership uses a multisectoral layering approach to reduce HIV incidence among vulnerable adolescent girls and young women in districts with high HIV incidence. Credit: PEPFAR

Since 2015, the United States President's Emergency Plan for AIDS Relief (PEPFAR) has invested more than US\$ 900 million in a multisectoral layering approach to reduce HIV incidence among vulnerable adolescent girls and young women in districts with high HIV incidence in 15 countries through the DREAMS (Determined, Resilient, Empowered, AIDS-Free, Mentored and Safe) partnership.² Each DREAMS country team develops a core package, including primary services by age group (10 to 14 years, 15 to 19 years and 20 to 24 years), which are made available to all participants. Secondary interventions are also made available that build upon the primary services, depending on the individual's needs.

Each core package is designed to empower adolescent girls and young women, reduce their HIV and related risks (e.g., gender-based violence), strengthen families and mobilize communities for positive change. It also aims to reduce HIV risk of their likely male sexual partners by leveraging HIV services supported by PEPFAR. The core package also includes contextual services for parents, caregivers and the wider community, as well as linkages to HIV services for male partners, to keep adolescent girls and young women HIV-free and safe from violence (Figure 4.6).

For example, in Kenya, an 18-year-old DREAMS beneficiary is assigned to a mentor-led safe space, where she is connected with a group of similarly aged young women who meet regularly with the mentor. During the safe space meetings, she receives an evidence-informed HIV and violence prevention curriculum and information about condoms, contraception and PrEP. She also receives lessons on basic financial literacy, either in her safe space or in another group setting. For clinical services, she is actively linked by her mentor to a nearby facility, and she also receives some services at the safe space. Additional needs-based services that she may receive include educational subsidies and post-violence care, and contextual services are made available to her parents, male partner and community members to build a supportive environment.

2 DREAMS is implemented in Botswana, Côte d'Ivoire, Eswatini, Haiti, Kenya, Lesotho, Malawi, Mozambique, Namibia, Rwanda, South Africa, United Republic of Tanzania, Uganda, Zambia and Zimbabwe.



Hadijah (far left), a mother of four children, lives in Mityana District in Uganda. She dropped out of school after becoming pregnant with her first child and engaged in transactional sex to help makes ends meet. Hadijah enrolled in DREAMS and received parenting and vocational skills training, as well as HIV testing and prevention and family planning services. Hadijah is now a safe space sports coordinator, the captain of her netball team, and runs a catering business. Credit: PEPFAR

There is encouraging evidence on the benefits of layering multisectoral interventions. New HIV diagnoses among adolescent girls and young women have declined by 25% or more in nearly all geographic regions where DREAMS is implemented (94). Studies in multiple DREAMS settings show outcomes that include stronger uptake of HIV testing and improved knowledge of HIV status, reductions in transactional sex and more consistent condom use (95, 96). In Kenya, DREAMS has demonstrated significant reach among adolescent girls and young women in urban and rural settings, as well as rapid and sustained increases in knowledge of HIV status: an increase of 30% was documented in urban settings, and a 12% increase was seen in rural settings (95). In both settings, sharper increases occurred among adolescents (<18 years) than among their older peers.

Evidence is also emerging about the influence that specific combinations of programme components have upon different HIVrelated outcomes. In urban Zambia, for example, layering educational and economic interventions on top of safe spaces or social asset-building activities resulted in a reduced likelihood of HIV-risk behaviours among adolescent girls, including reduced transactional sex, increased consistent condom use and increased HIV testing (97).

For girls aged 15 to 19 years who received youth-friendly health services, completed the social asset-building curriculum, and received economic and educational support, the likelihood of recent HIV testing increased from 73 to 83% (96) (Figure 4.7). Likelihood of consistent condom use also increased, from 33% to 57%, among those aged 15 to 19 years who received economic support, completed the social asset-building curriculum, and received educational support (96) (Figure 4.8). The girls aged 15 to 19 years least likely to report engaging in transactional sex were those who received education subsidies and social protection and completed the social asset-building curriculum, or those who received economic support but did not complete the social asset-building curriculum, or those who received economic support but did not complete the social asset-building curriculum, or those who received economic support but did not complete the social asset-building curriculum (96).

Evidence also indicates that uptake of multiple, layered services tends to increase over a participant's time in DREAMS. In Uganda, for example, 88% of participants aged 15 to 19 years who had spent more than 24 months in the DREAMS programme had completed both the primary and secondary packages (98). As DREAMS programmes mature and adapt over time, implementing

FIGURE 4.6

Schematic outline of the DREAMS approach to empowering girls and young women to reduce their risk of HIV infection

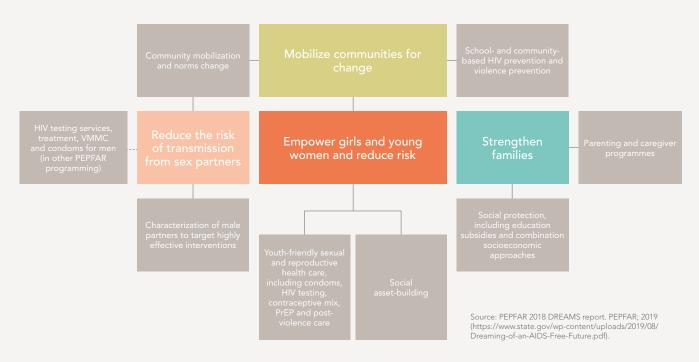
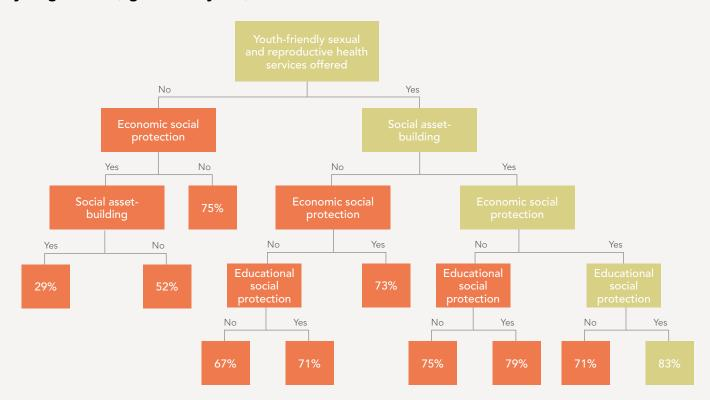


FIGURE 4.7

Optimal programme components to increase HIV testing among urban adolescent girls and young women (aged 15-19 years), Zambia, 2018



Source: Mathur S, Pilgrim N, Heck CJ, Patel SK, Musheke M. What is the effect of layered prevention interventions on HIV risk among adolescent girls in Zambia? IAS 2019, Mexico City, 21–24 July 2019. Abstract TUAC024.

Note: Figures indicate the proportion of adolescent girls and young women reporting HIV testing after receiving programme components.

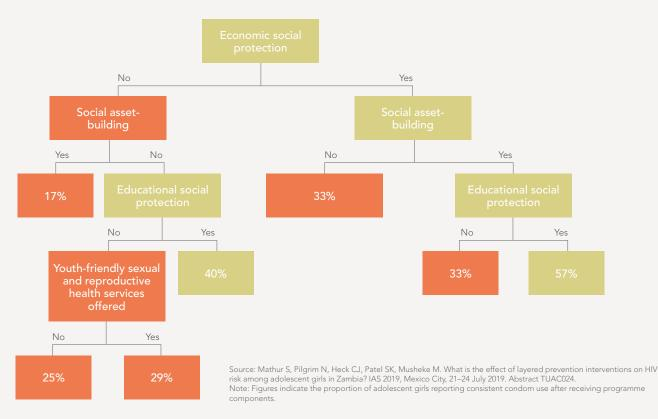
partners are also able to improve their delivery of layered services, which results in increased uptake. This has particularly been noted for the addition of new, non-health interventions, such as safe spaces, mentoring and social protection (99).

In Uganda's Mukono District, 20-year-old Nakitto was unemployed and engaged in transactional sex to meet her basic financial needs. She enrolled in DREAMS and began attending a weekly safe space meeting with a mentor and 27 peers. Through the safe space, Nakitto learned about HIV transmission, received an HIV test, joined a savings group and received training to become a hair dresser. She now earns enough money to support herself and her family, and is working towards owning her own salon.



Nakitto, 20, received layered support from DREAMS. She now earns enough money to support herself and her family, and is working towards owning her own salon. Credit: PEPFAR

FIGURE 4.8 Optimal programme components to increase consistent condom use among urban adolescent girls and young women (aged 15–19 years), Zambia, 2018



Service integration

Integration of HIV and sexual and reproductive health services has improved service uptake and health outcomes in a variety of settings.

A recent systematic review found that the integration of HIV testing into family planning services is feasible, and that it has the potential for positive joint outcomes (100). In Namibia, integrated HIV and sexual and reproductive health services improved accessibility, quality of antenatal care and nurse productivity, while reducing stigma and discrimination and time spent in health facilities—all without compromising the uptake of care or services (101). In Zambia, a study that compared integrated family planning and HIV testing and counselling services found that integration was more efficient than vertical service provision, and that it increased the likelihood of clients accessing some additional needed health services (102).

Integrated approaches adapted for adolescent girls and young women can be especially effective. In Cape Town, South Africa, youth clinics had 3.7 times more contraception visits and 1.9 times more voluntary counselling and testing visits than primary health-care facilities (103).

Several studies and reviews have emphasized that the success of integration depends on contextual factors, including the strength of local health systems, supportive management and the integrity of logistical systems (104–106). When the Zvandiri community peer support initiative in Zimbabwe linked HIV testing and treatment services with sexual and reproductive health, mental health and social protection services, the intervention group was almost four times more likely to adhere to HIV treatment (107). Group members also reported significant increases in confidence and selfesteem.

Gender-based violence prevention programmes and services for gender-based violence survivors also need to be integrated with sexual and reproductive health and HIV services as part of a broader intersectoral response. Broader intersectoral linkages should include legal aid, justice, education, financial and other social protection, safe housing and psychosocial support or care.

Engaging men and boys within gendertransformative approaches

Several programmes—including SASA!, Stepping Stones, Program H and One Man Can—have illustrated that community-wide interventions engaging both women and men can change harmful social norms, reduce gender-based violence and prevent HIV. An evaluation of the Safe Homes and Respect for Everyone (SHARE) project in Uganda found reductions in physical and sexual intimate partner violence reported by women of 21% and 20%, respectively (108). By challenging unequal gender norms and helping link women to services, the Rural Response System (RRS) in central and coastal areas of Ghana has reduced physical and sexual intimate partner violence and male controlling behaviour. Women also report decreased levels of depression under the programme. A trained Community-Based Action Team (COMBAT) nominated by the community (both women and men) facilitates activities in the community around gender, violence against women and girls, and the law. Counselling is also provided for couples experiencing "strife" and violence (108).

In conflict-affected communities in the Democratic Republic of the Congo, faith leaders have been trained to model and communicate gender equality and nonviolence. Evaluations show that this approach has halved physical and sexual intimate partner violence and changed attitudes that justify domestic violence and male entitlement to sex (108).

Gender-transformative approaches that address the causes of gender-based power imbalances and work to transform harmful gender roles, norms and relations have been shown to impact a range of health- and gender-related behavioural outcomes, including improving protective sexual behaviours and reducing HIV and STI risk (109, 110). A recent study of efforts in Rwanda to promote male engagement in reproductive and maternal health and violence prevention led to significant impacts, including: (a) reductions in physical and sexual intimate partner violence experienced by women; (b) improvements in women's antenatal clinic attendance and men's accompaniment during antenatal clinic visits; (c) use of modern contraceptives; and (d) partner support during pregnancy (111). It also found a decrease in men's

"MULTIPLE AND INTERSECTING OTHER FORMS OF DISCRIMINATION—SUCH AS THOSE BASED ON INCOME, RACE, AGE, ETHNICITY, DISABILITY, SEXUAL ORIENTATION AND GENDER IDENTITY—ARE HOLDING BACK HIV RESPONSES."

130

dominance in household decision-making and improvements in the household division of labor.

A systematic review found that the gendertransformative programmes that were most effective take a socioecological approach, whereby gendered power imbalances are not viewed in isolation within male and female partner relationships; rather, they are also addressed as occurring in families, communities and society at large, including in policies and laws at the local, subnational and national levels. It also found that critical reflection on gender norms, integration of multiple components and inclusion of the target audience in the design of the programme produce the most effective results (110).

However, such male engagement efforts are few and far between. A recent global systematic review of sexual and reproductive health interventions involving men and boys found that only 8% of them included components to transform gender relations and unequal power dynamics, with most of the latter activities focused on HIV and addressing violence against women (112).

Meaningful engagement of men and boys is needed to secure gender-equitable attitudes and behaviours, challenge harmful gender norms, refrain from and oppose gender-based violence, and build respect for women's sexual and reproductive health and rights and decisionmaking. Gender-transformative approaches can convince men and boys to become agents of change for gender equality.

Improving access to education

Substantial progress has been made towards improving access to education for girls and moving towards gender parity within education systems. This has been accomplished through sustained efforts to establish policies and programmes aimed at changing social attitudes, to provide financial support to female students and to make schools more accessible to girls (113).

For example, the Government of Sierra Leone recently overturned a law excluding pregnant girls from school. The decision marked a movement towards evidence-informed interventions as part of plans to build an inclusive education system where all children—regardless of their class, ethnicity, tribe, disability, location, gender, or reproductive or parenting status—are able to live and learn in safety and with dignity (114).

Multiple studies have shown that cash transfers can be an effective method for keeping young people, particularly girls, in school, improving their academic outcomes, increasing their use of health services, delaying their sexual debut, reducing early marriage and teen pregnancy, and promoting safer sexual behaviours (115, 116). In 2019, 47 countries were implementing cash transfer schemes that focused on young women: 22 were in sub-Saharan Africa and 13 were in Latin America and the Caribbean (117).

Evidence around the impact of cash transfers on HIV risk has been limited (118). However, recent studies in Eswatini and the United Republic of Tanzania have found a positive link between cash transfers and reduced HIV risk. The Sitakhela Likusasa study in Eswatini found that cash transfers linked to school attendance reduced HIV infections among recipients by as much as 25% compared to those who were not eligible to receive the incentive (116). Participants who received cash transfers and who were entered into a raffle if they remained STI-free were 38% less likely to acquire HIV than the control group (116). The incentives also contributed to reductions in teen pregnancies and enabled more pregnant participants to return to school after giving birth (116). These results highlight the interconnectedness of interventions in health, education and economic well-being, as well as providing evidence that keeping adolescent girls and young women in education significantly reduces their chances of acquiring HIV.

The United Republic of Tanzania study suggests that a PEPFAR-supported cash transfer and financial education programme—DREAMS Sauti/WORTH+—for adolescent girls and young women who are out of school reduced HIV risk by reducing participant engagement in transactional sex. Reduced transactional sex was also linked to increased empowerment through the financial education component, and a reduction in dependence upon male sex partners to meet basic needs (*119*).

Laws and policies

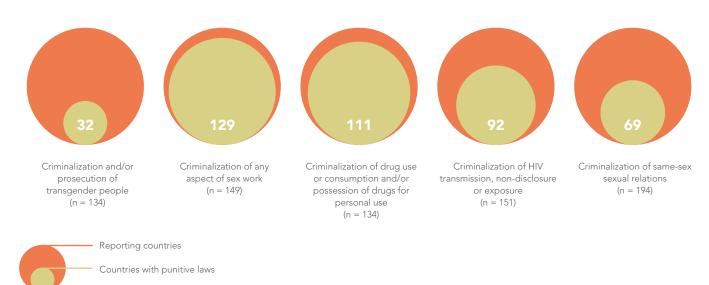
Laws and policies that promote and protect human rights can improve the well-being and health of people, reduce their vulnerability to the HIV epidemic and other major health threats, and enhance the reach, quality and effectiveness of important health services. Unfortunately, criminal laws exist in many countries that violate the rights of people living with HIV and people at risk of HIV infection (Figure 4.9). Such laws and policies undermine privacy, confidentiality and bodily integrity, and they prevent people from accessing and using the services they need to protect their health and well-being. Some limit the sexual and reproductive choices of women and girls; others criminalize people on the basis of their sexual identity or gender expression, or for selling sexual services or using illegal drugs.

Progress has been made in repealing punitive and discriminatory laws in some countries. The Colombia Constitutional Court recently removed the section of the criminal code that criminalized HIV and tuberculosis transmission, ruling that it was unconstitutional and violated the principles of equality and non-discrimination. The Court also established that the law violated the sexual rights of people living with HIV and was ineffective in meeting any public health objectives (120). However, as new public health challenges emerge, old challenges resurface. As the COVID-19 pandemic unfolds, some countries have taken the short-sighted step of using criminal law to sanction COVID-19 exposure and transmission, including the extreme case of a South African businessman arrested for attempted murder after allegedly testing positive for COVID-19 and then returning to work (*121, 122*). Such state actions could discourage people from seeking testing and undergoing contact tracing. This has been the reality for millions of people living with HIV for decades.

Criminalization of HIV non-disclosure, exposure and transmission

Among 151 reporting countries, 92 continue to criminalize HIV exposure, transmission and nondisclosure—all grave violations of the rights of people living with HIV that also frustrate efforts to control HIV epidemics. These laws reinforce stigma and discrimination against people living with HIV and those more vulnerable to HIV infection. These laws are contrary to up-to-date knowledge on the science of HIV-related risks and harms, and they have adverse impacts on public health. Fear of prosecution can deter people living with HIV, or those most at risk of HIV infection, from

FIGURE 4.9



Countries with discriminatory and punitive laws, global, 2019

Sources: UNAIDS National Commitments and Policy Instrument, 2017 and 2019 (see http://lawsandpolicies.unaids.org/); supplemented by additional sources (see references in Annex).

talking openly to their physicians or counsellors, disclosing their HIV-positive status or using available HIV testing and treatment services (123–125).

Women interact with health-care systems more frequently than men, and they are more likely to be tested for HIV than men. This means they often are the first person within a couple to know their HIV-positive status (42). Fear of violence, loss of property, loss of child custody and rejection by family and community can prevent women living with HIV from disclosing their status. In countries where non-disclosure of HIV status is criminalized, these fears are compounded by the additional threat of prosecution. Despite these risks, women and girls living with HIV are among the least likely to access legal services (42).

Laws that fuel harmful gender norms

Unequal gender norms that underpin violence are often formalized in systems of power. For example, 19 countries have legal provisions that require a married woman to obey her husband (126), 35 countries do not have legislation that specifically addresses domestic violence (126), and 66 countries that do have domestic violence legislation do not explicitly criminalize marital rape (127).

Women's access to land and other productive resources has been linked to gains in sustainable development, the response against HIV and efforts to address gender-based violence (*128*). Despite this, their access to economic opportunities continues to be restricted by laws and customs in many countries. Customary laws and practices inhibit their access to land in 90 countries, daughters do not have the same inheritance rights as sons in 34 countries, and widows do not have inheritance rights in 36 countries (*42*).

Criminalization of sex work

Sex work is criminalized or otherwise punished through a variety of laws in most countries globally. At least 129 of 149 countries with available data currently have laws that criminalize some aspect of sex work. Criminalization of sex work increases both the risk of sex workers acquiring HIV and their vulnerability to violence perpetrated by clients, police and other third parties (*129*). For example, a 2020 sociobehavioural study of 7259 female sex workers across 10 sub-Saharan African countries showed that increasingly punitive and nonprotective laws on sex work—in combination with the stigma and discrimination associated with them—increase HIV risk for sex workers (130).

The criminalization of the clients of sex workers also has been repeatedly shown to have negative effects for sex workers in terms of their safety, health and overall living conditions (131). Where any aspect of sex work is criminalized, sex workers lack legal protections against violence, discrimination and abuse. Not recognizing sex workers as legitimate workers also denies them the basic health and social safety nets provided to other workers, an exclusion that is particularly harmful during economic downturns and COVID-19 lockdowns (132). Sex work criminalization thus contributes to other rights violations, including denial of housing, security, privacy and access to health services (133).

According to a review of research conducted between 1990 and 2018, repressive policing of sex workers is also associated with an increased risk of sexual and physical violence (from clients or other parties) for sex workers, and with reduced condom use during paid sex. Where sex work is criminalized—either through the criminalization of the sex worker or of the client—the threat of harassment by police and arrest drives sex workers to operate in isolated locations, disrupting peer support networks and service access, and limiting risk reduction opportunities (131).

The decriminalization of sex work is a key component for securing rights, health and safety at work for sex workers, and for achieving their self-determination, amplifying opportunities for outreach and peer education, increasing transparency and reducing stigma and discrimination (134). Decriminalization also reduces the risk of HIV infection, with modelling studies suggesting that decriminalizing sex work could avert 33-46% of HIV infections over 10 years (135). In China, the government ended a policy that allowed police to incarcerate sex workers for up to two years without charge, following nongovernmental organization advocacy, while the Northern Territory in Australia recently decriminalized sex work.

RECOGNIZING SEX WORK AS WORK IN AUSTRALIA'S NORTHERN TERRITORY

In 2019, Australia's Northern Territory became one of a handful of jurisdictions globally to decriminalize sex work, recognizing it as work. The Northern Territory's Sex Industry Act 2019 and amendments to related legislation will remove punitive police registration and provide sex workers with the industrial protections afforded to other professions, securing their rights to health and safety at work, and supporting their access to justice.

Sex workers, including Aboriginal and migrant sex workers, played a central role in achieving this rights-based legal and policy reform, and they were actively engaged in every step of the legislative process, informing stakeholders and legislators about the impact of different legislative approaches.

"We have been advocating for sex work to be fully decriminalized in the Northern Territory for over 20 years," explains Leanne Melling, Coordinator of the Sex Worker Outreach Programme Northern Territory (SWOP NT). "The decriminalization process in the Northern Territory has provided a powerful example of collective sex worker advocacy in action. Achieving this has required meaningful and active consultation with us, as sex workers, and our organizations."

Sex workers, SWOP NT and the Sex Worker Reference Group, supported by Scarlet Alliance, lobbied political parties and unions. This resulted in motions in support of sex workers' rights and full decriminalization, including the commitment to repeal the Northern Territory Prostitution Regulation Act 1992 and to develop new, safer legislation. The negotiation of closed sessions in government hearings allowed street, private, agency, parlour and brothel-based sex workers to present case studies on the impact of the criminalization of sex work on their health, safety and rights, and to articulate how reforms can mitigate those issues, without fear of prosecution.

"The Government and other stakeholders took a strong partnerships approach, which allowed us to move together to ensure legislative reforms would work to protect all sex workers, as well as the wider community," says Melling. "We prepared formal submissions, briefing papers and guides for sex worker safety at work via community education stalls and info kits that informed submissions to Parliamentary Committees from individual sex workers, sex worker organizations and multiple other sectors."

"Everyone deserves to be safe at work," explains the Honourable Natasha Fyles, Attorney General and Minister for Health for the Northern Territory Government, "but until our 2019 reforms, sex workers weren't afforded that right. Being a sex worker is a recognized profession in the Northern Territory, [but] workers had no protection and minimal rights. This is why we worked hard to deliver a safer and more sustainable framework for sex workers, their industry and the wider community."

FEATURE STORY

Sandra Nelson, a Member of the Northern Territory Legislative Assembly, shows her support for sex workers' rights and decriminalization of sex work. Politicians who supported passage of the Sex Industry Act 2019 wore hand-painted badges with the red umbrella that is a symbol for sex workers' rights.



The passing of the Sex Industry Act 2019 does not mark the end of the fight for sex workers' rights in the Northern Territory. For the full benefits of a decriminalized system to be realized, there are a number of additional intersecting protections that need to be achieved to ensure that sex workers have the same rights and industrial protections as other workers. This involves amendments being made to related Northern Territory legislation and policies, as well as the development of Work Health and Safety Guidelines. Sex workers are continuing to work with government and relevant stakeholders to ensure the intent and benefits of the Act are fully understood and implemented without discrimination.

"Sex workers in the Northern Territory will continue our advocacy to reduce systemic stigma and discrimination, including amendments to the Anti-Discrimination Act to ensure protections against vilification," says Melling. "The Northern Territory decriminalization model, when implemented, will not criminalize street-based workers or migrant sex workers, and will leave no sex worker behind."

Criminalization of same-sex sexual relations

At least 69 countries have laws that criminalize same-sex sexual relations. These laws undermine the basic human rights of lesbians, bisexual women, transgender persons, and gay men and other men who have sex with men.³ Such legislation and related regulations reinforce gender stereotypes and foster a climate where hate speech, violence, forced anal examinations and discrimination are condoned and perpetrated with impunity by both state and non-state actors (136). They create barriers to reporting abuse or sexual violence (by both public and private actors), and they can prevent people from accessing public health services-including those for HIVout of fear of stigma and discrimination, abuse, arrest or violence. Criminalization and homophobia can also force lesbian and bisexual women into heterosexual marriages with little or no control over their sexual and reproductive choices, which can leave them at risk of marital rape (42).

Whether a legal environment is enabling or restrictive can have a significant effect on HIV outcomes. A recent study in Africa of gay men and other men who have sex with men showed that among those who were HIV-positive, knowledge of HIV status was three times higher in countries with the least repressive LGBTI laws than it was in the countries with the most repressive LGBTI laws (137).

Transgender people across the world are subjected to intersecting punitive and discriminatory laws and policies that limit their freedoms, including bodily autonomy, legal identity, privacy and self-expression. In 2019, transgender people were criminalized and/or prosecuted in 32 of 134 countries with available data. Transgender people are often targeted under laws criminalizing same-sex sexual activity, while vague wording in some penal provisions also hands law enforcement agencies significant powers when deciding how they define and enforce these laws, leaving transgender people vulnerable to arbitrary and discriminatory arrest, disproportionate enforcement measures and police brutality (42). Transgender people who are victims of criminal acts often face discrimination and abuse when seeking assistance from the

legal system. In prison settings, these challenges are often exacerbated: significant numbers of transgender people in correctional institutions report abuse committed by criminal justice personnel, including discrimination, harassment, assault and a lack of protection from other prisoners (138).

At least nine countries constitutionally prohibit discrimination on the ground of sexual orientation, and a total of 74 have laws prohibiting employment discrimination on the grounds of sexual orientation (139). In 2019, the World Association for Sexual Health endorsed the Declaration on Sexual Pleasure, which affirms sex as a natural part of human experience and sexual pleasure derived from consensual and voluntary sexual behaviour as a universal right for all persons reaching the age of consent. It also affirms the rights of all people of diverse sexual orientation and gender identity to self-expression and the freedom to take the sexual partner of their choice (140).

On 11 June 2019, the High Court of Botswana decriminalized consensual same-sex sexual acts, determining that the provisions that criminalized "carnal knowledge against the order of nature" were incompatible with the Constitution of Botswana, and that they were in opposition to its fundamental freedoms clause (Article 3), right to privacy clause (Article 9) and non-discrimination clause (Article 15) (141). In line with numerous precedents, the Court ruled that the term "sex" should be "generously and purposively interpreted to include 'sexual orientation'" (142). That same month, Iceland's parliament passed a law that makes it easier for transgender people to change their legally registered gender and access health care that is specific to their needs (143).

Criminalization of drug use or possession

Drug use or consumption and/or the possession of drugs for personal use is specified as a criminal offence in 111 of 134 countries with available data, with 17 countries reporting that possession of a certain amount of drugs is allowed by law. Repressive enforcement of drugs laws, including harsh criminal penalties and the registration of convicted drug users, force people who use drugs away from public health services into

3 Intersex people are not included because they are not criminalized for being intersex. However, intersex people can have various sexual orientations and gender identities that may result in their criminalization. The human rights and health challenges that intersex people often experience are associated with the medicalization and pathologizing of their intersex status. This may lead to medical procedures, including surgeries, that are often performed without informed consent, and that could lead to long-lasting negative consequences for their health and well-being.



hidden environments, increasing their risk-taking behaviours and heightening the chance of acquiring or transmitting HIV.

Recent research supports previous evidence that repressive street policing drives high-risk injection behaviours and creates barriers to harm reduction services, such as needle–syringe programmes and opioid substitution therapy (144, 145). In some contexts, police target facilities providing these services, harassing and detaining large numbers of people who use drugs in order to boost arrest numbers, which reinforces fears associated with seeking prevention and treatment services. Laws that prohibit the possession of injecting equipment also lead to multiperson use of injecting equipment or the unsafe disposal of contaminated injecting equipment (145). International and domestic antidrug policies are the leading cause of rising rates of incarceration of women (146). While men are significantly more likely than women to use, possess or sell drugs, it is women who are proportionately more likely to be imprisoned for drug-related convictions in nearly all countries where data were available (145). Some 714 000 women and girls are held in prisons and other closed settings, either sentenced or in pretrial detention—approximately 7% of the world's prison population. The number of women in prison has increased by about 53% since 2000, compared with around 20% for the male population (147).

Women who use drugs continue to face major challenges in accessing sexual and reproductive health services and the human rights-based, public health-focused and gender-responsive HIV prevention, treatment and care that they urgently need. Discriminatory laws, policies and practices, and multiple intersecting forms of violence, stigma and discrimination—including those related to accessing health, education, employment, and social and legal protection services, or when interacting with law enforcement—are among the barriers that have a significant negative impact on their access to health care.

Countries that have adopted a human-rights based, gender-responsive and health-oriented approach to drug use—including the provision of comprehensive harm reduction services—are delivering better health outcomes for people who inject drugs (148). A coalition of UN Member States, the World Health Organization (WHO), the United Nations Development Programme (UNDP), UNAIDS, the International Centre on Human Rights and Drug Policy at the University of Essex, and leading human rights and drug policy experts developed the *International guidelines on human rights and drug policy*, which provide a comprehensive set of international legal standards for placing human dignity and sustainable development at the centre of Member State responses to illicit drug economies. The 2019 *Guidelines* cover a diverse set of substantive issues ranging from development to criminal justice and public health (149). The International Drug Policy Consortium reported in January 2020 that 29 countries have adopted various drug decriminalization models (150).

Consent laws

Age of consent laws dictate the age at which people can consent to and access health services



without parental permission. While these laws aim to protect young people, in practice, they actually create a barrier to accessing comprehensive sexuality education, sexual and reproductive health, and HIV prevention, testing and treatment services. Reducing the age when a person can autonomously consent has been shown to improve health-seeking behaviours. A 2019 study of national age of consent laws for HIV testing in sub-Saharan Africa showed a 74% increased likelihood of HIV testing among adolescents aged 15 to 18 years in instances where the age of consent for testing is under 16 years compared to countries where it is 16 years or older (151). Spousal consent laws similarly compromise the rights of women and adolescent girls to health and privacy, making them less likely to seek sexual and reproductive health information and services, including contraception, thus exposing them to unwanted pregnancies, unsafe abortions, and HIV and other STIs. Five countries reported to UNAIDS in 2019 that they have laws requiring spousal consent for married women to access any sexual and reproductive health service.



RESPONSES TO THE COVID-19 PANDEMIC CAN THREATEN THE RIGHTS AND LIVELIHOODS OF THE MOST VULNERABLE

The global HIV response has generated a strong body of evidence in support of a human rights-based and gender-responsive approach to tackling communicable diseases. It has also illustrated the negative impacts of excessive and ineffective criminal laws on human rights and public health.

The COVID-19 crisis has drawn into sharp focus the dangers posed by deep inequalities in the realization of individual and collective health rights. In some contexts, the policing of regulations aimed at controlling the spread of COVID-19 has penalized the most vulnerable in society, such as the homeless, those living in poverty, or those who are already marginalized, stigmatized or criminalized.

There have been alarming reports of the use of police powers to harass, harm and arrest vulnerable and criminalized groups, such as sex workers, people who use drugs, people living with HIV and LGBTI people. Sex workers all over the world are reporting increased discrimination and harassment, with reports of punitive crackdowns against sex workers resulting in raids on homes, compulsory COVID-19 testing, and arrest and threatened deportation of migrant sex workers (*152*).

Restrictions created for the response to COVID-19 have also been specifically used to target marginalized communities, such LGBTI people in some countries, undermining public health objectives and threatening the health and safety of these groups. For example, in Panama, where a gender-based confinement regulation called for men and women to stay at home on alternating days, transwomen have reported experiencing harassment or even being detained for allegedly being a male out on the wrong day (153, 154). In Hungary, the state of emergency was used to propose a new bill to remove the right of people to change their gender and name on official documents in order to ensure conformity with their gender identity, which is a clear breach of international human rights to the legal recognition of gender identity (155).

References

- 1. Sexual and reproductive health and rights: an essential element of universal health coverage. Background document for the Nairobi Summit on ICPD25 accelerating the promise. New York: UNDP; 2019.
- 2. Demographic and Health Surveys, 2014–2018.
- 3. Translating community research into global policy reform for national action: a checklist for community engagement to implement the WHO Consolidated Guideline on Sexual and Reproductive Health and Rights of Women living with HIV. Geneva: WHO; 2019.
- 4. Starrs AM, Ezeh AC, Barker G, Basu A, Bertrand JT, Blum R et al. Accelerate progress–sexual and reproductive health and rights for all: report of the Guttmacher–Lancet Commission. The Lancet. 2018;391(10140):2642-92.
- Women and HIV: understanding and addressing stigma—evidence from the Population Council. Washington (DC): Population Council; 2019 (https://knowledgecommons.popcouncil.org/cgi/viewcontent. cgi?article=1299&context=departments_sbsr-hiv, accessed 11 June 2020).
- 6. People Living with Stigma Index Surveys, 2011–2016.
- 7. Orza L, Bewley S, Chung C, Crone ET, Nagadya H, Vazquez M et al. "Violence. Enough already": findings from a global participatory survey among women living with HIV. J Int AIDS Soc. 2015;18(Suppl 5):20285.
- 8. Kendall T, Albert C. Experiences of coercion to sterilize and forced sterilization among women living with HIV in Latin America. J Int AIDS Soc. 2015;18(1):19462.
- Sileo KM, Fielding-Miller R, Dworkin SL, Fleming PJ. A scoping review on the role of masculine norms in men's engagement in the HIV care continuum in sub-Saharan Africa. AIDS Care. 2019;31(11):1435-46.
- 10. Pulerwitz J, Mathur S, Woznica D. How empowered are girls/young women in their sexual relationships? Relationship power, HIV risk and partner violence in Kenya. PLoS ONE. 2018;13(7):e0199733.
- 11. Durevall D, Lindskog A. Intimate partner violence and HIV in ten sub-Saharan African countries: what do the Demographic and Health Surveys tell us? The Lancet. 2015;3(1):E34-E43.
- 12. Pulerwitz J, Amaro H, DeJong W, Gortmaker SL, Rudd R. Relationship power, condom use, and HIV risk among women in the USA. AIDS Care. 2002;14(6):789-800.
- 13. McMahon JM, Volpe EM, Klostermann K, Trabold N, Xue Y. A systematic review of the psychometric properties of the Sexual Relationship Power Scale in HIV/AIDS research. Arch Sex Behav. 2015;44(2):267-94.
- 14. Progress of the world's women 2019–2020: families in a changing world. New York: UN Women; 2019 (https://www. unwomen.org/-/media/headquarters/attachments/sections/library/publications/2019/progress-of-the-worlds-women-2019-2020-en.pdf?la=en&vs=3512, accessed 11 June 2020).
- 15. Ensure universal access to sexual and reproductive health and reproductive rights: measuring SDG target 5.6. New York: UNFPA; 2020 (https://www.unfpa.org/sites/default/files/pub-pdf/UNFPA-SDG561562Combined-v4.15.pdf, accessed 11 June 2020). Based on population-based survey data from 2007–2018.
- 16. Male engagement and couple's communication in reproductive, maternal and child health in Nampula and Sofala Provinces of Mozambique. Findings from the Knowledge, Attitudes, Practices and Coverage Endline Qualitative Assessment. Maternal and Child Survival Program; 2019.
- 17. HIV and syphilis surveillance report. Mongolia; 2019. Preliminary results reported to UNAIDS.
- 18. Tarasuk J, Zhang J, Lemyre A, Cholette F, Bryson M, Paquette D. National findings from the Tracks survey of people who inject drugs in Canada, Phase 4, 2017–2019. CCDR. 2020;46(5):138.
- 19. Miller WM, Miller WC, Barrington C, Weir SS, Chen SY, Emch ME et al. Sex work, discrimination, drug use and violence: a pattern for HIV risk among transgender sex workers compared to MSM sex workers and other MSM in Guatemala. Glob Public Health. 2020;15(2):262-74.
- UNDP, IRGT, UNFPA, UCSF Center of Excellence for Transgender Health, Johns Hopkins Bloomberg School of Public Health, WHO et al. Implementing comprehensive HIV and STI programmes with transgender people: practical guide for collaborative interventions. New York: UNDP; 2015 (http://www.undp.org/content/dam/undp/library/HIV-AIDS/ Key%20populations/TRANSIT.pdf, accessed 11 June 2020).
- Transrespect versus transphobia: the social experiences of trans and gender-diverse people in Colombia, India, the Philippines, Serbia, Thailand, Tonga, Turkey and Venezuela. TvT Publication Series, Volume 9. Berlin: Transgender Europe; 2015 (https://transrespect.org/wp-content/uploads/2015/08/TvT-PS-Vol9-2015.pdf, accessed 11 June 2020).

- 22. Jewkes R, Dunkle K, Nduna M, Shai N. Intimate partner violence, relationship power inequity, and incidence of HIV infection in young women in South Africa: a cohort study. The Lancet. 2010;376(9734):41-8.
- 23. WHO, Department of Reproductive Health and Research, London School of Hygiene and Tropical Medicine, South African Medical Research Council. Global and regional estimates of violence against women: prevalence and health effects of intimate partner violence and non-partner sexual violence. Geneva: WHO; 2013.
- 24. Population-based surveys, 2014–2018.
- Global study on homicide: gender-related killing of women and girls. Vienna: UNODC; 2018 (https://www.unodc.org/ documents/data-and-analysis/GSH2018/GSH18_Gender-related_killing_of_women_and_girls.pdf, accessed 11 June 2020).
- 26. RESPECT women: preventing violence against women. Geneva: WHO; 2019 (https://www.unwomen.org/-/media/ headquarters/attachments/sections/library/publications/2019/respect-women-preventing-violence-against-womenen.pdf?la=en&vs=5901, accessed 7 April 2020).
- 27. El-Bassel N, Wechsberg WM, Shaw SA. Dual HIV risk and vulnerabilities among women who use or inject drugs: no single prevention strategy is the answer. Curr Opin HIV AIDS. 2012;7(4):326-31.
- 28. Deering KN, Amin A, Shoveller J, Nesbit A, Garcia-Moreno C, Duff P et al. A systematic review of the correlates of violence against sex workers. Am J Public Health. 2014;104(5):e42-54.
- 29. Gilbert L, Raj A, Hien D, Stockman J, Terlikbayeva A, Wyatt G. Targeting the SAVA (substance abuse, violence and AIDS) syndemic among women and girls: a global review of epidemiology and integrated interventions. J Acquir Immune Defic Syndr. 2015;69(Suppl 2):S118-S127.
- Coronavirus disease (COV-19) pandemic. UNFPA global response plan. New York: UNFPA; 2020 (https://www.unfpa. org/sites/default/files/resource-pdf/COVID-19_-UNFPA_Global_Response_Plan_April_07.pdf, accessed 9 April 2020).
- UN chief calls for domestic violence "ceasefire" amid "horrifying global surge." In: UN News [Internet]. 6 April 2020. New York: United Nations; c2020 (https://news.un.org/en/story/2020/04/1061052, accessed 11 June 2020).
- UN chief decries "horrifying" rise in domestic violence amid virus lockdown. In: France 24 [Internet]. 6 April 2020. France 24; c2020 (https://www.france24.com/en/20200406-un-chief-decries-horrifying-rise-in-domestic-violence-amid-virus-lockdown, accessed 7 April 2020).
- Mlambo S. SAPS received 87 000 gender-based violence calls during first week of lockdown. In: IOL [Internet]. 2 April 2020. Independent Online; c2020 (https://www.iol.co.za/news/south-africa/saps-received-87-000-gender-basedviolence-calls-during-first-week-of-lockdown-cele-46024648, accessed 14 April 2020).
- COVID-19 and ending violence against women and girls. New York: UN Women; 2020 (https://www.unwomen.org/-/ media/headquarters/attachments/sections/library/publications/2020/issue-brief-covid-19-and-ending-violenceagainst-women-and-girls-en.pdf?la=en&vs=5006).
- 35. COVID-19: a gender lens. Protecting sexual and reproductive health and rights, and promoting gender equality. New York: UNFPA; 2020 (https://www.unfpa.org/sites/default/files/resource-pdf/COVID-19_A_Gender_Lens_Guidance_Note.pdf, accessed 10 April 2020).
- 36. WHO, Department of Reproductive Health and Research, London School of Hygiene and Tropical Medicine, South African Medical Research Council. Global and regional estimates of violence against women. Prevalence and health effects of intimate partner violence and non-partner sexual violence. Geneva: WHO; 2013 (https://www.who.int/ reproductivehealth/publications/violence/9789241564625/en/, accessed 11 June 2020).
- 37. Orza L, Welbourn A, Bewley S, Crone ET, Vazquez M; Salamander Trust. Building a safe house on firm ground: key findings from a global values and preferences survey regarding the sexual and reproductive health and human rights of women living with HIV. Geneva: WHO; 2014.
- 38. Hatcher AM, Smout EM, Turan JM, Christofides N, Stöckl H. Intimate partner violence and engagement in HIV care and treatment among women: a systematic review and meta-analysis. AIDS. 2015;29(16):2183-94.
- Darroch JE, Woog V, Bankole A, Ashford LS. Adding it up: costs and benefits of meeting the contraceptive needs of adolescents. New York: Guttmacher Institute; 2016 (https://www.guttmacher.org/sites/default/files/report_pdf/addingit-up-adolescents-report.pdf, accessed 11 June 2020).
- 40. Neal S, Matthews Z, Frost M, Fogstad H, Camacho AV, Laski L. Childbearing in adolescents aged 12–15 years in low resource countries: a neglected issue. New estimates from demographic and household surveys in 42 countries. Acta Obstet Gynecol Scand. 2012;91:1114-18.
- 41. Every woman every child. The global strategy for women's, children's and adolescents' health (2016–2030). Geneva: Every Woman Every Child; 2015.

- 42. Making the law work for women and girls in the context of HIV. New York: UNDP; 2020.
- 43. Pilgrim N, Jani N, Mathur S, Kahabuka C, Saria V, Makyao N et al. Provider perspectives on PrEP for adolescent girls and young women in Tanzania: the role of provider biases and quality of care. PLoS ONE. 2018;13(4):e0196280.
- 44. Demographic and Health Surveys, 2013–2018.
- 45. Mathur S, Okal J, Musheke M, Pilgrim N, Kishor Patel S, Bhattacharya R et al. High rates of sexual violence by both intimate and nonintimate partners experienced by adolescent girls and young women in Kenya and Zambia: findings around violence and other negative health outcomes. PLoS ONE. 2018;13(9):e0203929.
- Child marriage: a form of violence against children. London: Girls Not Brides; 2019 (https://www.girlsnotbrides.org/ wp-content/uploads/2019/10/Girls-Not-Brides-Child-Marriage-Violence-Against-Children-LR.pdf, accessed 11 June 2020).
- 47. Speizer IS, Pearson E. Association between early marriage and intimate partner violence in India: a focus on youth from Bihar and Rajasthan. J Interpers Violence. 2011;26(10):1963-81.
- 48. Rahman M, Hogue MA, Mostopfa MG, Makinoda S. Association between adolescent marriage and intimate partner violence: a study of young adult women in Bangladesh. Asia Pac J Public Health. 2014;26(2):160-8.
- Rahman M, Nakamura K, Seino K, Kizuki M. Does gender inequity increase the risk of intimate partner violence among women? Evidence from a national Bangladeshi sample. PLOS One. 2013;8(12):e82423.
- 50. Kidman R. Child marriage and intimate partner violence: a comparative study of 34 countries. Int J Epidemiol. 2017;46(2):662-75.
- 51. Santhya KG, Jejeebhoy SJ. Sexual and reproductive health and rights of adolescent girls: evidence from low- and middle-income countries. Glob Public Health. 2015;10:189-221.
- 52. Child marriage. In: UNICEF Data [Internet]. April 2020. New York: UNICEF; c2020 (https://data.unicef.org/topic/child-protection/child-marriage/, accessed 11 June 2020). Based on DHS, MICS and other national surveys, 2013–2019.
- 53. Population-based survey, 2014–2019.
- 54. Realisation of the equal enjoyment of the right to education by every girl. Geneva: OHCHR; 2017 (https://www.ohchr. org/Documents/Issues/Women/WRGS/ReportGirlsEqualRightEducation.pdf, accessed 11 June 2020).
- 55. Wodon Q, Male C, Nayihouba A, Onagoruwa A, Savadogo A, Yedan A et al. Economic impacts of child marriage: global synthesis report. Conference edition. Washington (DC): The World Bank, International Center for Research on Women; 2017.
- 56. Grown C, Gupta GR, Pande R. Taking action to improve women's health through gender equality and women's empowerment. The Lancet. 2005;365(9458):541–3.
- 57. Behman JA. The effect of increased primary schooling on adult women's HIV status in Malawi and Uganda: universal primary education as a natural experiment. Soc Sci Med. 2015 Feb;127:108-15.
- Pettifor AE, Levandowski BA, MacPhail C, Padian NS, Cohen MS, Rees HV. Keep them in school: the importance of education as a protective factor against HIV infection among young South African women. Int J Epidemiol. 2008;37:1266-73.
- 59. Santelli JS, Mathur S, Song X, Huang TJ, Wei Y, Lutalo T et al. Rising school enrollment and declining HIV and pregnancy risk among adolescents in Rakai District, Uganda, 1994–2013. Glob Soc Welf. 2015;2:87-103.
- 60. De Neve J, Fink G, Subramanian SV, Moyo S, Bor J. Length of secondary schooling and risk of HIV infection in Botswana: evidence from a natural experiment. The Lancet. 2015;3(8):E470-E477.
- 61. Alsan MM, Cutler DM. Girls' education and HIV risk: evidence from Uganda. J Health Econ. 2013;32(5):863-72.
- 62. Agüero JM, Bharadwaj P. Do the more educated know more about health? Evidence from schooling and HIV knowledge in Zimbabwe. Economic Development and Cultural Change. 2014;62(3):489-517.
- 63. Global education monitoring report. Building bridges for gender equality. Paris: UNESCO; 2019 (http://gemreport-2019.unesco.org/gender-report/structural_inequality/, accessed 11 June 2020).
- 64. Inglehart R, Haerpfer C, Moreno A, Welzel C, Kizilova K, Diez-Medrano J et al., editors. World Values Survey: round six—country-pooled datafile version [Internet]. Madrid: JD Systems Institute (www.worldvaluessurvey.org/ WVSDocumentationWV6.jsp, accessed 11 June 2020).
- 65. Girlhood, not motherhood: preventing adolescent pregnancy. New York: UNFPA; 2015.
- 66. Global guidance on addressing school-related gender-based violence. New York: UN Women; 2016 (https://www. unwomen.org/-/media/headquarters/attachments/sections/library/publications/2016/global-guidance-on-addressingschool-related-gender-based-violence-en.pdf?la=en&vs=4311, accessed 11 June 2020).


- 67. Education: from disruption to recovery. In: UNESCO [Internet]. Paris: UNESCO; c2019 (https://en.unesco.org/covid19/ educationresponse, accessed 20 April 2020).
- Giannini S. COVID-19school closures around the world will hit girls hardest. In: UNESCO [Internet]. 31 March 2020. Paris: UNESCO; c2019 (https://en.unesco.org/news/covid-19-school-closures-around-world-will-hit-girls-hardest, accessed 20 April 2020).
- Girls' education and COVID-19: what past shocks can teach us about mitigating the impact of pandemics. Washington (DC): Malala Fund; 2020 (https://downloads.ctfassets.net/0oan5gk9rgbh/6TMYLYAcUpjhQpXLDgmdla/ dd1c2ad08886723cbad85283d479de09/GirlsEducationandCOVID19_MalalaFund_04022020.pdf, accessed 20 April 2020).
- Joint letter to the African Union: the impact of COVID-19 on girls' education and child marriage. In: Girls Not Brides [Internet]. 30 April 2020. London: Girls Not Brides; c2020 (https://www.girlsnotbrides.org/joint-letter-to-the-africanunion-the-impact-of-covid-19/, accessed 12 June 2020).
- 71. Ebola: beyond the health emergency summary of research into the consequences of the Ebola outbreak for children and communities in Liberia and Sierra Leone. Plan International; 2015 (https://plan-international.org/publications/ ebola-beyond-health%C2%A0emergency#download-options, accessed 12 June 2020).
- Odhiambo A. How girls' education and safety will be harmed by the COVID response. In: Human Right Watch [Internet]. New York: Human Rights Watch; c2020 (https://www.hrw.org/news/2020/04/15/how-girls-education-andsafety-will-be-harmed-covid-response, accessed 20 April 2020).
- 73. Malala Fund releases report on girls' education and COVID-19. In: Malala Fund [Internet]. 6 April 2020. Washington (DC): Malala Fund; c2020 (https://malala.org/newsroom/archive/malala-fund-releases-report-girls-education-covid-19, accessed 12 June 2020).
- 74. Hodal K. Sierra Leone ordered to revoke ban on pregnant schoolgirls. In: The Guardian [Internet]. 13 December 2019. Guardian News & Media Limited; c2020 (https://www.theguardian.com/global-development/2019/dec/13/sierraleone-ordered-to-revoke-ban-on-pregnant-schoolgirls, accessed 12 June 2020).
- 75. Sierra Leone: Schools Reopen for Pregnant Girls, Teen Moms. In: Human Rights Watch [Internet]. 31 March 2020. New York: Human Rights Watch; c2020 (https://www.hrw.org/news/2020/03/31/sierra-leone-schools-reopen-pregnant-girls-teen-moms, accessed 12 June 2020).
- 76. Labour statistics on women. In: ILOSTAT [Internet]. Geneva: ILO; c1996–2020 (https://ilostat.ilo.org/topics/women/, accessed 12 June 2020).
- 77. Spotlight on Goal 8. The impact of marriage and children on labour market participation. Geneva: UN Women, ILO (https://data.unwomen.org/sites/default/files/inline-files/Spotlight-goal8-spread.pdf, accessed 12 June 2020).
- 78. Care work and care jobs for the future of decent work report. Geneva: ILO; 2018 (https://www.ilo.org/wcmsp5/groups/ public/---dgreports/---dcomm/---publ/documents/publication/wcms_633135.pdf, accessed 12 June 2020).
- World development indicators, featuring the Sustainable Development Goals, 2016. Washington (DC): World Bank; 2016 (http://databank.worldbank.org/data/download/site-content/wdi-2016-highlights-featuring-sdgs-booklet.pdf, accessed 12 June 2020).
- Evidence brief: HIV stigma and discrimination in the world of work: findings from the People living with HIV Stigma Index. Amsterdam: Global Network of People Living with HIV; 2018 (https://www.ilo.org/wcmsp5/groups/public/--dgreports/---dcomm/documents/publication/wcms_635293.pdf, accessed 12 June 2020).
- Implementing comprehensive HI and STI programmes with transgender people: practical guidance for collaborative interventions. New York: UNDP; 2016 (http://www.undp.org/content/dam/undp/library/HIV-AIDS/Key%20populations/ TRANSIT.pdf, accessed 12 June 2020).
- 82. Briefing paper 09. The needs and rights of trans sex workers. Edinburgh: Global Network of Sex Work Projects (https://www.nswp.org/sites/nswp.org/files/Trans%20SWs.pdf, accessed 12 June 2020).
- Singh S, Darroch JE, Ashford LS. Adding it up: the costs and benefits of investing in sexual and reproductive health 2014. New York: Guttmacher Institute; 2014.
- 84. Cost and cost-effectiveness analysis of school-based sexuality education programmes in six countries: full report. Paris: UNESCO; 2011.
- 85. Montgomery P, Knerr W. Review of the evidence on sexuality education. Report to inform the update of the UNESCO International Technical Guidance on Sexuality Education. Paris: UNESCO; 2016.
- 86. Constantine NA, Jerman P, Berglas NF, Angulo-Olaiz F, Chou CP, Rohrbach LA. Short-term effects of a rights-based sexuality education curriculum for high-school students: a cluster-randomized trial. BMC Public Health. 2015;15:293.

- 87. Rohrbach LA, Berglas LA, Jerman PP, Angulo-Olaiz F, Chou CP, Constantine NA. A rights-based sexuality education curriculum for adolescents: 1-year outcomes from a cluster-randomized trial. J Adoles Health. 2015;7(4):399-406.
- 88. Chandra-Mouli V, Svanemyr J, Amin A, Fogstad H, Say L, Girard F et al. Twenty years after international conference on population and development: where are we with adolescent sexual and reproductive health and rights? J Adolesc Health. 2015;56(1):S1-S6.
- 89. Haberland NA. The case for addressing gender and power in sexuality and HIV education: a comprehensive review of evaluation studies. Int Perspect Sex Reprod Health. 2015;41(1):31-42.
- Haberland NA, Rogow D. Sexuality education: emerging trends in evidence and practice. J Adolesc Health. 2015;56(1):S15-S21.
- Saul J, Bachman G, Allen S, Toiv N, Cooney C, Beamon T. The DREAMS core package of interventions: a comprehensive approach to preventing HIV among adolescent girls and young women. PLOS One. 2018;13(12):e0208167.
- 92. Cluver LD, Toska E, Orkin FM, Meinck F, Hodes R, Yakubovich AR et al. Achieving equity in HIV-treatment outcomes: can social protection improve adolescent ART-adherence in South Africa? AIDS Care. 2016;28 Suppl 2:73–82.
- Toska E, Cluver LD, Boyes ME, Isaacsohn M, Hodes R, Sherr L. School, supervision and adolescent-sensitive clinic care: combination social protection and reduced unprotected sex among HIV-positive adolescents in South Africa. AIDS Behav. 2017;21:2746-59.
- 94. DREAMS: Adolescent girls and young women on the frontlines against HIV/AIDS. Presented by United States Ambassador Deborah Birx, US Global AIDS Coordinator and US Special Representative for Global Health Diplomacy, PEPFAR. International Conference on AIDS and STIs in Africa, Kigali, 2 December 2019.
- 95. Gourlay A, Birdthistle I, Mthiyane NT, Orindi BO, Muuo S, Kwaro D et al. Awareness and uptake of layered HIV prevention programming for young women: analysis of population-based surveys in three DREAMS settings in Kenya and South Africa. BMC Public Health. 2019;19:1417.
- 96. Mathur S, Walia M, Heck C, Pilgrim N, Mahapatra B. What is the effect of layered prevention interventions on HIV risk among adolescent girls in Zambia? IAS 2019, Mexico City, 23 July 2019. Session TUACO204.
- 97. Reducing HIV risk among young women and their partners: evidence from dreams: highlights from the DREAMS implementation science research portfolio. DREAMS project brief. Washington (DC): Population Council; 2020.
- 98. Data from the PEPFAR 2019 fiscal year.
- 99. The independent Bill and Melinda Gates Foundation-funded evaluation of DREAMS, conducted by LSHTM, APHRC (Nairobi) and KEMRI (Gem).
- 100. Narasimhan M, Yeh PT, Haberlen S, Warren CE, Kennedy CE. Integration of HIV testing services into family planning services: a systematic review. Reprod Health. 2019;16(Suppl 1):61.
- 101. Zapata T, Forster N, Campuzano P, Kambapani R, Brahmbhatt H, Hidinua G et al. How to integrate HIV and sexual and reproductive health services in Namibia, the Epako Clinic Case Study. Int J Integr Care. 2017;17(4):1.
- Hewett PC, Nalubamba M, Bozzani F, Digitale J, Vu L, Yam E et al. Randomized evaluation and cost-effectiveness of HIV and sexual and reproductive health service referral and linkage models in Zambia. BMC Public Health. 2016;16:785.
- Mendelsohn AS, Gill K, Marcus R, Robbertze D, van de Venter C, Mendel E et al. Sexual reproductive healthcare utilisation and HIV testing in an integrated adolescent youth centre clinic in Cape Town, South Africa. South Afr J HIV Med. 2018;19(1):826.
- 104. Mayhew SH, Sweeney S, Warren CE, Collumbien M, Ndwiga C, Mutemwa R. Numbers, systems, people: how interactions influence integration. Insights from case studies of HIV and reproductive health services delivery in Kenya. Health Policy Plan. 2017;32(4):iv67-iv81.
- 105. Wilcher R, Hoke T, Adamchak SE, Cates W Jr. Integration of family planning into HIV services: a synthesis of recent evidence. AIDS. 2013;27(1):S65-75.
- 106. Warren CE, Hopkins J, Narasimhan M, Collins L, Askew I, Mayhew SH. Health systems and the SDGs: lessons from a joint HIV and sexual and reproductive health and rights response. Health Policy Plan. 2017 Nov 1;32(4):iv102-iv107.
- 107. Willis N. Presentation 2: Zvandiri CATS model—findings from a community peer support treatment intervention in Zimbabwe. In: Clinical models of HIV care for adolescents meeting report. International AIDS Society (IAS) satellite session. AIDS 2016 meeting report. Geneva: IAS; 2016 (https://www.iasociety.org/Web/WebContent/File/meeting_ report_clinical_models_care_adolescent_2016.pdf, accessed 12 June 2020).

- 108. Jewkes R, Stern E, Ramsoomar L. Preventing violence against women and girls: community activism approaches to shift harmful gender attitudes, roles and social norms. Evidence review. What Works; 2019 (https://www.whatworks. co.za/documents/publications/357-social-norms-briefweb-28092019/file, accessed 9 April 2020).
- 109. Kaufman MR, Pulerwitz J. When sex is power: gender roles in sex and their consequences. In: Agnew CR editor. Power in close relationships. Cambridge (UK): Cambridge University Press; 2019. pp. 173-91.
- 110. Dworkin SL, Treves-Kagan S, Lippman SA. Gender-transformative interventions to reduce HIV risks and violence with heterosexually-active men: a review of the global evidence. AIDS Behav. 2013;17(9):2845-63.
- 111. Doyle K, Levtov RG, Barker G, Bastian GG, Bingenheimer JB, Kazimbaya S et al. Gender-transformative Bandebereho couples' intervention to promote male engagement in reproductive and maternal health and violence prevention in Rwanda: findings from a randomized controlled trial. PLoS ONE. 2018;13(4):e0192756.
- 112. Inspire: seven strategies for ending violence against children. Geneva: WHO; 2016 (https://apps.who.int/iris/ bitstream/handle/10665/207717/9789241565356-eng.pdf?sequence=1, accessed 12 June 2020).
- 113. EFA global monitoring report 2015: education for all 2000–2015. Achievements and challenges. Paris: UNESCO; 2015.
- 114. Press release from the Ministry of Basic and Senior Secondary Education (Sierra Leone). Pregnant girls school ban reversal.
- 115. Bastagli F, Hagen-Zanker J, Harman L, Barca V, Sturge G, Schmidt T et al. Cash transfers: what does the evidence say. A rigorous review of programme impact and the role of design and implementation features. London: Overseas Development Institute (ODI); 2016.
- 116. Gorgens M, Mabuza K, de Walque D. Sitakhela Likusasa impact evaluation: results of a cluster randomized control trial (cRCT) of financial incentives for HIV prevention among adolescent girls and young women (AGYW) in Eswatini. IAS 2019, Mexico City, 21–24 July 2019. Abstract TUAC0205LB.
- 117. UNAIDS National Commitments and Policy Instrument, 2017–2019 (http://lawsandpolicies.unaids.org/).
- 118. Stoner MCD, Kilburn K, Hill LM, MacPhail C, Selin A, Kimaru L et al. The effects of a cash transfer intervention on sexual partnerships and HIV in the HPTN 068 study in South Africa. Cult Health Sex. 2019;Sep 9:1-16.
- Pettifor A, Wamoyi J, Balvanz P, Gichane MW, Maman S. Cash plus: exploring the mechanisms through which a cash transfer plus financial education programme in Tanzania reduced HIV risk for adolescent girls and young women. J Int AIDS Soc. 2019;22(S4):e25316.
- 120. Colombia Constitutional Court VIH-SIDA criminalización Derogada. Sentencia C-248/19.
- 121. Sun N, Zilli L. COVID-19 symposium: the use of criminal sanctions in COVID-19 responses—exposure and transmission, part 1. In: Opinio Juris [Internet]. 4 March 2020. Opinio Juris; c2020 (opiniojuris.org/2020/04/03/covid-19symposium-the-use-of-criminal-sanctions-in-covid-19-responses-exposure-and-transmission-part-i/).
- 122. Rall S-A. KZN businessman arrested for attempted murder after testing positive, absconding coronavirus quarantine. In: IOL [Internet]. 25 March 2020. Independent Online; c2020 (https://www.iol.co.za/mercury/news/kzn-businessmanarrested-for-attempted-murder-after-testing-positive-absconding-coronavirus-quarantine-45527106, accessed 12 June 2020).
- 123. Galletly CL, Pinkerton SD. Conflicting messages: how criminal HIV disclosure laws undermine public health efforts to control the spread of HIV. AIDS Behav. 2006;10:451-61.
- 124. O'Byrne P, Willmore J, Bryan A, Friedman DS, Hendriks A, Horvath C et al. Nondisclosure prosecutions and population health outcomes: HIV testing, HIV diagnoses, and the attitudes of men who have sex with men following nondisclosure prosecution media releases in Ottawa, Canada. BMC Public Health. 2013;13:94.
- 125. O'Byrne P, Bryan A, Woodyatt C. Nondisclosure prosecutions and HIV prevention: results from an Ottawa-based gay men's sex survey. J Assoc Nurses AIDS Care. 2013;24(1):81-7.
- 126. Women, Business and the Law [database]. Washington (DC): World Bank Group; 2020 (https://wbl.worldbank.org/en/ data/exploretopics/wbl_gm#, accessed 12 June 2020). 2020 data.
- 127. Women, Business and the Law [database]. Washington (DC): World Bank Group; 2020 (https://wbl.worldbank.org/en/data/exploretopics/wbl_gm#, accessed 12 June 2020). 2018 data.
- 128. Realizing women's right to land and other productive resources. New York: United Nations; 2013 (www.ohchr.org/ Documents/Publications/RealizingWomensRightstoLand.pdf, accessed 15 April 2020).
- 129. HIV and the law. 2018 supplement. New York: Global Commission on HIV and the Law; 2018 (https:// hivlawcommission.org/supplement/, accessed 12 June 2020).
- 130. Lyons CE, Schwartz SR, Murray SM, Shannon K, Diouf D, Mothopeng T et al. The role of sex work laws and stigmas in increasing HIV risks among female sex workers, 2020. Nat Commun. 2020;11:773.

- Platt L, Grenfell P, Meiksin R, Elmes J, Sherman SG, Sanders T et al. Associations between sex work laws and sex workers' health: a systematic review and meta-analysis of quantitative and qualitative studies. PLOS Med. 2018;15(12):e1002680.
- Shih E, Thibos C. The fight to decriminalize sex work. In: Open Democracy [Internet]. 5 May 2020. Open Democracy; 2020 (https://www.opendemocracy.net/en/beyond-trafficking-and-slavery/fight-decriminalise-sex-work/, accessed 12 June 2020).
- 133. The human cost of "crushing" the market: criminalization of sex work in Norway. London: Amnesty International; 2016 (www.amnestyusa.org/files/norway_report_-_sex_workers_rights_-_embargoed_-_final.pdf, accessed 16 April 2020).
- 134. Submission to the Committee Reforming the Regulation of the Sex Industry in the Northern Territory consultation by the Scarlet Alliance, 2019.
- 135. Shannon K, Strathdee SA, Goldenberg SM, Duff P, Mwangi P, Rusakova M et al. Global epidemiology of HIV among female sex workers: influence of structural determinants. The Lancet. 2015;385(9962):55–71.
- 136. Report of the Independent Expert on protection against violence and discrimination based on sexual orientation and gender identity. In: Thirty-eighth session of the Human Rights Council, New York, 18 June–6 July 2018 (A/HRC/38/43; https://www.un.org/en/ga/search/view_doc.asp?symbol=A/HRC/38/43).
- 137. Stannah J, Dale E, Elmes J, Staunton R, Beyrer C, Mitchell KM et al. HIV testing and engagement with the HIV treatment cascade among men who have sex with men in Africa: a systematic review and meta-analysis. The Lancet. 2019;6(11):E769-E787.
- 138. Mapping of good practices for the management of transgender inmates. Literature review. UNDP; 2020.
- 139. Mendos LR. State-sponsored homophobia, 2019. Geneva: International Lesbian, Gay, Bisexual, Trans and Intersex Association; March 2019 (https://ilga.org/downloads/ILGA_State_Sponsored_Homophobia_2019_light.pdf, accessed 12 June 2020).
- 140. Declaration on sexual pleasure. In: 24th World Congress of the World Association for Sexual Health, Mexico City, 15 October 2019 (https://worldsexualhealth.net/declaration-on-sexual-pleasure/, accessed 12 June 2020).
- 141. High Court of Botswana, Letsweletse Motshidiemang v. Attorney General (2019), para. 228
- 142. High Court of Botswana, Letsweletse Motshidiemang v. Attorney General (2019), para. 156.
- Fontaine A. Iceland passes major gender identity law: "the fight is far from over." In: Reykjavík Grapevine [Internet].
 June 2019. Reykjavík: Fröken Ltd; c2003–2020 (https://grapevine.is/news/2019/06/19/iceland-passes-major-genderidentity-law-the-fight-is-far-from-over/, accessed 12 June 2020).
- Csete J, Kamarulzaman A, Kazatchkine M, Altice F, Balicki M, Buxton J et al. Public health and international drug policy. Report of the John Hopkins–Lancet Commission on Drug Policy and Health. The Lancet. 2016;387(10026):1427-80.
- 145. Baker P, Beletsky L, Avalos L, Venegas C, Rivera C, Strathdee S et al. Policing practices and HIV risk among people who inject drugs a systematic literature review. The Lancet. 2019. Pre-print version.
- 146. Report of the Special Rapporteur on Violence Against Women, its Causes and Consequences, Rashida Manjoo: pathways to, conditions and consequences of incarceration for women. In: Sixty-eighth session of the General Assembly, New York, 21 August 2013 (A/68/340; http://undocs.org/A/68/340, accessed 12 June 2020).
- 147. World female imprisonment list. Fourth edition. Women and girls in penal institutions, including pre-trial detainees/ remand prisoners. World Prison Brief; 2017 (https://www.prisonstudies.org/news/world-female-imprisonment-listfourth-edition, accessed 12 June 2020).
- 148. European Centre for Disease Prevention and Control, WHO Regional Office for Europe. HIV/AIDS surveillance in Europe 2018: 2017 data. Copenhagen: WHO; 2018 (https://www.ecdc.europa.eu/sites/default/files/documents/hivaids-surveillance-europe-2018.pdf, accessed 12 June 2020). Table 5.
- 149. International Centre on Human Rights and Drug Policy, UNAIDS, WHO, UNDP. International guidelines on human rights and drug policy. New York: UNDP; 2019.
- 150. 29 countries. 49 models of drug decriminalisation. One handy web-tool. In: Talking Drugs [Internet]. 29 January 2020. Talking Drugs; c2009–2020 (https://www.talkingdrugs.org/decriminalisation, accessed 12 June 2020).
- 151. McKinnon B, Vandermorris A. National age-of-consent laws and adolescent HIV testing in sub-Saharan Africa: a propensity-score matched study. Bull World Health Organ. 2019;97(1):42-50.
- 152. Sex workers must not be left behind in the response to COVID-19. In: UNAIDS.org [Internet]. 8 April 2020. Geneva: UNAIDS; c2020 (https://www.unaids.org/en/resources/presscentre/pressreleaseandstatementarchive/2020/ april/20200408_sex-workers-covid-19, accessed 12 June 2020).

- 153. Mohan M. Coronavirus: They grabbed my breasts and said, "You're not a woman." In: BBC News [Internet]. 18 May 2020. London: BBC; c2020 (https://www.bbc.com/news/stories-52668174, accessed 18 May 2020).
- 154. Cabrera CG. Panama's Gender-Based Quarantine Ensnares Trans Woman. In: Human Rights Watch [Internet]. 2 April 2020. New York: Human Rights Watch; 2020 (https://www.hrw.org/news/2020/04/02/panamas-gender-basedquarantine-ensnares-trans-woman, accessed 12 June 2020).
- 155. COVID-19 and the human rights of LGBTI people. 17 April 2020. Geneva: OHCHR; 2020 (https://www.ohchr.org/ Documents/Issues/LGBT/LGBTIpeople.pdf, accessed 17 April 2020).



SUSTAINABLE, PEOPLE-CENTRED APPROACHES

SUSTAINABLE, PEOPLE-CENTRED APPROACHES

DATA POINTS

HIV COUNSELLING AND TESTING SERVICES ARE INTEGRATED WITH SEXUAL AND REPRODUCTIVE HEALTH SERVICES IN

ALL OR SOME HEALTH FACILITIES

IN NEARLY ALL REPORTING COUNTRIES

24% OF NEW HIV INFECTIONS IN CHILDREN

IN 2019 WERE LINKED TO MOTHERS LOSING ACCESS TO HIV CARE, EITHER DURING PREGNANCY OR BREASTFEEDING

PREVENTIVE TREATMENT FOR TUBERCULOSIS WAS PROVIDED TO

1.8 MILLION PEOPLE LIVING WITH HIV

IN 65 HIGH-BURDEN COUNTRIES IN 2018

JUST 53 COUNTRIES

REPORTED IN 2019 THAT THEIR NATIONAL POLICIES INCLUDED EXPLICIT SUPPORTIVE REFERENCES TO HARM REDUCTION

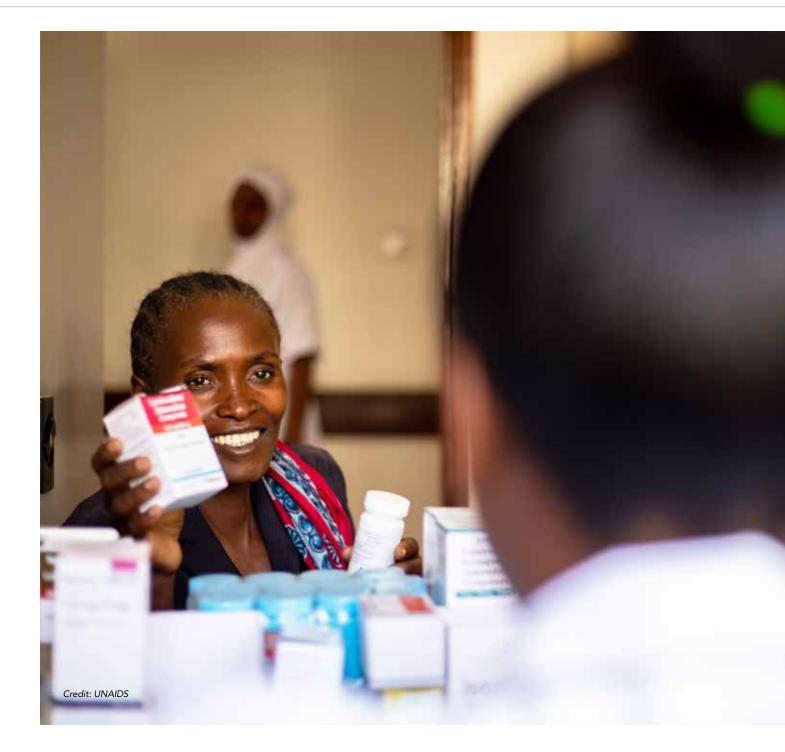
ONLY 56 OF 99 COUNTRIES

WITH RECENT DATA FROM SEX WORKER SURVEYS SHOWED THAT AT LEAST 80% OF RESPONDENTS REPORTED CONDOM USE AT LAST PAID SEX ealth systems must manage an increasingly complex array of communicable and noncommunicable diseases with finite human and financial resources. The COVID-19 pandemic has laid bare the need for systems to be more resilient, flexible and adaptable, and to provide everyone with the services they need in a more effective way (1). Accelerated movement towards universal health coverage can help health systems achieve the highest possible standards of health and well-being for all people.

The Lancet Global Health Commission on High Quality Health Systems in the SDG Era found that health systems across the world were operating inefficiently, largely due to fragmented services that also compromise the quality of care provided (2). It is estimated that approximately 8.6 million deaths per year in low- and middle-income countries (including almost 300 000 among people living with HIV) could be attributed to the less-thanideal functioning of health systems. Deeper integration across programmes and services can help health systems become flexible and resilient enough to manage shifting and interlinked burdens of disease, sudden epidemic outbreaks and other emerging health challenges (3).

INTEGRATION BY ITSELF IS INSUFFICIENT. HEALTH AND HIV SERVICES MUST ALSO BE PEOPLE-CENTRED, RESPONDING TO THE NEEDS OF THE INDIVIDUALS WHO REQUIRE THOSE SERVICES THE MOST.

RESILIENT & EMPOWERED ADOLESCENTS & YOUNG PEOPLE



However, integration is not a solution for all health service shortcomings. Health and HIV services must also be people-centred, responding to the needs of the individuals who require those services the most. The previous chapter highlighted the importance of addressing the determinants of health, and how layered approaches that reach beyond the health sector help reduce HIV risk among adolescent girls and young women. This chapter presents additional evidence that a combination of more integrated, people-centred approaches improves service uptake and health outcomes for children living with HIV, adolescent girls, young people and women.

People-centred approaches also better respond to the needs of people at higher risk of HIV infection, such as sex workers, people who inject drugs, transgender people, prisoners and gay men and other men who have sex with men. Ensuring that health and HIV programmes reach migrants and refugees is also important from the perspective of both human rights and public health. Efforts to maintain health services during COVID-19 lockdowns have underscored the value of differentiated services, including community-led services that are grounded in lived realities and responsive to the needs, priorities and rights of most-affected populations.

HIV responses and universal health coverage

United Nations (UN) Member States endorsed a comprehensive political declaration on health at the UN High-Level Meeting on Universal Health Coverage in September 2019, agreeing to an ambitious set of targets that aim to ensure that everyone everywhere has affordable health coverage by 2030 (4).

The guiding principle of universal health coverage is equity: everyone—irrespective of race, ethnicity, age, gender, disability or other social status—should receive the quality health services they need without suffering financial hardship due to the costs of paying for those services. A similar set of principles has guided the global HIV response for

HIV SERVICES WITHIN AN ESSENTIAL HEALTH SERVICE PACKAGE

A defined essential health service package is a central element of universal health coverage. It is a core set of services for which financial resources must be secured. A comprehensive package of HIV services that is sensitive to the needs of diverse communities should be part of an essential health service package (9).

decades. Public financing is essential for countries to make sustainable progress towards universal health coverage, with funding used efficiently and in a way that ensures equitable access to quality health services. Mobilizing sufficient domestic financing is a particular challenge in low- and middle-income countries, and external assistance provides vital support to the public health systems of many of these countries (5).

Research from Indonesia, Kenya, Uganda and Ukraine has revealed additional concerns as countries move towards universal health coverage and transition to greater domestic funding for HIV programmes (6). For example, if access to HIV treatment requires being part of a national contributory health insurance scheme, individuals who cannot afford to contribute to the scheme may be denied service. To avoid such exclusion, countries are making exceptions by keeping certain services free of charge, as is often the case for vaccinations (7–9).

Concerns remain that some approaches to universal health coverage do not sufficiently address the forces that trap some populations on the margins of society (10). To be truly universal, universal health coverage go beyond health service delivery and address the social determinants of health and promote community participation (11).

Universal health coverage efforts can fruitfully draw on the groundwork laid by HIV programmes in developing multipurpose strategic information tools and systems, equitable service delivery approaches, and inclusive health governance and accountability. In addition, integrating HIV responses into national universal health coverage efforts and health systems can help sustain many of the achievements of the HIV response, such as by integrating HIV services into primary health care or by contracting nongovernmental organizations to provide services to marginalized and vulnerable groups (8).

The laws that facilitate universal health coverage should explicitly uphold human rights and be nondiscriminatory, which is best achieved by involving civil society and communities in designing and implementing universal health coverage arrangements—one of the big lessons from the HIV response (12). Universal health coverage also needs a strong accountability framework that includes civil society and communities, and that has clear indicators for monitoring the quality, accessibility and results of services (9). It is therefore important to preserve the ability of community-based organizations to influence health policies and participate in their implementation (13). Thailand's National Health Assembly is an example of a participatory health governance structure that includes strong civil society engagement, including from the HIV sector (14). Universal health coverage is best approached not as an end in itself, but as a tool that countries can use alongside more sweeping efforts to achieve the highest possible standards of health and well-being for all. A central tenet of the AIDS movement has been the insistence that health justice is rooted in broader social and economic struggles for equity. As the HIV response has shown, the success of universal health coverage will depend on whether it puts people first and addresses the contextual factors that shape their health. This is becoming ever more crucial as health crises such as COVID-19 and climate change-related shocks accumulate.

MANY FORMS OF INTEGRATION

Integration can occur at multiple domains or levels. Decisions on integration must carefully consider the best interests of clients: how health systems can deliver higher quality, more convenient and more cost-effective services that meet clients' needs.

Law and policy integration combines separate, disease-specific policies, strategies and plans to provide a unified structural framework and governance process, within which integrated services can be delivered. Such a high-level, unified policy framework can guide service providers and make clear the need for them to act in a unified, holistic and comprehensive manner.

Systems linkages can establish unified support systems that facilitate and enable delivery of integrated services. Linked systems include health worker education and training, procurement and supply chain management, pharmacy and laboratory services, health management information and client management systems, and integrated budgeting. This can enhance coordination and support more streamlined and efficient services (*21*).

Service integration can range from linking certain services or adding them to specialized platforms, to fully integrating services in one location (so-called one-stop shops). Integration can also occur at different levels.

Full service-level integration has many advantages for health-care users. When clinical services (e.g., for HIV and tuberculosis, or for HIV and sexual and reproductive health) are integrated, it can favour people-centred approaches. But this level of integration can also involve trade-offs with respect to staff workloads, the quality of care and the provision of tailored services, and human rights violations such as discrimination and breaches of confidentiality also can occur. Finally, it can be challenging and expensive to bring the necessary services together in a single place.

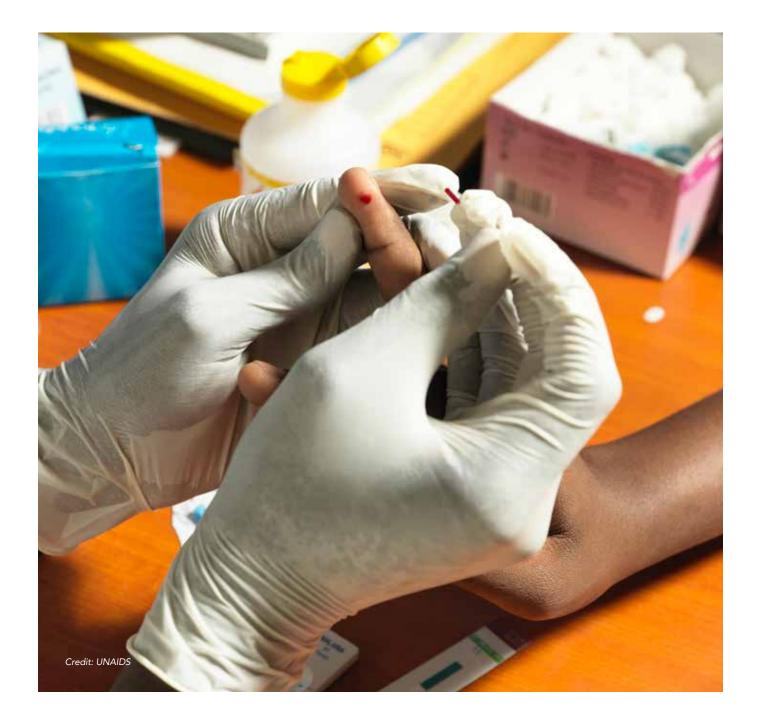
Multifacility integration involves networking health facilities and other service providers so that people with complex problems can conveniently access specialist care. Coordination can be difficult, though. Another model involves a case manager overseeing care and referring patients to specialists, as needed. This requires highly skilled case managers, who may be difficult to recruit and retain in health systems that are facing health worker shortages (21).

Integrating HIV and other health services

Integration involves delivering health services in complementary and coherent ways so that people get the care they need in ways that are effective, efficient and equitable (2).

Closer integration of HIV and other relevant health services has the potential to increase the reach and uptake of services, enhance efficiency, be costeffective, make services more people-centred and improve their quality (15–17). Integrated services can better satisfy the intersecting health care needs of people than traditional, separated delivery models (18). As programme budgets come under increased pressure, the prospect of cost savings is also especially attractive to planners.

While there is good evidence that integration can have such positive effects, it is not always beneficial, and there can even be counterproductive results (19, 20).



Integrating HIV and sexual and reproductive health care

Women need greater integration of services for HIV and sexual and reproductive health, especially in high HIV burden settings in sub-Saharan Africa (see Chapter 4). Studies in multiple settings have demonstrated the advantages of integration:

- The Girl Power project in Malawi used a youthfriendly model that offered HIV testing, family planning and sexually transmitted infection (STI) services in combination. Adolescent girls using the integrated services were 23% more likely to take an HIV test, 57% more likely to receive condoms, 39% more likely to access hormonal contraception and 16% more likely to use services for STIs (22).
- In Viet Nam, the addition of peer education outreach to integrated sexual and reproductive

health and HIV services led to a nearly fivefold increase in adolescents seeking HIV testing (23). A systematic review of studies from Eswatini, Kenya, Uganda and the United States of America also found a potential for increased uptake of HIV testing (24).

 Providing pre-exposure prophylaxis (PrEP) through routine family planning services is also a promising strategy to reach women in high HIV burden settings, as shown in a study in South Africa where very high PrEP retention rates (92%) were achieved (25).¹

Other studies, including many analysed in a 2016 nonsystematic review, have also shown that integration can increase the uptake of services, but they add important caveats (26). The significance of contextual factors is emphasized frequently, including the strength of local health systems, the quality of management support and the integrity of logistical systems (1, 3, 19, 27).

100 — 90 — 80 -70 -60 -Per cent 50 40 -30 -20 -10 — 0 _ / treatment and with sexual and oductive health / counselling and g with sexual and oroductive health HIV treatment and care with sexual and reproductive health HIV treatment and care with sexual and reproductive health ual and health and HIV counselling and and reproductive health treatment and and HIV counselling and ting with sexual and reproductive health treatment and care with sexual and reproductive health treatment and HIV counselling and sexual and HIV counselling and sexual and reproductive health treatment and care with sexual and reproductive health HIV counselling and ting with sexual and reproductive health HIV counselling and reproductive health reproductive health reproductive health care with sexual a reproductive hea sexual sexual sexual sexual reproductive reproductive HIV couns testing with s with testing with testing with care with esting with care with care with esting with care with care with esting with care with ≧H ≥H ≥H ≧⊟ ≥H esting v Asia and the Pacific Eastern Europe Latin America Middle East and Caribbean Eastern and Western and (n = 18)(n = 9)southern Africa and central Asia (n = 16)North Africa central Africa (n = 16)(n = 18)(n = 12)(n = 6)Fully integrated in all health facilities Integrated in some health facilities Delivered separately

FIGURE 5.1 Percentage of reporting countries that deliver sexual and reproductive health services integrated with HIV services, by region, 2019

UNAIDS National Commitments and Policy Instrument, 2019 (see http://lawsandpolicies.unaids.org/).

1 The World Health Organization (WHO) recommends considering offering PrEP in settings where the incidence of HIV is above 3%.



HIV counselling and testing services have been integrated with sexual and reproductive health services in all or some health facilities in nearly all countries that reported these data to UNAIDS in 2019, with full integration most common in eastern and southern Africa and least common in the Middle East and North Africa (Figure 5.1). Integration of HIV treatment and care with sexual and reproductive health services was less common, but it was still fully integrated in all health facilities in about one third of reporting countries in the Caribbean, eastern and southern Africa, and western and central Africa.

Improving maternal and child health

The integration of maternal and child health and HIV services is well-developed in many countries with large HIV epidemics, where it plays a key role in the scale-up of antiretroviral therapy for mothers living with HIV and steep reductions in new HIV infections among children. Several studies, including large systematic reviews, have shown that integrating antenatal care and HIV services increases the uptake of services and improves health outcomes (28–30).

 Women living with HIV who received a familyfocused, integrated combination of care services in Nigeria were almost three times more likely to initiate antiretroviral therapy (97% versus 37%) and much more likely to remain in care after giving birth (75% versus 7%, 12 weeks post-partum) compared with the standard model of care (*31*).

- When postnatal care was integrated with HIV care at a maternal and child health clinic in Cape Town, South Africa, 77% of mothers living with HIV achieved viral suppression at 12 months compared with 56% in the control group (32).
- A study from Karnataka, India, found that integration of nutrition support and services to prevent mother-to-child HIV transmission improved health outcomes for HIV-exposed infants and was cost-effective, and that combined immunization and HIV testing interventions increased infant HIV testing coverage (33).

Those kinds of outcomes are not guaranteed, though, often due to wider constraints—including health system frailties, poor working conditions, and social and economic barriers (34–36).

IMPROVING PREVENTION OF VERTICAL HIV TRANSMISSION

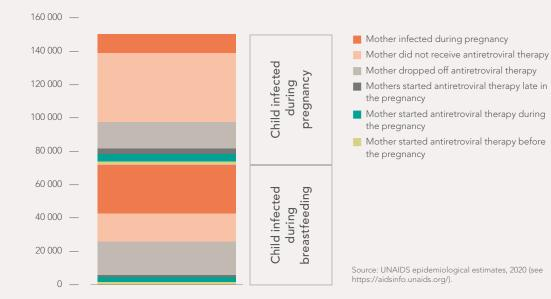
The past decade has brought important reductions in new HIV infections among children (see Chapter 2). But progress has been uneven, and the pace of decline is slowing. The remaining treatment gaps among pregnant women living with HIV, women exposed to HIV during pregnancy and breastfeeding, and women living with HIV who lose access to their antiretroviral therapy during pregnancy and breastfeeding undermine further progress (Figure 5.2). It is necessary to analyze these gaps in each country and directly address them them in order to eliminate new HIV infections among children.


In many settings, pregnant women living with HIV are not diagnosed and linked to treatment: about 58 000 new child HIV infections in 2019 were attributable to pregnant HIV-positive women not being provided antiretroviral therapy during pregnancy (*37*). Diagnosing women living with HIV early and improving linkages to care has been shown to reduce the vertical transmission of HIV. A study in Kenya and Uganda found that universal testing and a patient-centred care model (which included welcoming staff, flexible clinic hours, and referrals between antenatal care and HIV clinics) reduced the rate of vertical transmission to 0.5% among women who had been diagnosed with HIV (*38*).

Women's retention in care is an additional challenge. According to analysis done in 2019, one in five women living with HIV who had started antiretroviral therapy during pregnancy were no longer taking their medication 12 months later. Interruptions in care were even higher among women who had started treatment before becoming pregnant: one in four were no longer taking antiretroviral medicines nine months later (*39*). Globally, an estimated 36 000 new HIV infections in children in 2019 were linked to mothers losing access to HIV care either during pregnancy or breastfeeding. HIV acquisition during pregnancy and the



FIGURE 5.2 New child HIV infections by prevention of vertical transmission intervention, global, 2019





breastfeeding period is another important factor in vertical transmission (40), accounting for an estimated 41 000 child infections.

Reasons for dropping out of care include the need for multiple clinic visits, user fees and transport costs, long waiting times, stock-outs of medicines and diagnostics, stigmatizing behaviour of health-care providers, poor counselling, lack of support from families or partners, and side-effects of antiretroviral medicines (41–43).

Mentor mother and peer-to-peer models are effective at enabling women and children to access testing, adhere to treatment and remain in care, even in difficult circumstances. These models involve training HIV-positive women to provide front-line health services, advice and support to women and their families (44). In Uganda, the mothers2mothers (M2M) programme significantly increased retention of mother–baby pairs: 82% were retained at six months after cessation of breastfeeding (compared with 42% in the control group), and 71% were retained at 18 months after birth (21% in the control group) (45).

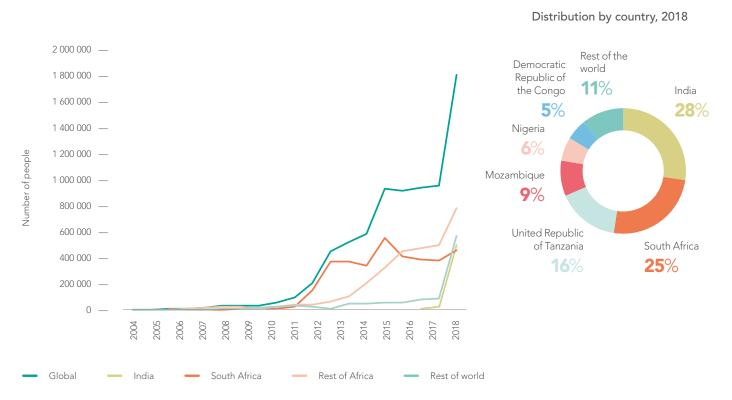
Integrating HIV and tuberculosis services

Tuberculosis is one of the top 10 causes of death worldwide and the leading cause of death among people living with HIV (see Chapter 2). Preventive treatment for tuberculosis among people living with HIV in 65 high-burden countries has improved dramatically in recent years, reaching 1.8 million in 2018 (Figure 5.3).

Despite this progress, large gaps in tuberculosis detection and preventive treatment exist in several high-burden countries (Figure 5.4). In 66 countries with available data, coverage of tuberculosis preventive treatment among people living with HIV who were newly enrolled in care was just 49% in 2018. Among the 11 high TB/HIV burden countries that reported these data, coverage ranged from 10% in Indonesia to 97% in the Russian Federation. About 0.8 million of the 10 million new tuberculosis cases globally in 2018 were among people living with HIV (46). Integrating tuberculosis and HIV services is therefore vitally important for the control of both diseases. Among 30 countries with high burdens of both HIV and tuberculosis, 11 reported having countrywide (i.e., greater than 95% of health facilities providing HIV treatment and care) colocation of services providing HIV testing with WHO-recommended rapid molecular tuberculosis diagnostics; just five reported that both antiretroviral therapy and tuberculosis treatment are provided in the same health facility countrywide (Table 5.1).

Deeper integration can be difficult in poorly resourced health systems. Facilities may lack staff with sufficient training to provide integrated care (47), and they may not be equipped to provide the prompt tuberculosis screening and testing that is required (48–50). Study evidence from South Africa, Uganda and Zambia show that such hurdles can be overcome, with success requiring the management

FIGURE 5.3 People living with HIV who received preventive treatment for tuberculosis, 2000–2018

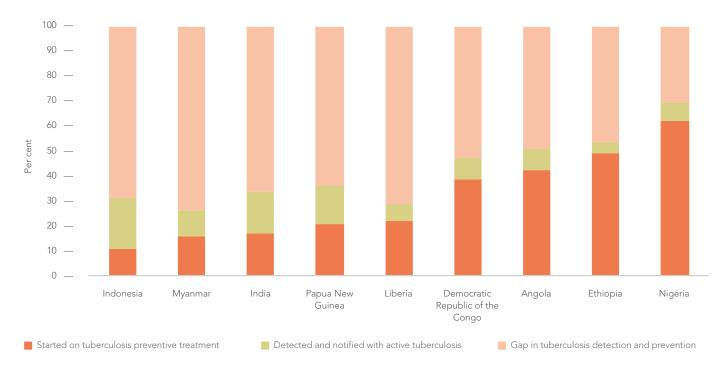


Source: UNAIDS Global AIDS Monitoring, 2019 (see https://aidsinfo.unaids.org/); Global tuberculosis report. Geneva: WHO; 2019.

Note: Until 2016, countries reported the number of people living with HIV newly enrolled in HIV care who received preventive treatment for tuberculosis. As of 2017, countries could report the number of people living with HIV both newly and/or currently enrolled in HIV care who received preventive treatment for tuberculosis.

FIGURE 5.4

Percentage of people living with HIV newly enrolled in HIV care who were detected and notified with active tuberculosis or started on tuberculosis preventive treatment, select countries, 2018



Source: UNAIDS Global AIDS Monitoring, 2019 (see https://aidsinfo.unaids.org/); Global tuberculosis report. Geneva: WHO; 2019. Note: Countries included are among the 30 high tuberculosis–HIV burden countries that had available data on the number of people living with HIV who were newly enrolled in HIV care, those who received tuberculosis preventive treatment, and those who were detected and notified of having active tuberculosis during the reporting period. These countries represent an estimated 27% of incident tuberculosis cases among people living with HIV in 2018.

> of potential increases in staff workload, dealing with record-keeping challenges and maintaining effective infection control (51–53). Strong and supportive management is especially important, as shown in a recent review from South Africa (50).

Tackling HIV and hepatitis C coinfection

The overlap of the viral hepatitis and HIV epidemics, especially among people who inject drugs, makes closer service integration highly advisable: it has been estimated that half (49.3%) of people who inject drugs have acquired hepatitis C infection (54). The evidence suggests that the integration of services for hepatitis C and substance use can improve engagement along the continuum of hepatitis C care among people who inject drugs (55).

Direct-acting antiviral medicines—introduced in 2013 and with cure rates of more than 90%—have revolutionized the treatment of hepatitis C infection. Initial affordability barriers have been reduced substantially, with heightened competition between manufacturers of generic direct-acting antivirals leading to steep price reductions (56). Globally, 5 million people diagnosed with hepatitis C infection had been treated using direct-acting antivirals by the end of 2017.

Integration of HIV and hepatitis C treatment (including to prevent further transmission) can produce dramatic results for people who inject drugs. In a recent cluster randomized trial in India, people who inject drugs received hepatitis C testing and information at integrated care centres that provided HIV testing and treatment and harm reduction services. They were four times more likely to test for hepatitis C and seven times more likely to know their hepatitis C status and initiate treatment than peers using standard care centres (57).

TABLE 5.1

Tuberculosis and HIV policy scorecard, 30 countries with high TB/HIV burden, 2020

	Tuberculosis preventive treatment recommended for people living with HIV in national strategies, policies, plans or guidelines	Transitioning to three-month preventative regimens (or less) in national guidelines	Adopted the 2015 WHO policy update on the use of LF-LAM for the diagnosis and screening of active tuberculosis in people living with HIV	WHO- recommended rapid molecular diagnostics are colocated with HIV testing and care	People living with HIV who have tuberculosis received antiretroviral therapy and tuberculosis treatment in the same place
Angola					
Botswana					
Brazil					
Cameroon					
Central African Republic					
Chad					
China					
Congo					
Democratic Republic of the Congo					
Eswatini					
Ethiopia					
Ghana					
Guinea-Bissau					
India					
Indonesia					
Kenya					
Lesotho					
Liberia					
Malawi					
Mozambique					
Myanmar					
Namibia					
Nigeria					
Papua New Guinea					
South Africa					
Thailand					
Uganda					
United Republic of Tanzania					
Zambia					
Zimbabwe					
	Yes Data not available	Yes No	Yes No	Countrywide (>95% of health facilities providing HIV testing and care) In many (50–95%) health facilities providing HIV testing and care In few (<50%) health facilities providing HIV testing and care Not integrated in practice Data not available	Countrywide (>95% of health facilities) In many (50–95%) health facilities In few (<50%) health facilities Not integrated in practice Data not available

Source: UNAIDS National Commitments and Policy Instrument, 2020 (see http://lawsandpolicies.unaids.org/).

HALF OF PEOPLE WHO INJECT DRUGS HAVE ACQUIRED HEPATITIS C INFECTION. INTEGRATION OF HIV AND HEPATITIS C TREATMENT CAN PRODUCE DRAMATICALLY IMPROVED HEALTH OUTCOMES FOR THIS POPULATION.

rill Bill

ရွှေနိုင်ငံ

5 6 12 13 19 20 26 • 27

2

on 646 2019

3 10 17

cut 1

NOVEMBER 2019

DECEMBER 2019

11 18 25

6

8 19 20 21 5 26 27 28

5

11. 12 13

14 21 28

12

4

2

16 23 30

7

14

3.0

and 46 202

1 8

15 22 29

> 5 12 19

26

F

9.005

air con

Azithro -

Ambing -

9/20

120

-

6/

TLE

8

D

W

20

5

E Ca

用起题

21-1019705+376+076

a2

3.9.19 9.9.19 10.9.19

GEOSPATIAL DATA REVEAL THE HIDDEN PATTERNS OF HIV EPIDEMICS

Advances in the collection and analysis of geospatial data are improving understanding of how viruses spread through communities—and how programmes can better prevent new infections.

In India's capital, New Delhi, the use of biometric and geolocation data is yielding fresh insight into the spread of HIV and viral hepatitis C infections through networks of people who inject drugs. A cohort of more than 2500 people who inject drugs in the city took biannual HIV and hepatitis C tests between 2017 and 2019 and provided confidential, encrypted biometric data. Those data were used to map a detailed network of incident and prevalent HIV and hepatitis C infections across locations and social networks (*58*).

The sociospatial network mapping shows how HIV and hepatitis C infections were transmitted along individuals' immediate and extended injection networks. The proximity of a network to specific hotspot locations, where up to 1000 people who inject drugs pass through daily, were the strongest predictors of HIV and hepatitis C incidence (Figure 5.5).² This suggests that identifying such hotspots and targeting them for disease prevention, testing and treatment interventions (including harm reduction and PrEP) could improve efforts to control HIV and hepatitis C epidemics within networks of people who inject drugs (58).

A new analysis from Rakai district, Uganda, suggests that focusing interventions on high-prevalence communities would not be enough to control the area's HIV epidemic.

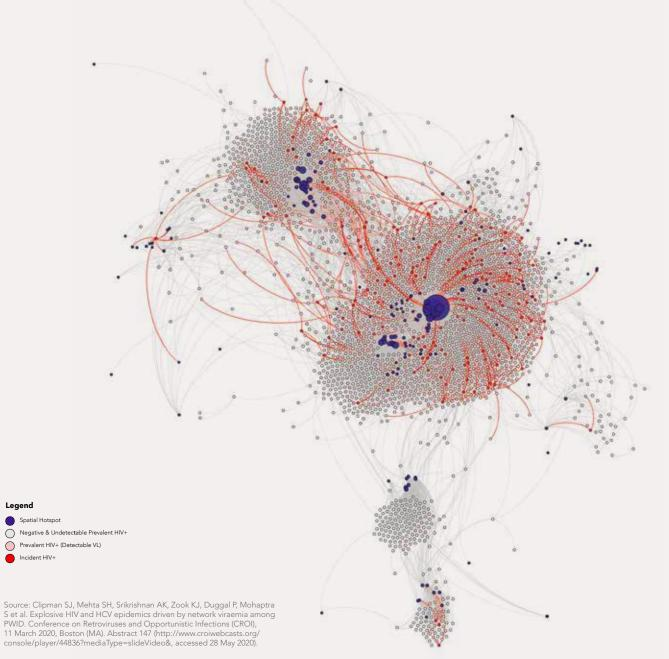
Within the district, HIV prevalence in fishing communities on the shores of Lake Victoria (40%) is almost three times higher than in neighbouring inland communities (14%). It is generally assumed that HIV spreads from areas with a high prevalence of untreated infection to areas with a low prevalence of untreated infection. However, phylogenetic analysis of population-based survey data found that the smaller lakeside communities were not a major source of HIV transmissions to the larger, inland areas. Cross-community HIV transmission was rare, and when it did occur, the route of transmission tended to flow into the high-prevalence lakeside areas rather than from them (Figure 5.6) (59).

The analysis also found that men were disproportionately contributing to onward HIV transmission, a pattern that highlights the need for interventions that are better at protecting women from acquiring HIV, including achieving much higher levels of testing, treatment and viral suppression among men who are living with HIV (59).

2 An animated version of the graphic is available at: http://www.croiwebcasts.org/console/player/44836?mediaType=slideVideo&

FIGURE 5.5

Social and spatial network and HIV incidence among people who inject drugs in New Delhi, India, 2017-2019



Note: n = 2512

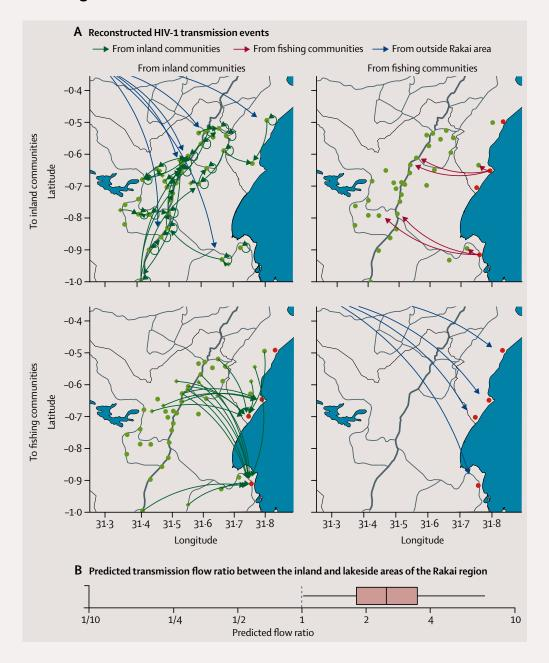
Legend

 \bigcirc

 \bigcirc

FIGURE 5.6

Direction of HIV transmission flows to and from fishing communities, Rakai, Uganda, 2011–2015



Source: Ratmann O, Kagaayi J, Hall M, Golubchick T, Kigozi G, Xi X et al. Quantifying HIV transmission flow between high-prevalence hotspots and surrounding communities: a population-based study in Rakai, Uganda. The Lancet HIV. 2020;7(3):E173-E183 (https://doi.org/10.1016/S2352-3018(19)30378-9, accessed 28 May 2020). Note 1: From phylogenetic analysis of 293 source-recipient pairs. Note 2: Predicted transmission flow ratio (inland to lake compared to lake to inland) = 2.50 (95% credible interval; 1.02–7.30).

Integrating HIV and noncommunicable disease services

An estimated 41 million people worldwide died of noncommunicable diseases in 2016, equivalent to 71% of all global deaths. Four noncommunicable diseases caused most of those deaths: cardiovascular diseases, cancer, chronic respiratory diseases and diabetes (60). Noncommunicable diseases are common comorbidities among people living with HIV, especially those of advanced age. A recent systematic review and meta-analysis of studies calculated pooled estimates for the prevalence of noncommunicable diseases among people living with HIV in low- and middleincome countries: hypertension prevalence was 21.2%, hypercholesterolemia prevalence was 22.2%, obesity prevalence was 7.8%, depression prevalence was 24.4%, and diabetes prevalence was 1.3-18% (61).

Integration of noncommunicable disease services for people living with HIV is critically important to addressing their needs. Efforts can capitalize on the systems and partnerships already established for HIV service delivery in many countries, and on the rights-based lessons of the HIV response. The prevention of risk factors for noncommunicable disease, such as alcohol dependency and tobacco use, is also an important strategy for improving health outcomes among people living with HIV (62, 63).

A 2017 review of studies from low-income countries concluded that an integrated approach would be sensible and feasible given the overlapping burdens of disease and similar service delivery requirements (64). These findings were reinforced by a 2018 review of various models of HIV and noncommunicable disease care integration in sub-Saharan Africa (65). When the SEARCH (Sustainable East Africa Research in Community Health) study applied a community health approach and integrated HIV into multidisease service delivery, it led to a range of improvements: in addition to producing dramatic increases in HIV service coverage and reductions in HIV incidence and mortality, HIV-associated tuberculosis incidence was reduced and hypertension control was improved (66). Community stigma was also reduced. The costs of this streamlined care approach were similar to or lower than other cost estimates for HIV care services in sub-Saharan Africa (66).

Caution is needed, though, to avoid overburdening clinics and compromising service quality (67). Supportive institutional structures, dedicated resources, appropriately trained and incentivized health workers, and adapted workforce policies are vital (68, 69).

Preventing and treating cervical cancer

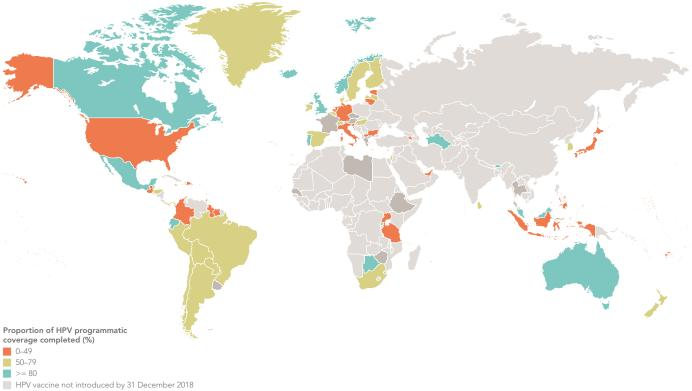
Cervical cancer is the fourth leading cause of cancer deaths among women worldwide, and it is the leading cause of cancer-related deaths in women in sub-Saharan Africa (70, 71). Women living with HIV are about five times more likely to develop cervical cancer than their HIV-negative counterparts. Even HIV-positive women who are otherwise well and receiving antiretroviral therapy continue to experience higher cervical cancer rates than their HIV-negative peers (72). This risk is linked to the human papillomavirus (HPV), a common but preventable infection that women with compromised immune systems struggle to clear.

Countries in sub-Saharan Africa with a high prevalence of HIV account for the majority of countries with a high prevalence of HPV infection and cervical cancer incidence and mortality. A global scale-up of HPV vaccination and cervical cancer screening and treatment has the potential to make cervical cancer a rare disease in the decades to come. Addressing the link between HIV and HPV/cervical cancer is a critical component of the global strategy to accelerate the elimination of cervical cancer as a public health problem that was recently adopted by the World Health Assembly (73, 74).

High HPV vaccination coverage of girls—combined with dramatically scaled up cervical cancer screening and treatment—can lead to the elimination of cervical cancer in most low- and middle-income countries, including those with the highest disease burden (75). HPV immunization programmes are also cost-effective (76). Despite the clear benefits, of the 118 million women who have received the HPV vaccine to date, only 1.4 million (1%) live in low- and middle-income countries (Figure 5.7) (77).

FIGURE 5.7

Proportion of girls aged 15 that have completed the human papillomavirus vaccination, global, 2018



Data not available

Source: WHO/UNICEF joint reporting. Data, statistics and graphics [database]. In: WHO: Immunization, Vaccines and Biologicals [Internet]. Updated 7 June 2020. Geneva: WHO; c2020 (https:// www.who.int/immunization/monitoring_surveillance/data/en/); WHO estimates of human papillomavirus immunization coverage 2010–2018 [Excel file]. In: WHO: Immunization, Vaccines and Biologicals [Internet]. Updated 21 April 2020. Geneva: WHO; c2020 (https://www.who.int/immunization/hpv/monitor/en/). Note: Proportion of females turning 15 in the reporting year who received the full recommended schedule of HPV vaccine at any time between ages of 9 and 14, in countries where the HPV vaccination had been introduced by 31 December 2018.

Adding cervical cancer screening to sexual and reproductive health and HIV services is a highly cost-effective way of increasing the uptake of screening and reducing the disability and deaths associated with cervical cancer (78). A systematic review of 21 studies found the integration of cervical cancer screening and treatment with HIV services was feasible and acceptable to women living with HIV (79). The Go Further partnership initiative and programmes supported by the United States President's Emergency Plan for AIDS Relief (PEPFAR) in eight sub-Saharan African countries have shown that rapid scale-up of cervical cancer screening and treatment of cervical precancerous lesions in HIV treatment settings is possible and further scalable (80).

However, such integration is still rare, and only a minority of women living with HIV receive regular screening for cervical cancer (81). Among 26 of the 35 countries with large populations of people living

with HIV that reported data to UNAIDS in 2019, only four (the Islamic Republic of Iran, Jamaica, Namibia and Ukraine) reported that cervical cancer screening was integrated with HIV services in all health facilities. Another 12 of these countries reported that these services were integrated in some health facilities.

It is also a source of concern that some studies have found high levels of failure to retain women needing treatment. For example, loss to followup reached 50% in a study of integrated cervical cancer services in Kenya (82), and it was 37% in a study among women living with HIV in Ethiopia (83). Health system constraints were among the reasons cited for this, including poorly trained staff (due to frequent staff turnover), supply stock-outs and malfunctioning equipment. In the Ethiopian study, training multiple health workers at each project site helped achieve consistent and sustainable services, despite high staff turnover (70). A study in Kenya showed that another key challenge is a lack of awareness and poor knowledge of cervical cancer, which leads to late health-seeking behaviour, especially within low-income households: only 22% of the poorest had heard of cervical cancer screening compared to 61% of those who were wealthier (104).

Improving mental health

Mental health conditions are a leading cause of morbidity worldwide, and rates of mental health conditions are higher among people living with HIV than they are among the general population (85). In South Africa, 26–38% of people living with HIV are estimated to have a mental health condition compared with 13% of the overall population (86). A study in Ontario, Canada, found 41% of people living with HIV had a mental health condition, compared with 22% among the rest of the population (87), while a study among people living with HIV in India found that 59% showed signs of major depression (88). Mental health conditions also affect HIV treatment and care outcomes, with one large meta-analysis estimating that the likelihood of strong adherence to antiretroviral therapy was 42% lower in people experiencing depression (89).

Integrating screening and care for mental health conditions in HIV service settings can both strengthen HIV prevention and care outcomes and improve access to mental health care and support. In two studies from Denmark and the United States. it was shown that integrating mental health services into the standard of care for people living with HIV led to improvements in mental health, virologic and immunologic outcomes, and to increased resilience through enhanced coping self-efficacy (90, 91). Diverse integration approaches (such as singlefacility and multifacility integration and coordinated care) are being used. However, each presents distinct challenges. Single-site integration could ease coordination and reduce access barriers, but it can be difficult to implement in low-resource settings, while multifacility integration requires robust coordination and referral mechanisms. Active case management by nonclinicians offers considerable potential, especially in low-resource settings with shortages of mental health specialists, but appropriate training and support are essential (92).

Unfortunately, care and treatment for mental health conditions and substance use disorders are rarely integrated into essential packages of care, including those for HIV, and there is a lack of research in low- and middle-income countries to guide an expansion of these efforts (92, 93).

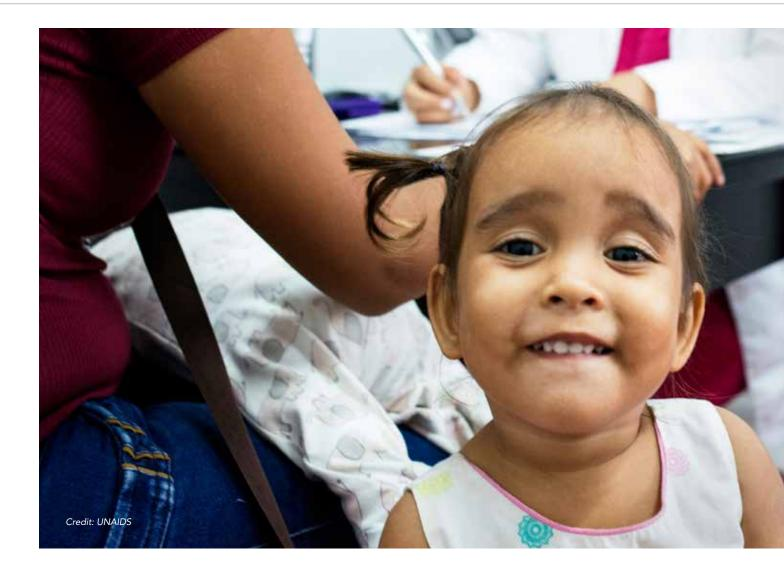
Integrated services for key populations

Given that key populations at higher risk of HIV infection face overlapping health and social challenges, integrated forms of service provision that use community-led and rights-based approaches can improve service coverage and health outcomes.

A systematic review of facility-based sexual and reproductive health services for female sex workers in Africa found that many projects were successful at providing condoms and basic testing and treatment services for HIV and other STIs. However, wider sexual and reproductive health needs (such as family planning and cervical cancer screening) were often neglected (94).

A 2018 review of 19 studies from Asia, Latin America and sub-Saharan Africa found that integrated reproductive health and HIV services tailored for sex workers are cost-effective, with the most cost-effective models combining biomedical, structural and behavioural components within existing health programmes (95). A similar approach in South India combined focused sexual and reproductive health and HIV services for sex workers, which led to an increase in uptake of services (96, 97). Integrating health care and HIV services that are tailored to the needs of transgender people can also be an effective approach. For example, the integration of genderaffirming primary care and peer support with HIV services in Lima, Peru, was found to be highly acceptable by transgender women (98).

Health-care provider training and peer outreach is especially important for increasing service uptake. Some studies have found that hiring transgender staff and/or partnering with transgender organizations can be especially important, as is addressing the many interlinked factors that heighten the HIV and other health risks of individuals (99–101).



Suitably trained and sensitized health-care workers, adequate clinic capacity and close community consultation are important for successful integrated service delivery to gay men and other men who have sex with men. This was emphasized by Mexico City's Clínica Condesa, which uses an integrated model combining HIV and STI testing, treatment and care services, condom promotion, safe sex workshops, mental health services and peer support. A slimmed-down version of the Clínica Condesa model, known as CAPASITS (Centro Ambulatorio para la Prevención y Atención en SIDA e Infecciones de Transmisión Sexual), is providing homophobia- and transphobia-free services at more than 70 locations around Mexico (102).

There is strong evidence from several regions of the beneficial effects of integrating HIV, hepatitis C and harm reduction programmes for people who inject drugs. Benefits include increased HIV and hepatitis C testing and uptake of antiretroviral therapy, improved viral suppression, increased uptake of opioid substitution therapy and reduced mortality (103–106). A review of 44 studies (almost all from high-income countries) found that integrated care models could improve people's engagement in hepatitis C care (55).

The structured nature of places of incarceration offers ideal opportunities to use integrated approaches to prevent, diagnose and manage serious health conditions, including HIV, tuberculosis and hepatitis C infection (107, 108). Zambia has shown that integrated, evidenceinformed strategies to prevent and treat HIV, hepatitis C, hepatitis B and tuberculosis can be successful in places of incarceration (109). In Malawi's Zomba Central Prison, 95% of prisoners living with HIV who remained on antiretroviral therapy and underwent routine viral load testing achieved viral suppression (110). Similarly, when it is available, hepatitis vaccination programmes inside prisons and other places of confinement have achieved moderate levels of vaccine coverage (108).



Leaving no one behind

Strategies that have successfully controlled HIV epidemics have generally followed the principle that no one should be left behind. They uphold people's rights, work with and take the lead from communities, and marshal strong political commitment and reliable financial support. They foster enabling legal, social and institutional environments, and they provide services that are tailored by and for the people in greatest need.³

Alongside adolescent girls and young women, children living with HIV are often left without the support and services they need to stay healthy and build sustainable and enjoyable lives. People who inject drugs, sex workers, transgender people, prisoners, and gay men and other men who have sex with men remain at elevated risk of HIV infection. People on the move and other marginalized populations, such as indigenous peoples, are often missed or ignored by health systems, leaving them vulnerable to HIV and other health problems. When HIV and health services are unavailable or inappropriate, HIV prevalence in these populations can skyrocket.

Children living with HIV

Treatment coverage among children living with HIV in 2019 was just 53% [36–64%], representing a global failure to provide life-sustaining care to 840 000 children (see Chapter 2).

As increased coverage of antiretroviral therapy among pregnant and breastfeeding women living with HIV reduces the number of children infected with HIV each year, the proportion of children living with HIV who are aged 5 to 14 years has increased (Figure 5.8). Of the estimated 840 000 children living with HIV not on treatment in 2019, 560 000 were between the ages of 5 and 14.

Many undiagnosed children living with HIV were infected because their mothers did not have access to (or were not retained in) treatment during pregnancy and breastfeeding. These undiagnosed children often do not present at health facilities until they are seriously ill (119). When they are eventually diagnosed and started on antiretroviral therapy, their health outcomes tend to be worse than children living with HIV who are linked to treatment before they display AIDS-related symptoms (120–123).

Efforts to find and treat undiagnosed children living with HIV must be accelerated. One strategy is to ensure that children who have lost one or both parents to AIDS-related illnesses have been reached by integrating HIV testing services into programmes supporting orphans and other vulnerable children (124, 125). In addition, studies indicate that large proportions of people enrolled in HIV treatment have family members, including children, whose HIV status is unknown (126–128). Testing those family members through index testing that is conducted with a rights-based and gender-sensitive approach can be an effective strategy for identifying older children living with HIV (126, 129–132). Index family testing also improves timely linkages to care, with initiation rates of 42–96% reported in various studies (126, 127, 131).

3 The measures needed to achieve rights-based health responses are described in several guides, including: Fast-Track and human rights: advancing human rights in efforts to accelerate the response to HIV. Geneva: UNAIDS; 2017 (https://www.unaids.org/sites/default/files/media_asset/JC2895_Fast-Track%20and%20human%20rights_Print. pdf); International guidelines on HIV/AIDS and human rights: 2006 consolidated version. Geneva: OHCHR, UNAIDS; 2006 (https://www.ohchr.org/Documents/Publications/ HIVAIDSGuidelinesen.pdf); and Global Commission on HIV and the Law: risks, rights and health supplement. New York; UNDP; 2018 (https://hivlawcommission.org/wp-content/uploads/2019/11/Hiv-and-the-Law-supplement_EN.pdf).

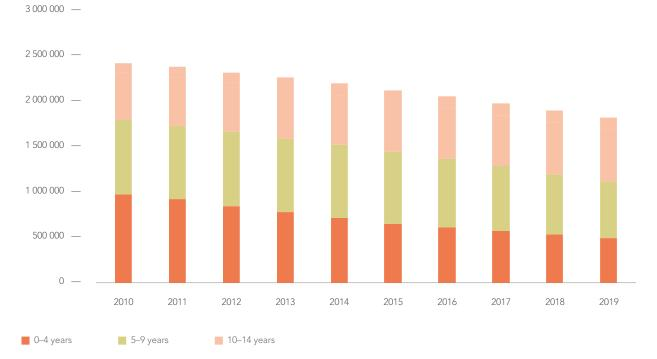


FIGURE 5.8 Number of children living with HIV, by age, global, 2010–2019

Source: UNAIDS epidemiological estimates, 2020 (see https://aidsinfo.unaids.org/).

In Uganda, for instance, a family-centred service model was associated with a 40-fold increase in the number of children enrolled in HIV care over seven years (133), while in the Democratic Republic of the Congo, systematic index testing led to a fourfold increase in the identification of previously undiagnosed children living with HIV within six months (134). Such family-based approaches also enable parents and their children to jointly access care, which can improve retention (135).

Effective treatment services during childhood have the potential to establish lifelong treatment adherence. Updated WHO guidelines issued in 2019 clarify the latest available scientific evidence on optimal antiretroviral regimens for children living with HIV, including their transition to more suitable, fixed-dose regimens as they age (136).

A third of children living with HIV who are not accessing treatment are under 5 years old. Swift testing of infants exposed to HIV and an immediate start of antiretroviral therapy upon diagnosis are the first steps to ensuring the survival of children who have acquired HIV during pregnancy and delivery (111). Without early diagnosis and treatment, about half of infants with HIV die by the age of two years (112). Many HIV-exposed infants in low- and middle-income countries are not accessing early infant diagnosis, while the caregivers of infants who do undergo diagnosis can wait months for the results (*113*).

The use of point-of-care early infant diagnosis has been shown to improve the rate of return of test results to caregivers (98% test results returned, compared to 19% for traditional laboratory-based results) and to reduce waiting times for test results significantly (*112*). Quicker turnarounds of test results makes timely treatment for HIV-positive infants more likely (*114*, *115*), which can reduce their morbidity and mortality, as shown in several African countries (*112*, *116*).

In Mozambique, for instance, point-of-care early infant diagnosis increased the proportion of infants initiating antiretroviral therapy within two months by sevenfold (117), while in Malawi, same-day results raised the rate of antiretroviral therapy initiation to 91% (118). Since 2015, Unitaid has committed more than US\$ 150 million to support the introduction and integration of affordable point-of-care early infant diagnosis technologies in national diagnostic programmes in 15 countries. However, early infant diagnosis at six to eight weeks will only capture about 50% of new child infections. Children exposed to HIV during breastfeeding need to be tested to ensure they are promptly identified and started on treatment.

Sex workers

The unmet HIV service needs of sex workers seriously undermine their health and contribute significantly to overall HIV transmission—including the large epidemics in sub-Saharan Africa (137, 138). Criminalization of some or all aspects of sex work in most countries in the world is a major barrier to HIV and other health services for sex workers (see Chapter 4).

Many countries are not achieving the very high levels of condom use during paid sex that are required to reduce new HIV infections decisively among sex workers, clients and their other sexual partners: only 56 of 99 countries with recent data from sex worker surveys showed that at least 80% of respondents reported condom use at last paid sex. UNAIDS estimates suggest that the risk of HIV infection among female sex workers globally is 30 times that of women in the general population.

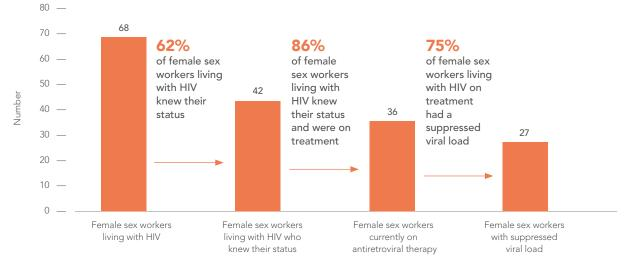
Interventions that work with and empower sex workers have been shown to have a dramatic positive impact (139, 140). In India's Mumbai and Thane districts, for example, interventions that empowered sex workers and supported collective action led to increased use of condoms during paid sex (141, 142). Safer paid sex can, in turn, have a big impact on HIV epidemics: a recent analysis from Yaoundé, Cameroon, found that increased condom use during paid sex had averted an estimated 18% [9–37%] of new HIV infections in that city since 1980 (143).

Increased access to PrEP and HIV self-testing through community-based programmes would be a major boost to combination HIV prevention among sex workers, especially for young sex workers who may struggle to negotiate safer sex with clients and partners. In Zimbabwe, for example, the Sisters Project offers integrated services in collaboration with community groups as part of a national programme for sex workers (144).

Studies among sex workers of all genders have found strong interest in PrEP (145, 146), but they have also identified important implementation challenges, and low retention rates are not uncommon (144, 147–149). Supportive interventions, including ones that address the full range of sex workers' health needs and reduce violence against them, are needed to increase PrEP uptake and retention (144, 150). Also emphasized in recent studies is the need to combine interventions such as PrEP with services that respond to the family planning needs of female sex workers (151).

Sustained investments in community and structural interventions are needed so that sex workers can benefit more fully from prevention, testing and treatment interventions (152). Where testing and

FIGURE 5.9



Female sex workers testing and treatment cascade, Zomba, Malawi, 2018

Source: USAID, PEPFAR, Linkages, UNC Project, CEDEP, the Global Fund. PLACE report Malawi. 2018 (https://www.fhi360.org/sites/default/files/media/documents/ resource-linkages-malawi-place-report.pdf, accessed 16 May 2020).

PROGRESS ACHIEVED ON LONG-ACTING PrEP AND ANTIRETROVIRAL THERAPY

HIV medicines that can be taken once a month—or even less frequently—could soon be an option for both PrEP and antiretroviral therapy, making HIV prevention and treatment simpler and more convenient than the daily oral dosing that is currently used.

The ATLAS and FLAIR trials found that a monthly or two-monthly injection with the antiretroviral drugs cabotegravir and rilpivirine is as effective as standard daily oral therapy (155–158). Preliminary data from the HPTN 083 trial also indicate that bimonthly injections of long-acting cabotegravir PrEP are safe and effective in preventing HIV in cisgender men and transgender women who have sex with men (159).

A large majority of study participants in the ATLAS and FLAIR trials said they preferred injections to daily oral treatment. In a separate, small study among HIV-positive women in the United States, a majority preferred the monthly injectable option, citing the convenience and confidentiality it afforded them (160).


Long-acting injectable antiretrovirals may better suit the needs, preferences and constraints of some individuals. They would also have some constraints. Injections administered by a clinician, for example, would imply more frequent clinical appointments than current oral therapy, which may not suit everybody (*161, 162*).

treatment services are accessible, acceptable and convenient for sex workers, large proportions of them start treatment and achieve viral suppression, as was seen in Zomba, Malawi, in 2018 (Figure 5.9) (153). Community-empowering approaches, such as those used in the Abriendo Puertas (Opening Doors) model in the Dominican Republic, have also been shown to increase condom use, protect against violence and boost treatment uptake (154).

Gay men and other men who have sex with men

Impressive successes have been achieved in reducing HIV infections and AIDS-related deaths among gay men and other men who have sex with men in several cities within Australia, North America and western Europe. High levels of condom use, adherence to PrEP and viral suppression have been shown to enable gay men and other men who have sex with men to protect their own health and that of their sexual partners. In particular, PrEP has emerged as a breakthrough addition to combination prevention among gay men and other men who have sex with men (see box). According to new research, PrEP also reduces the risk of hepatitis B at least tenfold (*163*).⁴ High rates of STIs in the context of expanding PrEP use, however, are a reminder of the ongoing need for integrated HIV and STI services (*164*).

The provision of PrEP to populations of gay men and other men who have sex with men is also uneven, with demand outstripping supply, including in high-income countries where awareness of PrEP is relatively high (*165*). A 2019 survey in the United Kingdom of Great Britain and Northern Ireland revealed that one in five gay men and other men who have sex with men who felt they would benefit from PrEP were unable or unsure how to access it (*166*). Even in the United States, which is the largest provider of PrEP globally, a recent study found that a sizeable minority of persons at higher risk of HIV lived in locations with no nearby PrEP provider (*167*).



Country reporting to UNAIDS shows that Brazil (with an estimated 15 000 total PrEP users, including more than 11 000 gay men and other men who have sex with men) was one of just a handful of countries in Latin America and the Caribbean providing PrEP at any significant scale in 2019. Country reports show that PrEP access among gay men and other men who have sex with men is also increasing in some sub-Saharan African countries (including Kenya, South Africa and Zimbabwe) and in Thailand (168).

HIV prevention gaps among communities of gay men and other men who have sex with men remain in many countries. Condom use is often low: in 23 of the 99 countries that have reported survey data to UNAIDS since 2015, less than 50% of gay men and other men who have sex with men said they used a condom the last time they had anal sex. Only 14 countries reported 80% or greater condom use at last anal sex among this population.

Insufficient HIV treatment coverage among gay men and other men who have sex with men is another

huge lost opportunity to save lives and prevent future HIV infections. There is overwhelming evidence that the risk of HIV transmission during sex is effectively zero when an HIV-positive person has an undetectable viral load (*169*). In Australia, for example, community-level viral suppression was strongly associated with a steep drop in the number of new HIV diagnoses among gay and bisexual men between 2012 and 2017 (*170*).

The success of U = U (undetectable equals untransmissable) as a prevention strategy, however, depends on people having an accurate understanding of their current viral load—which is not always the case. A recent study in three cities in the United States (Atlanta, Boston and Chicago) reported that one fifth of HIV-positive gay men and other men who have sex with men in a current relationship with an HIV-negative partner mistakenly believed they had an undetectable viral load (171). Such findings highlight the need for strategies that combine the pursuit of high levels of viral suppression with primary prevention of HIV infection through condom use and PrEP.

IN AUSTRALIA, PrEP IS REDUCING HIV INCIDENCE AND RESHAPING SAFER SEX

PrEP is an increasingly popular prevention option for gay men and other men who have sex with men in New South Wales, Australia, where it is contributing to an overall increase in HIV prevention coverage and a sustained decline in new HIV cases (172).

The number of gay and bisexual men newly diagnosed with HIV in 2019 (n = 215) was 15% lower than the average for the previous five years. Diagnoses of early stage infections also declined, which suggests that HIV incidence is falling (173).

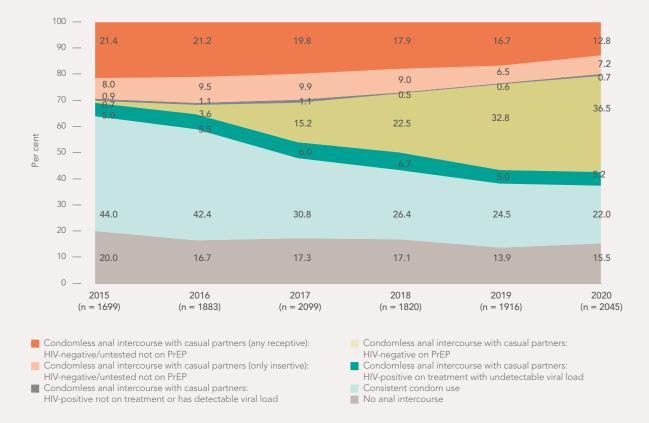
The decline in new HIV cases coincides with an increase in the proportion of gay men and other men who have sex with men with casual partners who reported at least one form of safe sex (e.g., avoiding anal intercourse, using condoms, using PrEP or having an undetectable viral load). According to data from the annual Sydney Gay Community Periodic Survey, that proportion rose from 69.8% in 2015 to 79.9% in 2020 (174).

More than 12 100 people considered to be at higher risk of HIV infection (99% of them male) were dispensed PrEP at least once in New South Wales between April 2018 and September 2019 (173). The actual number of men using PrEP is likely to be higher, since some men purchase supplies independently from abroad.



FIGURE 5.10

Proportion of gay men and other men who have sex with men with casual partners reporting consistent condom use, biomedical prevention and any condomless anal intercourse in the previous six months, Sydney, Australia, 2015–2020



Source: Broady T, Power C, Mao L, Bavinton B, Chan C, Bambridge C et al. Gay Community Periodic Survey: Sydney 2019. Sydney: Centre for Social Research in Health, UNSW Sydney; 2019. 2020 data shared via email by Martin Holt, Centre for Social Research in Health, Sydney, Australia, 11 May 2020.

Note: Consistent condom use includes men who report condom use for anal sex with casual male partners in the six months prior to the survey and no condomless anal intercourse with those partners.

The increasing use of PrEP appears to be changing the mix of favoured HIV prevention methods, with a greater reliance on PrEP to prevent HIV transmission. The latest Sydney Gay Community Periodic Survey data show that 36.5% of gay men and other men who have sex with men who reported condomless anal intercourse with casual partners were using PrEP to prevent HIV infection in March 2020, compared with 0.7% in March 2015 (Figure 5.10). The proportion of their peers who reported consistent condom use with casual partners decreased from 44.1% to 22.0% in the same period (174, 175).

Transgender people

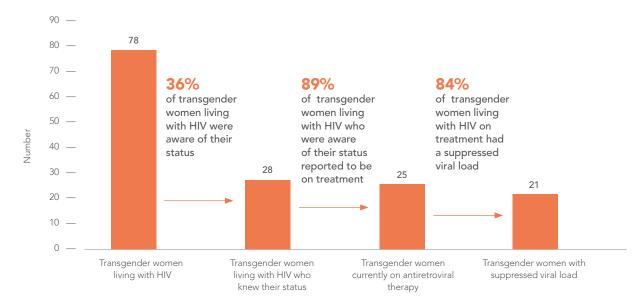
The struggles of the estimated 25 million transgender people worldwide have entered mainstream debate and policy-making in recent years, with gains achieved in legal rights and cultural acceptance in several countries and regions (176). However, transgender people still face distressing cultural, social and structural stigma and discrimination in the vast majority of countries.

Transgender women have some of the highest rates of HIV reported for any population, with HIV prevalence of up to 40% reported in some studies (177). A recent study in six large cities in the United States found HIV prevalence of 29% among transgender women, with at least half of the study participants having at least one STI (178). Intersecting factors stoke the vulnerability of transgender people to HIV infection and other health threats, including transphobia, social exclusion, violence and stigma (including selfstigma) (177). HIV risk can be especially high among transgender women who have been sexually assaulted, as shown in a recent study from Haiti, where transgender women with a history of forced sex were seven times more likely to be HIV-positive than peers who had been spared such experiences (179).

The stigma and discrimination endured by transgender people (including from health-care providers) is frequently associated with poor mental health, substance abuse, lack of familial and social support, homelessness and unemployment—all of which also compromise their access to HIV and other health services (177, 180–183). Among the 16 countries reporting data to UNAIDS since 2016, coverage of HIV prevention programmes among transgender people was under 60% in 11 countries.

PrEP can be highly effective in reducing HIV incidence among transgender people, as seen in a recent study from Washington State in the United States (184). Availability of PrEP is increasing, although some studies have highlighted uptake, retention and adherence challenges (185–187). Similarly, studies from Brazil and the United States have reported low rates of HIV testing and retention in HIV care, and low levels of treatment adherence and viral suppression among transgender women (188–190). Socioeconomic insecurity, anti-transgender discrimination, mistrust of health-care providers and a lack of transgender-specific information are major hindrances (191–194).

FIGURE 5.11



Transgender women testing and treatment cascade, Harare, Zimbabwe, 2019

Source: Harris T, Parmley L, Mapingure M, Mugurungi O, Rogers JH, Apollo T et al. HIV care cascade: men who have sex with men & transgender women/genderqueer, Zimbabwe. Conference on Retrovirology and Opportunistic Infections (CROI), Boston (MA), 8–11 March 2020. Abstract 1097. However, once HIV-positive transgender women know they are living with HIV, their levels of treatment initiation and viral suppression can be high, as has been seen in Zimbabwe (Figure 5.11) and San Francisco (191, 195). In the latter case, retention in care was associated with the outreach efforts of a partnership of community clinics, local public health organizations and researchers, which built on work done by the city's longstanding transgender health clinics (196).

People who inject drugs

More than 12% of the estimated 14.2 million people who injected drugs globally in 2019 were living with HIV, and the latest UNAIDS estimates suggest that a person who injected drugs in 2019 had a risk of acquiring HIV that was 29 times greater than a person who did not inject drugs.

The positive public health impact of harm reduction programmes that bring together needle–syringe programmes, opioid substitution therapy, overdose treatment, services for HIV and hepatitis C viral infection, and other services is well established (197). For example, New Zealand set up a needle–syringe exchange programme in the late 1980s, which grew to become a network of regional outlets, pharmacies and other providers that supply injecting drug users with free sterile injecting equipment and empathetic advice and information. A new study shows there was an average of one new HIV diagnosis per year among people who inject drugs in New Zealand from 1996 to 2018 (198).

Only a minority of countries provide harm reduction services, mostly on a very small scale and often in legal contexts that criminalize drug use and discourage people from accessing services (see Chapter 4 on decriminalization). Just 53 countries reported in 2019 that their national policies included explicit supportive references to harm reduction. The numbers of needles and syringes distributed in the majority of programmes also are insufficient (Table 5.2). Similarly, opioid substitution therapy services were provided in 86 countries globally in 2018, but few provide these services at sufficient scale.

Among the 14 countries that reported sexdisaggregated opioid substitution therapy coverage data to UNAIDS since 2015, just two achieved the recommended target of 40% coverage among men who inject drugs, and none had reached the target among women who inject drugs (Figure 5.12). Women who inject drugs have higher mortality rates and HIV prevalence than their male counterparts (199). They also experience higher rates of gender-based and intimate partner violence, which undermines their ability to practice safer sex (200, 201). Few gender-sensitive harm reduction programmes exist, but those that do offer encouraging examples of the kinds of interventions that can succeed (Table 5.3).

TABLE 5.2

Coverage of needles and syringes distributed per person who injects drugs by needle–syringe programmes, countries with available data, 2015–2019

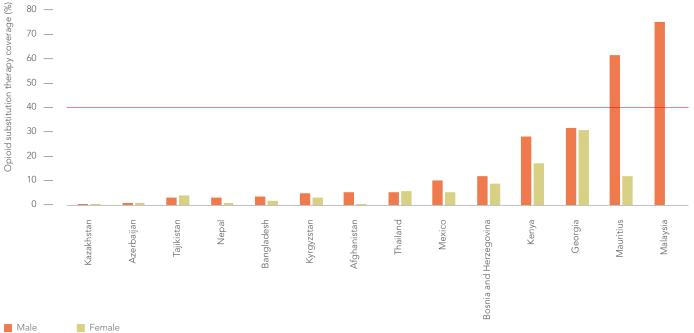
HIGH COVERAGE	MEDIUM COVERAGE	LOW COVERAGE
>200	100–200	<100
Australia, Austria, Cambodia, Finland, India, Luxembourg, Myanmar, New Zealand and Norway	Afghanistan, Bangladesh, Bosnia and Herzegovina, Czechia, Estonia, France, Ireland, Kenya, Kyrgyzstan, Malta, Montenegro, Morocco, Slovenia, Spain, Tajikistan, Uzbekistan and Viet Nam	Albania, Armenia, Azerbaijan, Belarus, Belgium, Bulgaria, Colombia, Cyprus, the Dominican Republic, Georgia, Greece, Hungary, Indonesia, Iran (Islamic Republic of), Israel, Italy, Kazakhstan, the Lao People's Democratic Republic, Latvia, Lithuania, Madagascar, Malaysia, Mali, Mauritius, Mexico, Nepal, North Macedonia, Pakistan, the Republic of Moldova, Romania, Senegal, Serbia, Seychelles, Thailand, Tunisia, Ukraine and the United Republic of Tanzania

Source: UNAIDS Global AIDS Monitoring, 2020 (see https://aidsinfo.unaids.org/).

FIGURE 5.12



Opioid substitution therapy coverage among people who inject drugs, by sex, countries with available data, 2015–2019



Source: UNAIDS Global AIDS Monitoring, 2020 (see https://aidsinfo.unaids.org/).



TABLE 5.3 Examples of best programme practices for women who inject drugs

COUNTRY	EXAMPLE OF BEST PRACTICE
Canada [†]	In Vancouver, SHEWAY provides specialized services to pregnant women who use drugs, focusing on the elimination of violence for women who use drugs and ensuring the best birth outcomes for their babies. The services offered include education, nutrition and substitution therapies. Pregnant women who use drugs are supported in their choice to continue or stop using drugs during their pregnancy, with differentiated approaches for both scenarios: focusing on the quality of drugs used if continuing or initiating substitution therapy if stopping drug use.
India	As part of providing HIV and harm reduction services to people living with HIV and people who use drugs (including their partners and families), the Social Awareness Service Organisation runs a programme dedicated to women who inject drugs. This programme includes a drop-in centre and provides harm reduction services. It also serves as a night shelter for homeless women who inject drugs, and there are plans to develop other services, such as vocational training and microcredit programmes.
Mauritius [#]	The Harm Reduction Community Container project, developed by Collectif Urgence Toxida, works to identify and support women who inject drugs, young people who inject drugs and others. It blends community-based health-care services (including HIV and viral hepatitis counselling, information on safe injecting practices and provision of sterile injecting equipment and condoms) with mobile units (that include a large proportion of women, many of whom have a history of injecting drug use) for people unwilling to attend the static site.
Spain "	In Catalonia, Metzineres, Environments of Shelter for Womxn who Use Drugs Surviving Violence is a grass- roots, client-led and holistic harm reduction programme exclusively for women, offering health, support, vocational and housing services. It is the first integrated harm reduction programme dedicated to women who use drugs in Catalonia and offers direct and flexible access to flexible services respectful of women's particular situations and lived experiences.
United Republic of Tanzania ⁱ	There is growing interest in the development of harm reduction services for women who inject drugs in Tanzania following efforts by Médecins du Monde to offer a gender-sensitive approach. The services include a weekly women-only evening with gender-based violence support, sexual health-care services covering sexually transmitted infections, peer-education activities, nutritional support, the provision of various commodities (injecting equipment, condoms, hygiene materials) and hair, make-up and washing.
Ukraine ⁱ	Initiated by the United Nations Office on Drugs and Crime (UNODC) and handed to municipal services across Ukraine since 2013, the Women for Women initiative has expanded availability of gender-sensitive HIV and harm reduction services. Services offered to women who inject drugs include prevention of gender-based violence (including counselling for male sexual partners), legal assistance, child care, hygiene and food supplies, shelter, self-esteem skills-building and employment support. Women who inject drugs are involved in delivering these services.

Source: IAS Co-Infections and Co-Morbidities Initiative. Women who inject drugs: overlooked, yet invisible. Geneva: International AIDS Society; 2019 (https://www.iasociety.org/Web/WebContent/File/2019_IAS_Brief_Women_who_inject_drugs.pdf, accessed 16 May 2020) based on i) UNODC, INPUD, UNAIDS, UNDP, UNFPA, WHO, USAID, PEPFAR. Implementing Comprehensive HIV and HCV Programmes with People Who Inject Drugs: Practical guidance for collaborative interventions, 2017. ii) UNODC, INPUD. Addressing the specific needs of women who inject drugs: Practical guide for service providers on gender-responsive HIV services. New York, 2016. iii) WHRIN members survey report on the status of harm reduction for women who use drugs, 2018.

A lack of political will and gaps in funding block the provision of harm reduction services in many countries (202). In 31 countries that reported expenditure data to UNAIDS between 2014 and 2018, 71% of spending on HIV services for people who use drugs was financed by external donors. The global community of people who use drugs has called for harm reduction services to be included in the benefits package of universal health coverage systems, arguing that the principles of universal health coverage demand that the needs of the poorest and most vulnerable people—including people who inject drugs—be addressed first (203). Supportive legal and law enforcement contexts are essential (204, 205). A recent systematic review of studies from nine countries has shown how the enforcement of punitive laws heightens HIV risk among people who inject drugs.⁵ In a study conducted in Mexico, people whose injecting equipment had been confiscated by the police in the previous six months were 2.4 times more likely to acquire HIV. People who inject drugs in Ukraine and who had recently avoided buying syringes for fear of the police were 3.3 times more likely to acquire HIV (206).

SUSTAINING COMMUNITY-LED SERVICES FOR KEY POPULATIONS IN KENYA AND MALAWI

Peers relaxing in the safe space at the Mamboleo Peer Empowerment Group drop-in center, Thika, Kenya. Credit: Nancy Coste for FHI 360

Community-led approaches to reaching key populations in Kenya and Malawi with HIV and gender-based violence services are being adopted by national HIV programmes following the success of innovative projects.

The two countries are among more than 30 where the USAID- and PEPFAR-funded LINKAGES project has worked since 2014 to reduce HIV transmission among key populations and improve their enrollment and retention in HIV treatment and care (207, 208).

With an estimated 1.1 million and 1.5 million people living with HIV in 2019, respectively, Kenya and Malawi have two of the largest HIV epidemics in the world. They have been making progress nationally in reducing new infections and diagnosing and treating increasing numbers of people living with HIV. However, there had been few specific efforts to reach key populations until 2015, when LINKAGES set up in areas with the highest HIV prevalence among key populations: six districts in Malawi (focused chiefly on female sex workers, their clients, and gay men and other men who have sex with men) and 17 counties in Kenya (focused on female sex workers, gay men and other men who have sex with men, and people who inject drugs).

Programme details varied between the two countries, but the building blocks for success were similar. The technical and organizational capacity of local partners was developed, which enabled many of them to qualify for direct external funding and to manage projects. Drop-in centres were established, giving members of key populations safe spaces to gather and access HIV and other health services, including HIV testing and antiretroviral therapy. Key population community members were trained to support the operation of the drop-in centres, and local health authorities authorized the centres to serve as HIV treatment sites. Crisis response teams and procedures were introduced for screening, reporting and responding to incidents of gender-based violence against individuals who visit the centres.

New methods were introduced to increase case detection among key populations, including index testing, an enhanced peer outreach approach and risk network referrals (209). This proved so effective in Kenya that the HIV case-finding rate among female sex workers, their clients, and gay men and other men who have sex with men at LINKAGES sites more than tripled in 2019, while the overall number of tests administered fell by 50%.⁶ In Malawi, case-finding among gay men and other men who have sex with men at LINKAGES sites improved from 4% in 2016 to 17% in 2019, and among female sex workers, it improved from 22% to 27% in 2018–2019. In early 2019, self-testing services were introduced at drop-in centres.

The project developed monitoring tools, such as unique identifier codes and a system that monitors the clinical service needs of key populations living with HIV and facilitates the scheduling of appointments for check-ups and viral load testing. Kenya's Ministry of Health later adopted the system.

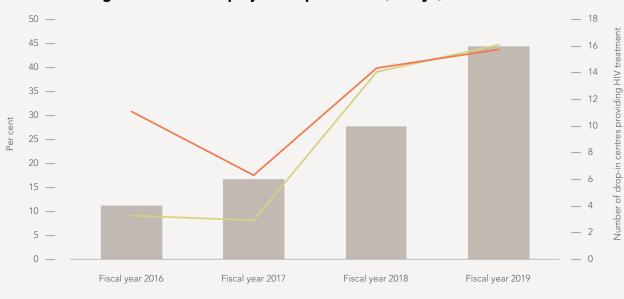
Those same tools are being used to implement Malawi's viral load monitoring strategy. They show high levels of viral suppression among gay men and other men who have sex with men (86%) and female sex workers (93%) who are retained in care and receive their viral load test results. A system known as LINK was also introduced in Malawi to monitor stigma and



discrimination against key populations at public health facilities, to identify the most key population-friendly facilities, and to guide training and sensitization interventions among service providers (210).

When the LINKAGES project in Kenya ended in September 2019, almost half of female sex workers and gay men and other men who have sex with men diagnosed with HIV through the LINKAGES programme initiated treatment at the drop-in centres (Figure 5.13). Working with the Bill & Melinda Gates Foundation-supported Jilinde project, LINKAGES also helped provide PrEP to about 9700 members of key populations in Kenya. The legacy of the project lives on at 35 drop-in centres run by local nongovernmental organizations, 16 of which operate as antiretroviral therapy satellite sites for county health facilities.

FIGURE 5.13



Percentage of female sex workers and gay men and other men who have sex with men who are linking to treatment at project drop-in centres, Kenya, 2016–2019

Number of drop-in centres providing HIV treatment

Female sex workers linked to treatment

Gay men and other men who have sex with men linked to treatment

Source: LINKAGES Kenya. Summary of achievements, March 2016–October 2019. Durham (NC): FHI 360; 2019 (https://www.fhi360.org/sites/default/files/media/documents/ Note: Only includes people who tested positive through the LINKAGES programme. In 2017, the case-finding increased faster than the number of drop-in centres providing

treatment, so the proportion of gay men and other men who had sex with men who tested positive and could link to care at a drop-in centre was lowe

People in prisons and other closed settings

On any given day, approximately 11 million people worldwide are in confinement (211). The vast majority of them are men, although the number of female prisoners is increasing: the number of women held in prisons and other closed settings globally has risen by 53% since 2000 (compared with a 20% increase among men) (212). Incarcerated women have specific health care needs that are seldom adequately met during incarceration (213). There is also evidence that transgender people experience higher rates of violence, particularly sexual violence, than cisgendered people in prison (214).

Drug injection and sexual intercourse occur worldwide in prisons. The risk of sexual violence among prisoners—and their insufficient access to condoms, lubricants, PrEP and harm reduction services—heighten their chances of acquiring HIV, hepatitis C and STIs (107). Among people who inject drugs, recent incarceration is associated with an 81% and 62% increased likelihood of HIV infection and hepatitis C infection, respectively (215).

Access to harm reduction in prisons remains low. In 2019, only six countries reported to UNAIDS that needle-syringe programmes were operational in prisons, and 20 countries reported that opioid substitution therapy programmes were operating in prisons. Many of these were pilot projects with low coverage (216). Necessary HIV prevention services, such as condoms and lubricants, are also seldom available (217, 218). Of the 99 countries that reported these data to UNAIDS in 2019, 37 stated that condoms and lubricants were available in at least some prisons. Consequently, the prevalence of HIV and hepatitis C virus in prisons and other closed settings is several times higher than in the broader community. Data reported to UNAIDS since 2015 suggest that 4.3% of incarcerated persons globally are living with HIV, rising to 16.4% in eastern and southern Africa. An estimated 1.8% of prisoners globally are living with HIV and hepatitis C coinfection.

Closed settings should, in theory, favour the delivery of effective testing and treatment services, although treatment interruptions and concerns about confidentiality and discrimination pose challenges (219). In 2019, 78 countries reported to UNAIDS that HIV testing was available at any time during detention or imprisonment, and 104



countries reported that antiretroviral therapy was available to all prisoners living with HIV. Coverage of antiretroviral therapy is improving, although gaps remain (Figure 5.14). The provision of hepatitis C virus testing and treatment is less extensive: 42 countries offered testing and 39 countries had treatment services in at least one prison in 2017 (220).

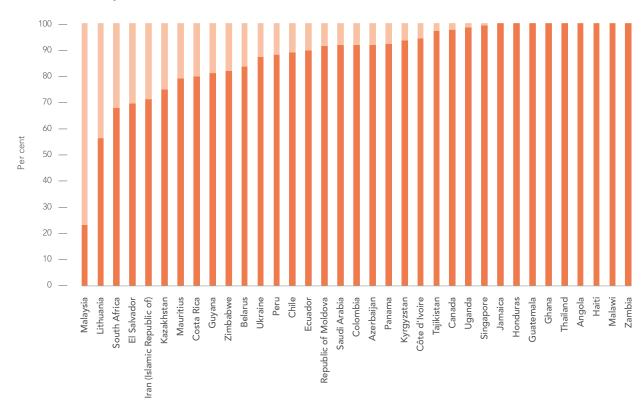
Crowded, poorly ventilated and unsanitary conditions increase the risk of tuberculosis and other communicable respiratory diseases, including COVID-19 (107, 221, 222). Many of the world's prisons are overcrowded, often by orders of magnitude. In the Philippines, for example, the prison occupancy rate exceeded capacity by more than 530% in March 2020 (223). The risk of acquiring tuberculosis is on average 23 times greater for incarcerated persons than for people in the general population (224, 225).

The United Nations Standard Minimum Rules for the Treatment of Prisoners (the Nelson Mandela Rules) make clear that health care for people in prison should be of the same standard as that available in the rest of the community (226). International guidelines recommend a comprehensive package of health interventions for



FIGURE 5.14

Gaps in antiretroviral therapy coverage among prisoners living with HIV, countries with available data, 2016–2019



Antiretroviral therapy coverage among prisoners
 Gap to reaching full coverage

Source: UNAIDS Global AIDS Monitoring, 2020 (see https://aidsinfo.unaids.org/).

prisons, including for HIV and tuberculosis (226, 227). Despite this, health-care services in closed settings are typically under-staffed and rudimentary (221, 228).

Individual, community and institutional barriers complicate HIV care and treatment adherence for people after their release, with women especially affected (214, 229, 230). These barriers can be overcome, however, if medical and case management needs are identified before people are released, and if arrangements are made for continuity of care between prison and community settings (231).

The COVID-19 pandemic has highlighted the obligation of all states under international human rights law to protect the health of people in prisons and detention facilities (232). Extremely high rates of COVID-19 infection and deaths have been observed in some prison settings, affecting both prisoners and prison staff (233, 234). People who remain incarcerated should have access to all necessary prevention, diagnostic and treatment services, including the ability to self-isolate (235).

Several countries are considering or applying practical reforms, including using detention as a last resort, avoiding pretrial detention, and allowing early release or home detention of persons convicted of nonviolent crimes (235). There are growing calls—including from the UN Inter-Agency Standing Committee—to end the incarceration of people for minor offences or for offences not consistent with international law (236, 237).

People on the move

There were an estimated 272 million international migrants in 2019, equal to about 3.5% of the global population (238).⁷ About two thirds of them were labour migrants (239). Migration is increasingly forced by conflict and violence, natural disasters and the effects of climate change (240). It is conservatively estimated that almost 71 million people were forcibly displaced in 2018, twice as many as two decades earlier, and this includes 26 million refugees, 3.5 million asylum seekers and 41.3 million internally displaced persons (241). The vast majority of these people were living in sub-Saharan Africa and the Middle East and

North Africa. Their numbers are expected to keep increasing: the World Bank estimates that up to 140 million people in densely populated regions of the world will be displaced by 2050 due to the effects of climate change (242).

A landmark study by The Lancet of global immigration patterns dating to the mid-1990s concluded that the health of people who migrate depends greatly on structural and political factors that determine the impetus for migration, the conditions of their journey and their destination. It also found that discrimination, gender inequalities and exclusion from health and social services repeatedly emerge as negative health influences for migrants (243).

Living in crowded camps, emergency shelters and informal settlements with limited access to health care, displaced people are often highly vulnerable to health threats, including COVID-19. Basic public health measures for COVID-19—such as physical distancing, proper hand hygiene and selfisolation—are extremely difficult to implement in refugee camps, leaving their inhabitants extremely vulnerable to an outbreak (244).

Despite increased efforts to integrate sexual and reproductive health services into humanitarian responses, many conflict-affected girls and women do not have adequate access to those services. Family planning services are especially neglected (245). A 2018 review of systematic reviews on perinatal outcomes among refugee and asylumseeking women has noted widespread, adverse pregnancy outcomes that are complicated by discrimination and poor access to services (246). The toll on the health of women is severe: an estimated 61% of maternal deaths globally occur in humanitarian crisis or fragile settings (247).

Research, such as a study among refugees from the Syrian Arab Republic, show that mental health is an important concern for migrant and refugee populations (248, 249). Many refugees and displaced people have survived repeated traumas, including during their transit, and the research reveals high levels of forced labour and widespread sexual violence and exploitation, including in humanitarian settings (239, 250). An extensive review of refugee and migrant health in Europe has found that any increased risk that refugees may have for specific diseases can largely be attributed to poor living conditions during and after migration, including in refugee camps (251). Those privations—combined with limited entitlements to public services—compromise the health of migrant workers, putting them at risk of HIV and/or tuberculosis infection (252–254).

A systematic review of studies among migrants to high-income countries found that large proportions of migrants living with HIV were infected after migration (255). In a large study from Uganda, for instance, the first two years after migration were associated with increased risk of HIV acquisition, with the risk diminishing afterwards (256). Migrants also are less likely than nationals to receive the health care they need should they become ill (257, 258). In the systematic review, migrants living with HIV presented for care later and were less likely to have good treatment outcomes than their nonmigrant peers (255).

A lack of health insurance, user fees, discrimination, social isolation, language and cultural barriers, exploitative working conditions, and fear of deportation are among the factors hindering access to health care (240, 259, 260). A study from the Netherlands, for example, found widespread uncertainty among migrants about their rights to health care and cited language problems as a major issue (261). A 2019 study among healthcare providers in Portugal cited administrative complexities as a significant obstacle (262). In response to the COVID-19 pandemic in early 2020, however, Portugal granted temporary residency rights to immigrants and asylum seekers who had applied for residency in the country, enabling them to access social and health benefits, including the national health service (263).


Incorporating migrants in national health programmes (including HIV programmes) makes sense from both human rights and public health perspectives. A modeling analysis from Botswana has found that excluding migrants from HIV services was holding back the country's HIV response: achieving the 2020 Fast-Track Targets for both citizens and migrants could prevent 34% more new HIV infections and avert 26% more AIDSrelated deaths (against a 2010 baseline) compared with limiting services to only citizens (264). Multimonth dispensing of antiretrovirals is an attractive option for migrant workers who travel back and forth between their home and host countries. In a study among Lesotho migrants working in South Africa, almost all of the participants (93%) preferred collecting three to six months of antiretroviral refills in Lesotho over accessing treatment in South Africa (265). Small, practical adjustments can also make a difference. In Yemen's capital, Sana'a, people living with HIV were given health cards that described their antiretroviral regimens and provided advice on what to do if they were unable to reach a health facility (including contacting an emergency hotline if they ran out of medication) (266).

Interventions to uphold the rights of migrant workers and strengthen their entitlements to health care are also needed (243). The International Organization for Migration (IOM), the International Labour Organization (ILO) and WHO have developed guidance and proposed actions to fulfil such obligations, including for the management of HIV and tuberculosis (267, 268).



CHAMPION PROFILE

DEMANDING ACTION AGAINST RAPE AND CHILD MARRIAGE UNDER LOCKDOWN IN SOUTH SUDAN



Women's rights and peace activist, Riya Williams Yuyada, is among the activists bringing these abuses to light and demanding action.

"Women's and girls' rights and COVID-19 are intertwined. There have been many cases of rape, including the gang rape of an eight-year-old girl and a woman who was seven months pregnant," Riya explains. "We are among the people taking them to hospital for treatment and advocating for them. We also organized a socially distanced silent march during lockdown to deliver a petition to Parliament that demands for women and girls to be protected."



Riya Williams Yuyada (left) was among the organizers of a silent march calling for greater protection of women and girls from rape during South Sudan's COVID-19 lockdown (right).

The co-founder of Crown the Woman– South Sudan, a grass-roots, womenled organization that protects and advocates for the rights of women and girls in the country, Riya is also concerned about reported increases in child marriage coinciding with girls being out of school during the COVID-19 lockdown.

"We are hearing that there are more child marriages happening. Because of confinement, they are happening quietly and out of our reach, so we are less able to act and engage the families to prevent it. We don't have the same opportunities to reach the girls themselves either. Normally we reach them at school, through our gender-based violence clubs, but when they are out of school, we don't know where they are staying."

Crown the Woman–South Sudan is figuring out how to reach women and girls during confinement, using social media to counter fake news about COVID-19 and conducting rural outreach activities to provide hand soap, gloves and information on the new coronavirus. The organization is also raising awareness on gender-based violence and using a national genderbased violence hotline (established with support from the United Nations Population Fund) that women and girls can use to report abuses and be connected to support.

"COVID-19 has affected us in

multiple ways—socially, politically, economically," reflects Riya. "In South Sudan, we have an ongoing peace process which commits to 35% inclusion of women in all levels of government. COVID-19 has slowed implementation, and we are worried that the commitment to include women will be lost. The peace process is a key way to ensure the rights of women and girls are integrated and upheld to stop gender-based violence."

Investment and sustainability

The funding mobilized for HIV over the past decades has saved millions of lives and strengthened the health systems of dozens of countries.

Free-of-charge antiretroviral medicines, HIV tests, condoms and other commodities—along with huge cadres of community health workers, enhanced health information and laboratory systems, strengthened procurement and supply chain management systems, and revived community health systems—are lasting legacies of the unprecedented global movement to fight HIV. Many of these resources are now playing important roles in the response to the COVID-19 pandemic.

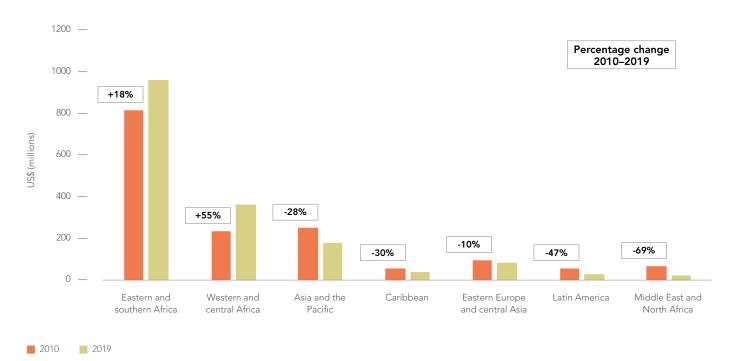
Despite their importance, however, pandemic response capacities have been under threat in recent years. The latest data show that the total resources available for HIV programmes in low- and middle-income countries have waned within the Sustainable Development Goals era, leaving HIV funding well short of the 2020 target set by the UN General Assembly in 2016. Financial resources from international sources for the HIV responses in these countries have declined by nearly 10% since 2015, with a 10% increase in bilateral funding from the United States Government—primarily through PEPFAR—offset by a 3% decline in funding from the Global Fund to Fight AIDS, Tuberculosis and Malaria (Global Fund) and a 31% decline in multilateral and bilateral contributions from other sources (see Chapter 2 for more details).⁸

The destinations of United States Government bilateral funding and Global Fund resources for HIV have shifted since 2010. Annual Global Fund disbursements to eastern and southern Africa and western and central Africa increased by 18% and 55%, respectively, during 2010–2019, and they decreased in all other regions (Figure 5.15). The trend reflects Global Fund Board decisions to concentrate the organization's support in regions with the largest burdens of disease and the least capacity to self-finance HIV programmes (270). Bilateral funding from the United States Government has similarly shifted to HIV responses in sub-Saharan Africa, including a US\$ 1.3 billion increase in annual funding to countries in eastern and southern Africa and an increase of more than US\$ 100 million in annual funding to countries in western and central Africa between 2010 and 2019 (Figure 5.16). United States Government bilateral funding for HIV responses in eastern Europe and central Asia also tripled during this period, from US\$ 13 million annually to US\$ 55 million annually.



8 Resource availability estimates are presented in constant 2016 US dollars to account for inflation and thus be comparable to the target that was set by the UN General Assembly in the 2016 Political Declaration on Ending AIDS.



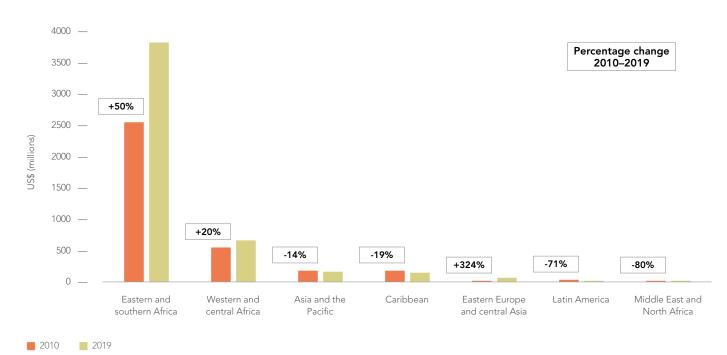


Change in disbursements by the Global Fund to Fight AIDS, Tuberculosis and Malaria, by region, 2010–2019

Source: Financials. In: The Global Fund [Internet]. Geneva: The Global Fund; c2020 (see https://www.theglobalfund.org/en/financials/); UNAIDS financial estimates, June 2020 (see http:// hivfinancial.unaids.org/hivfinancialdashboards.html).

FIGURE 5.16

Actual and percentage change in bilateral disbursements by the United States of America, by region, 2010–2019



Source: UNAIDS financial estimates, July 2020 (see http://hivfinancial.unaids.org/hivfinancialdashboards.html).

HIV funding is losing momentum

Domestic funding increased steadily over most of the past decade, and by 2019, it comprised 57% of total investments in the HIV responses of low- and middle-income countries. This is in line with broader health financing trends in those countries, where donor funding as a share of health spending has been declining for much of the past decade (271).

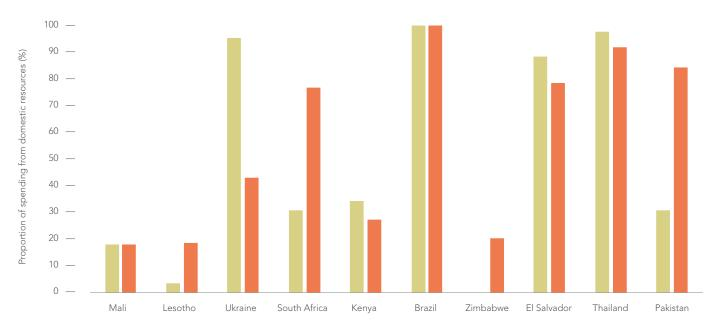
Momentum was lost in 2017, however, and domestic funding declined by 2% over the next two years.⁹ The biggest decreases in domestic investments in HIV during the 2017–2019 period were in eastern Europe and central Asia (27% decrease), eastern and southern Africa (14% decrease) and western and central Africa (12% decrease).

National HIV responses in low-income countries still heavily rely on external funding, while many

middle-income countries have struggled to transition to primarily domestically financed responses. Components of HIV programmes that depend heavily on external funding, such as those focused on key populations at higher risk of HIV infection, are at particular risk during funding transitions.

Financing for HIV-related interventions that focus on women and girls also may be vulnerable. The domestic share of spending on those interventions varies widely between countries—a proportion that can be quite different than the domestic share of total HIV spending (Figure 5.17). International assistance accounts for the vast majority of spending on women- and girlsfocused interventions in several countries where women and girls are disproportionately affected by HIV, especially in southern Africa.

FIGURE 5.17



Percentage of programme spending for women and girls and total HIV spending from domestic public resources, reporting countries, 2016–2019

Spending for women and girls

Source: UNAIDS Global AIDS Monitoring, 2018–2020 (see https://aidsinfo.unaids.org/)

Total HIV spending

Note: The interventions included cash transfers to girls (high-prevalence countries), PrEP for young women and adolescent girls (high-prevalence countries), gender programmes and the revention of the vertical transmission of HIV. Note: All data was reported in 2019, except: South Africa (2018); Ukraine and Lesotho (2017); and Mali (2016).



HIV TREATMENT SUPPLIES AND PRICES THREATENED BY THE COVID-19 PANDEMIC

Disruptions caused by the COVID-19 pandemic are threatening the supply of life-saving antiretroviral medicines and adding to the risk of price increases that can set back the HIV treatment programmes of low- and middle-income countries.

Civil society activism and competition from manufacturers of generic drugs drove down the prices of antiretroviral medicines from about US\$ 14 000 per person per year for first-line regimens in highincome countries in 1990 to about US\$ 1200 per year in low- and middle-income countries in 2003 (272). By 2018, the price per person per year in sub-Saharan Africa was under US\$ 100 for most fixed-dose combinations that include tenofovir (Figure 5.18) (273). The prices of other fixed-dose combinations also have continued to decline over the past few years (274).

FIGURE 5.18

Change in prices of antiretroviral medicines, 2016–2019



UNAIDS estimates that the market value for generic antiretroviral medicines within low- and middleincome countries was about US\$ 1.8 billion in 2018. Approximately 80% of generic antiretroviral medicines procured by low- and middle-income countries are currently manufactured in one country: India (273, 275–277).

While there remains significant scope for further price reductions in countries where generic antiretroviral drugs are not yet easily accessible, disruptions caused by the COVID-19 pandemic could have an opposite effect. Lockdowns, halted production, border closures and transport disruption threaten to affect the supply of materials and the manufacture and distribution of HIV medicines, with tighter supply factors possibly leading to pressure on market prices (*278*).

For example, supplies of key starting materials (which are precursors to active pharmaceutical ingredients) were affected by factory shutdowns in China during the first quarter of 2020. As of May 2020, there were indications that active pharmaceutical ingredient prices were increasing for tenofovir, efavirenz and ritonavir. Lockdown restrictions in India and elsewhere also reduced the production output of antiretroviral medicine manufacturers, while air freight charges (both to and from India) have also increased (278).

UNAIDS estimates suggest that those factors—and other cost drivers—could increase the final cost of some generic antiretroviral regimens by between 10% and 25% within just a few months if the risks imposed by COVID-19 are not mitigated (280). The severe economic impact of the COVID-19 pandemic—combined with possible volatile currency fluctuations—will leave many countries with little capacity to absorb cost increases in their HIV treatment programmes.

UNAIDS estimates and country-reported data indicate that more than 80% of people on HIV treatment in low- and middle-income countries are receiving either tenofovir/lamivudine/efavirenz or tenofovir/lamivudine/dolutegravir combinations as first-line regimens (278). Since those products may face potential supply chain delays, it is crucial to determine the risks to stock levels in countries, take early precautions to avert stock-outs and anticipate possible price increases.

HIV financing during global crises

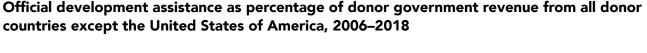
The turmoil associated with the COVID-19 pandemic presents all countries with difficult resource allocation decisions. Efficiency gains and budget cuts may be emphasized as governments seek ways to meet rising demands with limited resources. Recent history suggests that the HIV response could be negatively affected by this decision-making.

In the past decade, international funding for HIV was significantly affected after the 2008–2009 global financial crisis, the 2012–2013 Eurozone debt crisis and the European Union reaction to the increased flows of migrants and refugees in 2014–2015. During these periods, the reductions in official development assistance for HIV were more pronounced than the decreases in official development assistance for health overall. While the trend in assistance for health broadly followed trends in total official development assistance as

a percentage of government revenue in donor countries, assistance for HIV was hit hard (Figure 5.19). The effects were offset somewhat by the United States Government's increased funding for HIV. Official development assistance for HIV from other donors decreased in total, with a larger percentage allocated through multilateral channels. HIV funding from these donors has not yet recovered to pre-2014 levels (Figure 5.20).

In addition to a global health crisis, the COVID-19 pandemic and response is an economic shock of unprecedented scale. The International Monetary Fund (IMF) and World Bank expect the global economy to contract by about 3% in 2020 (279, 280). By comparison, during the 2008–2010 financial crisis, global real GDP growth shrank by 0.1% in 2009 (compared with 2008). The ILO has predicted that the pandemic could wipe out almost 7% percent of working hours globally by mid-2020, equal to 195 million full-time workers (281).

FIGURE 5.19





HIV official development assistance as a percentage of government revenue

Health official development assistance as a percentage of government revenue

- Total official development assistance as a percentage of government revenue

Source: Creditor Reporting System (CRS). In: OECD.Stat [database]. OECD; c2020 (https://stats.oecd.org/Index.aspx?DataSetCode=CRS1, accessed May 2020); World economic outlook, April 2020: the great lockdown. Washington (DC): International Monetary Fund; 2020; World Bank Open Data [database]. Washington (DC): World Bank; c2020 (data.worldbank.org); UNAIDS financial estimates, 2020 (see http://hivfinancial.unaids.org/hivfinancialdashboards.html).

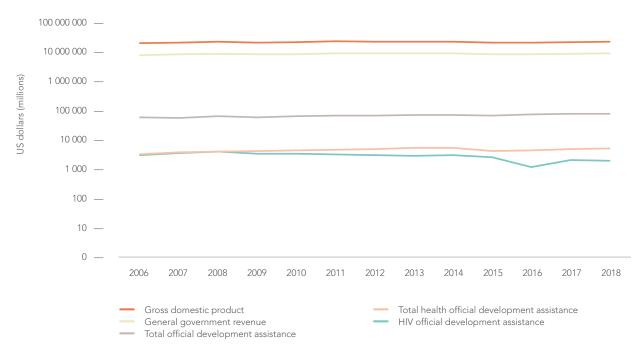
Government revenue is shrinking, just as additional investments are needed to protect people against the health, social and economic disruptions triggered by the pandemic. Low- and middleincome countries are especially at risk: many already are stricken with economic slowdowns, massive capital outflows and forbidding debt obligations (282). In sub-Saharan Africa, GDP growth is expected to slow from 2.4% in 2019 to well under -2% in 2020, marking the region's first recession in 25 years (280). Countries dependent on commodity exports-including the region's largest economies: Angola, Nigeria and South Africa-will be especially hard-hit.

High levels of debt exposure add to the vulnerability of countries. Indebtedness increased after the 2009 financial crisis as countries sought to bridge domestic investment savings gaps, encouraged by unusually low interest rates and exceptional levels of global liquidity. Due to sluggish global economic growth, however, commodity prices did not recover strongly enough to fuel the anticipated surges of economic growth across low- and middle-income countries. Even before the COVID-19 pandemic, more than 40% of low-income countries carried debt loads that were considered to be high-risk or in distress (283).

It's highly likely that most low- and middleincome countries will need external resources, including concessional finance, to cope with the impact of the pandemic (283). In April 2020, the UN proposed a three-phased approach for providing debt relief. This would involve a debt moratorium, followed by targeted debt relief, and then measures to address structural issues in the international debt architecture and prevent defaults (283). The World Bank and IMF have called for a temporary suspension of debt repayments for the poorest countries, pending other actions to address financing and debt relief needs (284). Debt repayments of some low-income countries were suspended in April 2020, and G20 countries pledged to free US\$ 20 billion in fiscal space for those countries to respond to COVID-19 (285).

FIGURE 5.20

Change in official development assistance and macroeconomic variables of donor countries (excluding the United States of America), 2006–2018



Source: OECD Creditor Reporting System (CRS). In: OECD.Stat [Internet]. OECD; 2020 (https://stats.oecd.org/Index.aspx?DataSetCode=CRS1, accessed May 2020); World economic outlook, April 2020: the great lockdown. Washington (DC): IMF; 2020; World Bank Open Data [database]. Washington (DC): World Bank; c2020 (data.worldbank. org); UNAIDS financial estimates, 2020 (see http://hivfinancial.unaids.org/hivfinancialdashboards.html).

Note: The graph shows official development assistance from all donors, excluding the United States of America. Note: The y axis uses a logarithmic scale, which allows large differences to be shown on the same graph. Between two points on the y axis, there is a tenfold difference: the difference between the first two points on the y axis is US\$ 9, between the next two points it is US\$ 90, and between the top two points it is US\$ 90 million



THE FALSE ECONOMY OF USER FEES

As the COVID-19 pandemic progresses, fiscal pressures might tempt a greater reliance on user fees and other forms of out-of-pocket payments to finance health care. Decades of evidence show that such recourse would be short-sighted and counterproductive.

According to the World Bank, people in low- and middle-income countries spend half a trillion US dollars annually—more than US\$ 80 per person—out of their own pockets to access health services (286). Total out-of-pocket spending (including user fees) more than doubled in low- and middle-income countries from 2000 to 2017, reaching about 40% of total health spending (Figure 5.21) (271). It comprised even larger shares in some of the most populous low- and middle-income countries, such as India (>65%), Indonesia (>48%) and Pakistan (>66%) (287, 288).

Similarly, evidence from western and central Africa shows that user charges (in the form of socalled consultation fees or payments required for HIV tests, CD4 cell counts, and viral load or other laboratory tests) undermine uptake of nominally free antiretroviral therapy, hinder the retention of people in care and reduce the quality of care (due to opportunistic infections going undiagnosed) (289). Other studies in Botswana, Nigeria, Senegal and Uganda confirmed that user fees undermine adherence to HIV treatment (290–293).

The fees have similar effects on general health service use (294). Surveys in Burundi, Chad, the Democratic Republic of the Congo, Haiti, Mali and Sierra Leone found that fees deter people from using public health facilities, forcing many to delay care, seek alternative care in the unregulated private sector or experiment with self-treatment (295). User fees also are an inefficient financing mechanism for health services, with anticipated revenue increases and improvements in service quality typically minor or absent (294, 296–298).

User fees are a false economy. Large amounts of funding are invested in health programmes aimed at reaching all in need, such as global programmes for HIV testing and treatment, tuberculosis prevention and treatment, and maternal and child health. When user fees and other supplementary fees (such as consultation or attendance fees) are imposed at health facilities, those charges prevent the poor and most vulnerable from accessing or benefiting from those services, undermining the aims of those investments.





Source: Global spending on health: a world in transition. Geneva: WHO; 2019 (https://www.who.int/health_financing/documents/health-expenditure-report-2019.pdf?ua=1, accessed 8 June 2020). Note: Shares of overall health spending in 2017.

No simple trade-offs

As the COVID-19 pandemic unfolds, the systems and programmes built to subdue epidemics and keep health threats at bay must be sustained. Simple trade-offs are not available: in making allocative decisions, governments and development partners have to consider the knock-on effects for the rest of the public health landscape (299).

The 2014–2015 Ebola outbreak in western Africa offers instructive lessons. One study estimated that a 50% reduction in access to health services during that outbreak led to an additional 10 600 deaths from malaria, AIDS-related illness and tuberculosis, almost equal to the number of deaths directly caused by Ebola (300). There also have been numerous reports during the COVID-19 crisis of disrupted access to services, including maternal care and immunization, HIV and tuberculosis care, and dialysis and cancer treatment. A rapid assessment in India, for example, indicated an almost 80% decline in daily tuberculosis notifications in April 2020 during the country's COVID-19 lockdown (301). As many as 117 million children worldwide could miss out on measles vaccinations due to the suspension of immunization campaigns during lockdowns (299).

Recent modelling has estimated that interruption of antiretroviral therapy for 20% of people living with HIV for six months would result in more than 110 000 additional AIDS-related deaths (302). A total disruption of antiretroviral therapy for six months could lead to more than 500 000 [471 000-673 0001 additional deaths from AIDS-related illnesses (including tuberculosis) in sub-Saharan Africa in 2020–2021 (303). This would effectively turn the clock back to 2008, when the treatment roll-out was still gathering pace and almost 1 million people in that region died due to AIDSrelated illnesses. Disrupted antiretroviral therapy would fuel HIV incidence and accelerate the spread of HIV drug resistance, setting back the HIV response even further (303, 304).

The Global Fund has estimated that US\$ 28.5 billion is needed over a 12-month period to adapt HIV, tuberculosis and malaria programmes to mitigate the impact of COVID-19, to train and protect health workers, to reinforce systems for

health so they don't collapse, and to respond to COVID-19 itself, particularly through testing, tracing and isolation, and by providing treatments as they become available (305). This amount is in addition to the resources already needed to keep the responses to these three disease on track.

Saving lives from COVID-19 cannot come at the expense of lives from other threats. Pitting spending on COVID-19 against spending on other potentially rampant public health threats, such as HIV and tuberculosis, conjures false and damaging trade-offs. This report has described in detail how the successes of the responses to HIV, tuberculosis, malaria, Ebola and other communicable diseases are vital contributions to the COVID-19 response.

Likewise, the world's collective failure to achieve the 2020 HIV targets exposes systemic weaknesses and entrenched inequalities. The gaps in the HIV response raise questions about what might have been. What if the required investments had been made and the UNAIDS Fast-Track Strategy had been fully implemented? What if global pandemic response capacities had been stronger when COVID-19 found its first human host? The international community cannot re-write the past, but it can move forward together on a shared commitment to make strong investments in global pandemic response capacity and the community health systems that have become the backbone of HIV programmes across the world (306).

References

- Mayhew SH, Sweeney S, Warren C, Collumbien M, Ndwiga C, Mutemwa R et al. Numbers, people and multiple truths: how interactions influence integration. Insights from case studies of HIV and reproductive health services delivery in Kenya. Health Policy Plan. 2017;32(Suppl4):iv67-iv81.
- 2. Kruk ME, Gage AD, Arsenault C, Jordan K, Leslie HH, Roder-DeWan S et al. High-quality health systems in the Sustainable Development Goals era: time for a revolution. Lancet Glob Health. 2018;6(11):e1196-e1252.
- 3. Warren C, Hopkins J, Narasimhan M, Collins L, Askew A, Mayhew SH. Health systems and the SDGs: lessons from an integrated HIV and SRHR health systems response. Health Policy Plan. 2017;32(Suppl 4):iv102-iv107.
- 4. Political Declaration of the High-Level Meeting on Universal Health Coverage. Resolution adopted by the General Assembly on 10 October 2019. In: Seventy-fourth session of the General Assembly. New York: United Nations General Assembly; 10 October 2019 (A/RES/74/2; https://undocs.org/en/A/RES/74/2).
- Ooms G, Ottersen T, Jahn A, Agyepong IA. Addressing the fragmentation of global health: the Lancet Commission on synergies between universal health coverage, health security, and health promotion. The Lancet. 2018 Sep 29;392(10153):1098-9.
- PITCH, Aidsfonds, Frontline AIDS. Towards transformative integration of the HIV/AIDS response into Universal Health Coverage: experiences from Indonesia, Kenya, Uganda and Ukraine. Amsterdam: Aidsfonds; 2019 (https:// frontlineaids.org/wp-content/uploads/2019/03/0034-PITCH_Global-Report_WEB.pdf, accessed 14 June 2014).
- Office of the Inspector General of the Global Fund. Audit report: Global Fund transition management processes. Geneva: The Global Fund; 2018 (https://www.theglobalfund.org/media/7634/oig_gf-oig-18-017_report_en.pdf, accessed 14 June 2014).
- 8. Sparkes SP, Kutzin J. HIV prevention and care as part of universal health coverage. Bull World Health Organ. 2020;98(2):80-80A.
- 9. HIV and universal health coverage: a guide for civil society. Geneva: UNAIDS; 2019.
- 10. Kittelsen SK, Fukuda-Parr S, Storeng KT. Editorial: the political determinants of health inequities and universal health coverage. Globalization Health. 2019;15(Suppl 1):73.
- 11. Sanders D, Nandi S, Labonté R, Vance C, Van Damme W. From primary health care to universal health coverage—one step forward and two steps back. The Lancet. 2019;394:619-20.
- 12. Ooms G, Kruja K. The integration of the global HIV/AIDS response into universal health coverage: desirable, perhaps possible, but far from easy. Globalization Health. 2019;15(1):41.
- 13. Vermeulen M, Stegling C. Shattering the myths around "universal" health coverage. In: Frontline AIDS [Internet]. 15 March 2019. Hove (UK): Frontline AIDS; c2020 (https://frontlineaids.org/shattering-the-myths-around-universal-healthcoverage/, accessed 14 June 2020).
- Rajan D, Mathurapote N, Putthasri W, Posayanonda T, Pinprateep P, de Courcelles S et al. The triangle that moves the mountain: nine years of Thailand's National Health Assembly (2008–2016). Geneva: WHO; 2017 (https://apps.who.int/ iris/bitstream/handle/10665/260464/WHO-UHC-HGF-HGS-2017.1-eng.pdf?sequence=1&isAllowed=y, accessed 14 June 2020).
- Jacobs B, Ir P, Bigdeli M, Annear PL, Van Damme W. Addressing access barriers to health services: an analytical framework for selecting appropriate interventions in low-income Asian countries. Health Policy Plan. 2012;27(4):288-300.
- 16. Msuya J. Horizontal and vertical delivery of health services: what are the trade-offs? Washington (DC): World Bank; 2005.
- 17. De Maeseneer J, van Weel C, Egilman D, Mfenyana K, Kaufman A, Sewankambo N. Strengthening primary care: addressing the disparity between vertical and horizontal investment. Br J Gen Pract. 2008;58(546):3-4.
- Bulstra C, Hontelez J, Atun R, Barnighausen T. Integration as a growing priority in the context of the HIV response: defining the scope of integration. Paper presented to the Technical Consultation on HIV Integration with other health services: 2025 target setting, and 2021–2030 resource needs and impact estimation. Rio de Janeiro; March 2020.
- 19. Church K, Wringe A, Lewin S, Ploubidis GB, Fakudze P; Integra Initiative et al. Exploring the feasibility of service integration in a low-income setting: a mixed methods investigation into different models of reproductive health and HIV care in Swaziland. PLoS ONE. 2015;10(5):e0126144.
- 20. Shigayeva A, Atun R, McKee M, Coker R. Health systems, communicable diseases and integration. Health Policy Plan. 2010;25:i4-i20.

- 21. Mayhew SH, Hopkins J, Warren CE. Building integrated health systems: lessons from HIV, sexual and reproductive health integration. Health Policy Plan. 2017;32(S4):iv1-iv5.
- 22. Rosenberg NE, Bhushan NL, Vansia D, Phanga T, Maseko B, Nthani T et al. Comparing youth-friendly health services to the standard of care through "Girl Power-Malawi": a quasi-experimental cohort study. J Acquir Immune Defic Syndr. 2018;79(4):458-66.
- 23. Ngo AD, Ha TH, Rule J, Dang CV. Peer-based education and the integration of HIV and sexual and reproductive health services for young people in Vietnam: evidence from a project evaluation. PLoS One. 2013;8(11):e80951.
- 24. Narasimhan M, Yeh PT, Haberlen S, Warren CE, Kennedy CE. Integration of HIV testing services into family planning services: a systematic review. Reprod Health. 2019;16(Suppl 1):61.
- Mansoor LE, Yende-Zuma N, Baxter C, Mngadi KT, Dawood H, Gengiah TN et al. Integrated provision of topical preexposure prophylaxis in routine family planning services in South Africa: a non-inferiority randomized controlled trial. J Int AIDS Soc. 2019:22(9):e25381.
- Davey D, Myer L, Bukusi E, Ramogola-Masire D, Kilembe W, Klausner JD. Integrating human immunodeficiency virus and reproductive, maternal and child, and tuberculosis health services within national health systems. Curr HIV/AIDS Rep. 2016;13(3):170-6.
- 27. Wilcher R, Hoke T, Adamchak SE, Cates W Jr. Integration of family planning into HIV services: a synthesis of recent evidence. AIDS. 2013;27(Suppl 1):S65-75.
- Kiragu K, Collins L, Von Zinkernagel D, Mushavi A. Integrating PMTCT into maternal, newborn, and child health and related services: experiences from the Global Plan priority countries. J Acquir Immune Defic Syndr. 2017;75(Suppl 1):S36-S42.
- 29. Price JE, Leslie JA, Welsh M, Binagwaho A. Integrating HIV clinical services into primary health care in Rwanda: a measure of quantitative effects. AIDS Care. 2009;21(5):608-14.
- 30. Mutabazi JC, Zarowsky C, Trottier H. The impact of programs for prevention of mother-to-child transmission of HIV on health care services and systems in sub-Saharan Africa—a review. Public Health Rev. 2017;38:28.
- Aliyu MH, Blevins M, Audet CM, Kalish M, Gebi UI, Onwukekwe O et al. Integrated prevention of mother-to-child HIV transmission services, antiretroviral therapy initiation, and maternal and infant retention in care in rural north-central Nigeria: a cluster-randomised controlled trial. Lancet HIV. 2016;3(5):e202-e211.
- Myer L, Phillips TK, Zerbe A, Brittain K, Lesosky M, Hsiao N-Y et al. Integration of postpartum healthcare services for HIV-infected women and their infants in South Africa: a randomised controlled trial. PLoS Med. 2018;15(3):e1002547.
- Nair KS, Piang LLK, Tiwari VK, Raj S, Nandan D. Prevention of vertical transmission of HIV in India through service integration: lessons from Mysore District, Karnataka. WHO South East Asia J Public Health. 2013;2(2):121-7.
- 34. Nance N, Pendo P, Masanja J, Ngilangwa DP, Webb K, Noronha R et al. Short-term effectiveness of a community health worker intervention for HIV-infected pregnant women in Tanzania to improve treatment adherence and retention in care: a cluster-randomized trial. PLoS ONE. 2017;12(8):e0181919.
- 35. Washington S, Owuor K, Turan JM, Steinfeld RL, Onono M, Shade SB et al. Implementation and operational research: effect of integration of HIV care and treatment into antenatal care clinics on mother-to-child HIV transmission and maternal outcomes in Nyanza, Kenya: results from the SHAIP cluster randomized controlled trial. J Acquir Immune Defic Syndr. 2015;69(5):e164-e171.
- Whembolua GS, Muvuka B, Tshiswaka DI, Conserve DF. Socio-structural factors influencing the prevention of motherto-child transmission of HIV in the Democratic Republic of the Congo: a systematic review. Matern Child Health J. 2019;23(7):880-9.
- 37. Going the "last mile" to EMTCT: a road map for ending the HIV epidemic in children. New York: UNICEF; 2020.
- Gupta S, Kabami J, Chamie G, Sang N, Kwarisiima D, Black D et al. Population-level HIV-free infant survival in the SEARCH trial. Conference on Retroviruses and Opportunistic Infections (CROI), Boston, August 3–November 3 2020. Abstract 134.
- 39. Paediatric estimates. Bern: UNAIDS Reference Group on Estimates, Modelling and Predictions; 2019.
- 40. Going the "last mile" to EMTCT: a road map for ending the HIV epidemic in children. New York: UNICEF; 2020.
- Achebe K, Isehak A, Golin RA, Quick T, Stern A, Ismail A. Strategies to improve retention of mother–baby pairs in PMTCT programs. New York: Child Survival Working Group; 2018 (https://www.childrenandaids.org/sites/default/ files/2018-07/02-Strategies-to-improve-retention-CSWG.pdf, accessed 14 June 2020).
- 42. Yourkavitch J, Hassmiller Lich K, Flax VL, Okello ES, Kadzandira J, Katahoire AR et al. Interactions among poverty, gender, and health systems affect women's participation in services to prevent HIV transmission from mother to child: a causal loop analysis. PLoS One. 2018;13:e0197239.

- 43. Mbuagbaw L, Medley N, Darzi AJ, Richardson M, Habiba Garga K, Ongolo-Zogo P. Health system and community level interventions for improving antenatal care coverage and health outcomes. Cochrane Database Syst Rev. 2015;(12):CD010994.
- 44. Our impact 2017: mothers2mothers annual evaluation. Cape Town: mothers2mothers; 2018 (https://www.m2m.org/wp-content/uploads/2018/07/18_0719_AnnualEvaluation_Onepager_FINALNoMarks.pdf).
- 45. Igumbor JO, Ouma J, Otwombe K, Musenge E, Anyanwu FC, Basera T et al. Effect of a Mentor Mother Programme on retention of mother–baby pairs in HIV care: a secondary analysis of programme data in Uganda. PLoS One. 2019;14(10):e0223332.
- 46. Global tuberculosis report, 2019. Geneva: WHO; 2019.
- 47. Quoted in: Davey DJ, Myer L, Bukusi E, Ramogola-Masire D, Kilembe W, Klausner JD. Integrating human immunodeficiency virus and reproductive, maternal and child and tuberculosis health services within national health systems. Curr HIV/AIDS Rep. 2016;13(3):170-6.
- 48. Kalonji D, Mahomed OH. Health system challenges affecting HIV and tuberculosis integration at primary healthcare clinics in Durban, South Africa. Afr J Prim Health Care Fam Med. 2019;11(1):e1-e7.
- 49. Churchyard GJ, Mametja LD, Mvusi L, Ndjeka N, Hesseling AC, Reid A et al. Tuberculosis control in South Africa: successes, challenges and recommendations. S Afr Med J. 2014;104(3 Suppl 1):244-8.
- 50. Naidoo K, Gengiah S, Singh S, Stillo J, Padayatchi N. Quality of TB care among people living with HIV: gaps and solutions. J Clin Tuberc Other Mycobact Dis. 2019;17:100122.
- 51. Sinai I, Cleghorn F, Kinkel HF. Improving management of tuberculosis in people living with HIV in South Africa through integration of HIV and tuberculosis services: a proof of concept study. BMC Health Serv Res. 2018;18(1):711.
- 52. Herce ME, Morse J, Luhanga D, Harris J, Smith HJ, Besa S et al. Integrating HIV care and treatment into tuberculosis clinics in Lusaka, Zambia: results from a before-after quasi-experimental study. BMC Infect Dis. 2018;18(1):536.
- 53. Burnett SM, Zawedde-Muyanja S, Hermans SM, Weaver MR, Colebunders R, Manabe YC. Effect of TB/HIV integration on TB and HIV indicators in rural Ugandan health facilities. J Acquir Immune Defic Syndr. 2018;79(5):605-11.
- 54. Global hepatitis report 2017. Geneva: WHO; 2017.
- 55. Socías ME, Karamouzian M, Parent S, Barletta J, Bird K, Ti L. Integrated models of care for people who inject drugs and live with hepatitis C virus: a systematic review. Int J Drug Policy. 2019;72:146-59.
- 56. Progress report on access to hepatitis C treatment: focus on overcoming barriers in low- and middle-income countries. Geneva: WHO; 2018.
- 57. Solomon SS, Quinn TC, Solomon S, McFall AM, Srikrishnan AK, Verma V et al. Integrating HCV testing with HIV programs improves hepatitis C outcomes in people who inject drugs: a cluster-randomized trial. J Hepatol. 2020;72(1):67-74.
- 58. Clipman SJ, Mehta SH, Srikrishnan AK, Zook KJ, Dugga P, Mohapatra S et al. Explosive HIV and HCV epidemics driven by network viraemia among people who inject drugs. Conference on Retroviruses and Opportunistic Infections (CROI), Boston, 3 August–3 November 2020. Abstract 147.
- 59. Ratmann O, Kagaayi J, Hall M, Golubchick T, Kigozi G, Xi X et al. Quantifying HIV transmission flow between high-prevalence hotspots and surrounding communities: a population-based study in Rakai, Uganda. Lancet HIV. 2020;7(3):e173-e183.
- 60. Global health estimates 2016: deaths by cause, age, sex, by country and by region, 2000–2016. Geneva: WHO; 2018 (https://www.who.int/healthinfo/global_burden_disease/estimates/en/, accessed 14 June 2020).
- 61. Patel P, Rose CE, Collins PY, Nuche-Berenguer B, Sahasrabuddhe VV, Peprah E et al. Noncommunicable diseases among HIV-infected persons in low-income and middle-income countries: a systematic review and meta-analysis. AIDS. 2018 Jul 1;32(Suppl1):S5-S20.
- 62. Pokhrel KN, Gaulee Pokhrel K, Neupane SR, Sharma VD. Harmful alcohol drinking among HIV-positive people in Nepal: an overlooked threat to anti-retroviral therapy adherence and health-related quality of life. Glob Health Action. 2018;11(1):1441783.
- 63. Integrating Tobacco Control into Tuberculosis and HIV Responses. In: UNDP.org [Internet]. 25 September 2018. New York: UNDP; c2020 (https://www.undp.org/content/undp/en/home/librarypage/hiv-aids/integrating-tobacco-control-into-tuberculosis-and-hiv-responses.html, accessed 14 June 2020).
- 64. Duffy M, Ojikutu B, Andrian S, Sohgn E, Minior T, Hirschhorn LR. Non-communicable diseases and HIV care and treatment: models of integrated service delivery. Trop Med Int Health. 2017;22(8):926-37.

- Njuguna B, Vorkoper S, Patel P, Reid MJA, Vedanthan R, Pfaff C et al. Models of integration of HIV and noncommunicable disease care in sub-Saharan Africa: lessons learned and evidence gaps. AIDS. 2018;32(Suppl1):S33-S42.
- 66. Chamie G, Kamya MR, Petersen ML, Havlir DV. Reaching 90–90–90 in rural communities in East Africa: lessons from the Sustainable East Africa Research in Community Health Trial. Curr Opin HIV AIDS. 2019;14(6):449-54.
- 67. Rawat A, Uebel K, Moore D, Yassi A. Integrated HIV care into primary health care clinics and the influence on diabetes and hypertension care: an interrupted time series analysis in Free State, South Africa over 4 years. J Acquir Immune Defic Syndr. 2018;77(5):476-83.
- 68. Watt N, Sigfrid L, Legido-Quigley H, Hogarth S, Maimaris W, Otero-García L et al. Health systems facilitators and barriers to the integration of HIV and chronic disease services: lessons learnt from a systematic review. Health Policy Plan. 2017;32(Suppl4):iv13-iv26.
- 69. Rabkin M, de Pinho H, Michaels-Strasser S, Naitore D, Rawat A, Topp SM. Strengthening the health workforce to support integration of HIV and noncommunicable disease services in sub-Saharan Africa. AIDS. 2018 Jul 1;32(Suppl 1):S47-S54.
- 70. Aranda S, Berkley S, Cowal S, Dybul M, Evans T, Iversen K et al. Ending cervical cancer: a call to action. Int J Gynaecol Obstet. 2017;138(Suppl 1):4-6.
- 71. Arbyn M, Weiderpass E, Bruni L, de Sanjose S, Sariya M, Ferlay J et al. Estimates of incidence and mortality of cervical cancer in 2018: a worldwide analysis. The Lancet. 2020;8(2):e191-e203.
- 72. Kelly H, Weiss HA, Benavente Y, de Sanjose S, Mayaud P; ART and HPV Review Group. Association of antiretroviral therapy with high-risk human papillomavirus, cervical intraepithelial neoplasia, and invasive cervical cancer in women living with HIV: a systematic review and meta-analysis. Lancet HIV. 2018;5(1):e45-e58.
- 73. WHO EB recommends the adoption of the strategy for elimination of cervical cancer. In: who.int [Internet]. 5 February 2020. Geneva: WHO; c2020 (https://www.who.int/news-room/detail/05-02-2020-who-eb-recommends-the-adoption-of-the-strategy-for-elimination-of-cervical-cancer#:~:text=The%20proposed%20resolution%20recommends%20 that,for%20the%20period%202020%E2%80%932030, accessed 14 June 2020).
- 74. Cervical cancer prevention and control: accelerating the elimination of cervical cancer as a public health problem. Draft resolution. In: 146th session of the Executive Board. WHO; 4 February 2020 (EB146/CONF./5; https://apps.who. int/gb/ebwha/pdf_files/EB146/B146_CONF5-en.pdf).
- 75. Brisson M, Kim JJ, Canfell K, Drolet M, Gingras G, Burger EA et al. Impact of HPV vaccination and cervical screening on cervical cancer elimination: a comparative modelling analysis in 78 low-income and lower-middle-income countries. The Lancet. 2020;395(10224):P575-90.
- 76. Jit M, Brisson M, Portnoy A, Hutubessy R. Cost-effectiveness of female human papillomavirus vaccination in 179 countries: a PRIME modelling study. Lancet Glob Health. 2014;2:406-14.
- 77. Bruni L, Diaz M, Barrionuevo-Rosas L, Herrero R, Bray F, Bosch FX et al. Global estimates of human papillomavirus vaccination coverage by region and income level: a pooled analysis. Lancet Glob Health. 2016;4(7):e453-e463.
- Hewett PC, Nalubamba M, Bozzani F, Digitale J, Vu L, Yam E et al. Randomized evaluation and cost-effectiveness of HIV and sexual and reproductive health service referral and linkage models in Zambia. BMC Public Health. 2016;16:785.
- 79. Sigfrid L, Murphy G, Haldane V, Chuah FLH, Ong SE, Cervero-Liceras F et al. Integrating cervical cancer with HIV healthcare services: a systematic review. PLoS One. 2017;12(7):e0181156.
- Watts DH, Albertini J, Cazier C, Kuzmich H, Shakarishivili A, Prainito A et al. Lessons learned from implementation of cervical cancer screening in HIV treatment settings in the U.S. President's Emergency Plan for AIDS Relief (PEPFAR). Aortic Conference, Maputo, 5–8 November. Poster presentation.
- The little-known links between cervical cancer and HIV. In: UNAIDS.org [Internet]. 31 May 2019. Geneva: UNAIDS; c2020 (https://www.unaids.org/en/resources/presscentre/featurestories/2019/may/20190531_cervical-cancer-hiv, accessed 14 June 2020).
- Khozaim K, Orang'o E, Christoffersen-Deb A, Itsura P, Oguda J, Muliro H et al. Successes and challenges of establishing a cervical cancer screening and treatment program in western Kenya. Int J Gynaecol Obstet. 2014;124(1):12-8.
- 83. Shiferaw N, Salvador-Davila G, Kassahun K, Brooks MI, Weldegebreal T, Tilahun Y et al. The single-visit approach as a cervical cancer prevention strategy among women with HIV in Ethiopia: successes and lessons learned. Glob Health Sci Pract. 2016;4(1):87-98.
- 84. Economic and social consequences of cancer in Kenya: case studies of selected households. Washington (DC): The World Bank; April 2020.

- 85. Remien RH, Stirratt MJ, Nguyen N, Robbins RN, Pala AN, Mellins CA. Mental health and HIV/AIDS: the need for an integrated response. AIDS. 2019;33(9):1411-20.
- 86. Jonsson GN, Davies N, Freeman C, Joska J, Prahad S, Thom R et al. Management of mental health disorders in HIVpositive patients. S Afr J HIV Med. 2013;4:155-65.
- 87. Kendall CE, Wong J, Taljaard M, Glazier RH, Hogg W, Younger J et al. A cross-sectional, population-based study measuring comorbidity among people living with HIV in Ontario. BMC Public Health. 2014;14:161.
- 88. Bhatia MS, Munjal S. Prevalence of depression in people living with HIV/AIDS undergoing antiretroviral therapy and factors associated with it. J Clin Diagn Res. 2014;8(10):WC01-4.
- 89. Gonzalez JS, Batchelder AW, Psaros C, Safren SA. Depression and HIV/AIDS treatment nonadherence: a review and meta-analysis. J Acquir Immune Defic Syndr. 2011;58(2):181-7.
- 90. Coleman SM, Blashill AJ, Gandhi RT, Safren SA, Freudenreich O. Impact of integrated and measurement-based depression care: clinical experience in an HIV clinic. Psychosomatics. 2012;53:51-7.
- 91. Rodkjaer LO, Laursen T, Seeberg K, Drouin M, Johanse H, Dyrehave C et al. The effect of a mind-body intervention on mental health and coping self-efficacy in HIV-infected individuals: a feasibility study. J Altern Complement Med. 2017;23:326-30.
- 92. Chuah FLH, Haldane VE, Cervero-Liceras F, Ong SE, Sigrid LA, Murphy G et al. Interventions and approaches to integrating HIV and mental health services: a systematic review. Health Policy Plan. 2017;32(Suppl 4):iv27-iv47.
- 93. Chisholm D, Johansson KA, Raykar N, Megiddo I, Nigam A, Strand KB et al. Universal health coverage for mental, neurological, and substance use disorders: an extended cost-effectiveness analysis. In: Patel V, Chisholm D, Dua T, Laxminarayan R, Medina-Mora ME, eds. Mental, neurological, and substance use disorders, disease control priorities. Third edition. Washington (DC): World Bank; 2016.
- 94. Dhana A, Luchters S, Moore L, Lafort Y, Roy A, Scorgie F et al. Systematic review of facility-based sexual and reproductive health services for female sex workers in Africa. Global Health. 2014;10:46.
- 95. Rinaldi G, Kiadaliri AA, Haghparast-Bidgoli H. Cost effectiveness of HIV and sexual reproductive health interventions targeting sex workers: a systematic review. Cost Eff Resour Alloc. 2018;16:63.
- 96. Reza-Paul S, Lazarus L, Maiya R, Venukumar KT, Lakshmi B, Roy A et al. Delivering community-led integrated HIV and sexual and reproductive health services for sex workers: a mixed methods evaluation of the DIFFER study in Mysore, South India. PLoS One. 2019;14(6):e0218654.
- 97. McNultyk A, Bourne C. Transgender HIV and sexually transmitted infections. Sex Health. 2017;14(5):451-5.
- 98. Lama JR, Mayer KH, Perez-Brumer AG, Huerta L, Sanchez J, Clark JL et al. Integration of gender-affirming primary care and peer navigation with HIV prevention and treatment services to improve the health of transgender women: protocol for a prospective longitudinal cohort study. JMIR Res Protoc. 2019;8(6):e14091.
- 99. Reisner SL, Perez-Brumer AG, McLean SA, Lama JR, Silva-Santisteban A, Huerta L et al. Perceived barriers and facilitators to integrating HIV prevention and treatment with cross-sex hormone therapy for transgender women in Lima, Peru. AIDS Behav. 2017;21(12):3299-311.
- Baruah D, Dange A, Rawat S, Chakrapani V, Solomon S, Srikrishnane AK et al. Facilitators and barriers toward HIV selftesting among transgender women in Mumbai and Delhi, India. Tenth International AIDS Society Conference, Mexico City, 21–24 July 2019. Abstract TUPEC457.
- 101. Silva-Santisteban A, Eng S, de la Iglesia G, Falistocco C, Mazin R. HIV prevention among transgender women in Latin America: implementation, gaps and challenges. J Int AIDS Soc. 2016;19(3Suppl2):20799.
- 102. Centros Ambulatorios para la Prevención y Atención en sida e Infecciones de Transmisión Sexual y Servicios de Atención Integral Hospitalaria. Mexico City: Government of Mexico; 2015 (https://www.gob.mx/censida/acciones-y-programas/centros-de-atencion-sais-y-capasits).
- 103. Solomon SS, Solomon S, McFall AM, Srikrishnan AK, Anand S, Verma V et al. Integrated HIV testing, prevention, and treatment intervention for key populations in India: a cluster-randomised trial. Lancet HIV. 2019;6(5):e283-e296.
- 104. Simeone C, Shapiro B, Lum PJ. Integrated HIV care is associated with improved engagement in treatment in an urban methadone clinic. Addict Sci Clin Pract. 2017;12(1):19.
- 105. Miller WC, Hoffman IF, Hanscom BS, Ha TV, Dumchev K, Djoerban Z et al. A scalable, integrated intervention to engage people who inject drugs in HIV care and medication-assisted treatment (HPTN 074): a randomised, controlled phase 3 feasibility and efficacy study. Lancet. 2018;392(10149):747-59.
- 106. Hung V, Nguyen ST, Tieu VT, Nguyen TTT, Duong TH, Lyss S et al. Evaluation of the integrated clinic model for HIV/ AIDS services in Ho Chi Minh City, Viet Nam, 2013–2014. Public Health Action. 2016;6(4):255-60.

- 107. Kamarulzaman A, Verster A, Altice FL. Prisons: ignore them at our peril. Curr Opin HIV AIDS. 2019;14(5):415-22.
- 108. Fazel S, Baillargeon J. The health of prisoners. The Lancet. 2011;377:956-65.
- 109. Maggard KR, Hatwiinda S, Harris JB, Phiri W, Krüüner A, Kaunda K et al. Screening for tuberculosis and testing for human immunodeficiency virus in Zambian prisons. Bull World Health Organ. 2015;93(2):93-101.
- 110. Mpawa H, Kwekwesa A, Amberbir A, Garone D, Dviala OH, Kawalazira G et al. Virological outcomes of antiretroviral therapy in Zomba central prison, Malawi; a cross-sectional study. J Int AIDS Soc. 2017 Aug 2;20(1):21623.
- 111. Sacks E, Machekano R, Ochuka B, Mafaune H, Chadambuka A, Otieno C et al. Impact of POC vs laboratory-based testing for early infant HIV diagnosis: results of a cluster-randomized stepped-wedge trial in Kenya and Zimbabwe. Conference on Retroviruses and Opportunistic Infections (CROI), Boston, 3 August–3 November 2020. Abstract 132.
- 112. Bianchi F, Cohn J, Sacks E, Bailey R, Lemaire JF, Machekano R et al. Evaluation of a routine point-of-care intervention for early infant diagnosis of HIV: an observational study in eight African countries. Lancet HIV. 2019;6(6):e373-81.
- 113. Chibwesha C. A randomized trial of point-of-care early infant HIV diagnosis in Zambia. Conference on Retroviruses and Opportunistic Infections, Boston, 8–11 March 2020. Abstract 133 (http://www.croiwebcasts.org/console/player/44816?mediaType=slideVideo&).
- Francke JA, Penazzato M, Hou T, Abrams EJ, MacLean RL, Myer L et al. Clinical impact and cost-effectiveness of diagnosing HIV infection during early infancy in South Africa: test timing and frequency. J Infect Dis. 2016;214(9):1319-28.
- 115. Jani I, Meggi B, Loquiha O, Tobaiwa O, Mudenyanga C, Mutsaka D et al. Effect of point-of-care testing on antiretroviral therapy initiation rates in infants. Conference on Retroviruses and Opportunistic Infections (CROI), Seattle, 13–16 February 2017. Abstract 26.
- McCann N, Cohn J, Flanagan C, Sacks E, Mukherjee S, Chadambuka A et al. Early infant diagnosis: strengthen existing systems or invest in point-of-care? Conference on Retroviruses and Opportunistic Infections (CROI), Boston, 3 August–3 November 2020. Abstract 785.
- 117. Jani IV, Meggi B, Loquiha O, Tobaiwa O, Mudenyanga C, Zitha A et al. Effect of point-of-care early infant diagnosis on antiretroviral therapy initiation and retention of patients. AIDS. 2018;32(11):1453-63.
- Mwenda R, Fong Y, Magombo T, Saka E, Midiani D, Mwase C et al. Significant patient impact observed upon implementation of point-of-care early infant diagnosis technologies in an observational study in Malawi. Clin Infect Dis. 2018;67(5):701-7.
- 119. Ahmed S, Kim MH, Sugandhi N, Phelps BR, Sabelli R, Diallo MO et al. Beyond early infant diagnosis: case finding strategies for identification of HIV-infected infants and children. AIDS. 2013;27:S235-S245.
- Violari A, Cotton MF, Gibb DM, Babiker AG, Steyn J, Madhi SA et al. Early antiretroviral therapy and mortality among HIV-infected infants. N Engl J Med. 2008;359(21):2233-44.
- 121. Wamalwa D, Benki-Nugent S, Langat A, Tapia K, Ngugi E, Slyker JA et al. Survival benefit of early infant antiretroviral therapy is compromised when diagnosis is delayed. Pediatr Infect Dis J. 2012;31(7):729-31.
- 122. Kabue MM, Buck WC, Wanless SR, Cox CM, McCollum ED, Caviness AC et al. Mortality and clinical outcomes in HIVinfected children on antiretroviral therapy in Malawi, Lesotho, and Swaziland. Pediatrics. 2012;130(3):e591-99.
- 123. Sutcliffe CG, van Dijk JH, Bolton C, Persaud D, Moss WJ. Effectiveness of antiretroviral therapy among HIV-infected children in sub-Saharan Africa. Lancet Infect Dis. 2008;8(8):477-89.
- 124. Strategies for identifying and linking HIV-infected infants, children, and adolescents to HIV care and treatment. Washington (DC): PEPFAR; 2016 (https://www.pepfar.gov/documents/organization/244347.pdf, accessed 14 June 2020).
- 125. Improving HIV service delivery for infants, children and adolescents: a framework for country programming. New York: UNICEF; 2020.
- Ahmed S, Sabelli RA, Simon K, Rosenberg NE, Kavuta E, Harawa M et al. Index case finding facilitates identification and linkage to care of children and young persons living with HIV/AIDS in Malawi. Trop Med Int Health. 2017;22:1021-9.
- 127. Jubilee M, Park FJ, Chipango K, Pule K, Machinda A, Taruberekera N. HIV index testing to improve HIV positivity rate and linkage to care and treatment of sexual partners, adolescents and children of PLHIV in Lesotho. PLoS One. 2019 Mar 27;14(3):e0212762.
- 128. Wagner AD, Mugo C, Njuguna IN, Maleche-Obimbo E, Sherr K, Inwani IW et al. Implementation and operational research: active referral of children of HIV-positive adults reveals high prevalence of undiagnosed HIV. J Acquir Immune Defic Syndr. 2016;73(5):e83-e89.

- 129. Penda CI, Moukoko CEE, Koum DK, Fokam J, Meyong CAZ, Talla S et al. Feasibility and utility of active case finding of HIV-infected children and adolescents by provider-initiated testing and counselling: evidence from the Laquintinie hospital in Douala, Cameroon. BMC Pediatr. 2018;18(1):259.
- 130. Agbeko F, Fiawoo M, Djadou KE, Takassi E. Provider-initiated testing and counseling in pediatric units in Togo, 2013–2014: results of two years implementation. J AIDS Clin Res. 2017;8(5):1000697.
- 131. Simon KR, Flick RJ, Kim MH, Sabelli RA, Tembo T, Phelps BR et al. Family testing: an index case finding strategy to close the gaps in pediatric HIV diagnosis. J Acquir Immune Defic Syndr. 2018;78(Suppl 2):S88-S97.
- 132. Joseph Davey D, Wall KM, Serrao C, Prins M, Feinberg M, Mtonjana N et al. HIV positivity and referral to treatment following testing of partners and children of PLHIV index patients in public sector facilities in South Africa. J Acquir Immune Defic Syndr. 2019;81(4):365-70.
- 133. Luyrika E, Towle M, Achan J, Muhangi J, Senyimba C, Lule F et al. Scaling up paediatric HIV care with an integrated, family-centred approach: an observational case study from Uganda. PLoS ONE. 2013;8(8):e69548.
- 134. Bollinger A, Chamla D, Kitetele F, Salamu F, Putta N, Tsague L et al. The impact of the family-centred approach on paediatric HIV in DRC. 22nd International AIDS Conference, Amsterdam, 23–27 July 2018. Abstract 12507.
- 135. Essajee S, Putta N, Brusamento S, Penazzato M, Kean S, Mark D. Family-based index case testing to identify children with HIV. New York: Child Survival Working Group; 2018 (http:// www.who.int/hiv/pub/paediatric/family-based-case-testing-paedHIV.pdf, accessed 14 June 2020).
- 136. Policy brief: update of recommendations on first- and second-line antiretroviral regimens, HIV treatment. Geneva: WHO; 2019.
- 137. Mishra S, Boily MC, Schwartz S, Beyrer C, Blanchard JF, Moses S et al. Data and methods to characterize the role of sex work and to inform sex work programs in generalized HIV epidemics: evidence to challenge assumptions. Ann Epidemiol. 2016;26(8):557-69.
- 138. Borquez A, Cori A, Pufall EL, Kasule J, Slaymaker E, Price A et al. The incidence patterns model to estimate the distribution of new HIV infections in sub-Saharan Africa: development and validation of a mathematical model. PLoS Med. 2016;13(9):e1002121.
- 139. Steen R, Hontelez JA, Veraart A, White RG, de Vlas SJ. Looking upstream to prevent HIV transmission: can interventions with sex workers alter the course of HIV epidemics in Africa as they did in Asia? AIDS. 2014;28(6):891-99.
- 140. Rekart ML. Sex-work harm reduction. The Lancet. 2005;366:2123-34.
- Kerrigan DL, Fonner VA, Stromdahl S, Kennedy CE. Community empowerment among female sex workers is an effective HIV prevention intervention: a systematic review of the peer-reviewed evidence from low- and middleincome countries. AIDS Behav. 2013;17(6):1926-40.
- 142. Gaikwad SS, Bhende A, Nidhi G, Saggurti N, Ranebennur V. How effective is community mobilisation in HIV prevention among highly diverse sex workers in urban settings? The Aastha intervention experience in Mumbai and Thane districts, India. J Epidemiol Community Health. 2012;66:ii69-ii77.
- 143. Silhol R, Mishra S, Borwing AL, Mukandavire C, Rao A, Schwartz S et al. Role of key populations and past interventions on HIV transmission in Cameroon. Conference on Retroviruses and Opportunistic Infections (CROI), Boston, 8–11 March 2020. Abstract 861.
- 144. Busza J, Chiyaka T, Musemburi S, Fearon E, Davey C, Chabata S et al. Enhancing national prevention and treatment services for sex workers in Zimbabwe: a process evaluation of the SAPPH-IRe trial. Health Policy Plan. 2019;34(5):337-45.
- 145. Eakle R, Bourne A, Mbogua J, Mutanha N, Rees H. Exploring acceptability of oral PrEP prior to implementation among female sex workers in South Africa. J Int AIDS Soc. 2018;21(2):e25081.
- 146. Wirtz AL, Weir BW, Mon SHH, Sirivongrangson P, Chemnasiri T, Dunne EF et al. Testing the effectiveness and costeffectiveness of a combination HIV prevention intervention among young cisgender men who have sex with men and transgender women who sell or exchange sex in Thailand: Protocol for the Combination Prevention Effectiveness Study. JMIR Res Protoc. 2020;9(1):e15354.
- 147. Eakle R, Gomez GB, Naicker N, Bothma R, Mbogua J, Escobar M et al. HIV pre-exposure prophylaxis and early antiretroviral treatment among female sex workers in South Africa: results from a prospective observational demonstration project. PLoS Med. 2017;14(11):e1002444.
- 148. Fea Cowan. SAPPH-Ire Results 2017; [GET FULL REF AND CHECK]
- 149. Mboup A, Béhanzin L, Guédou FA, Geraldo N, Goma-Matsetse E, Aza-Gnandji M et al. Early antiretroviral therapy and daily pre-exposure prophylaxis for HIV prevention among female sex workers in Cotonou, Benin: a prospective observational demonstration study. J Int AIDS Soc. 2018;21(11):e25208.

- Fearon E, Phillips A, Mtetwa S, Chabata ST, Mushati P, Cambiano V et al. How can programmes better support female sex workers to avoid HIV infection in Zimbabwe? A prevention cascade analysis. J Acquir Immune Defic Syndr. 2019 May 1;81(1):24-35.
- 151. Bowring AL, Ampt FH, Schwartz S, Stoove MA, Luchters S, Baral S et al. HIV pre-exposure prophylaxis for female sex workers: ensuring women's family planning needs are not left behind. J Int AIDS Soc. 2020;23(2):e25442.
- 152. Shannon K, Crago AL, Baral SD, Bekker L-G, Kerrigan D, Decker MR et al. The global response and unmet actions for HIV and sex workers. The Lancet. 2018;392(10148):698-710.
- 153. USAID, PEPFAR, Linkages, UNC Project, CEDEP, the Global Fund. PLACE report Malawi. 2018 (https://www.fhi360. org/sites/default/files/media/documents/resource-linkages-malawi-place-report.pdf, accessed 16 May 2020).
- 154. Kerrigan D, Barrington C, Donastorg Y, Perez M, Galai N. Abriendo Puertas: feasibility and effectiveness a multi-level intervention to improve HIV outcomes among female sex workers living with HIV in the Dominican Republic. AIDS Behav. 2016;20(9):1919-27.
- 155. Swindells S, Andrade-Villanueva J-F, Richmond GJ, Rizzardini G, Baumgarten A, Mar Masiá MD et al. Longacting cabotegravir + rilpivirine as maintenance therapy: ATLAS week 48 results. Conference on Retroviruses and Opportunistic Infections (CROI), Seattle, 4–7 March 2019. Abstract 139.
- 156. Orkin C, Arastéh K, Górgolas Hernández-Mora M, Pokrovksy V, Overton ET, Girard P-M et al. Long-acting cabotegravir + rilpivirine for HIV maintenance: FLAIR week 48 results. Conference on Retroviruses and Opportunistic Infections (CROI), Seattle, 4–7 March 2019. Abstract 140.
- 157. Swindells S, Andrade-Villanueva JF, Richmond GJ, Rizzardini G, Baumgarten A, Mar Masiá et al. Long-acting cabotegravir and rilpivirine for maintenance of HIV-1 suppression. N Engl J Med. 2020;382(12):1112-23.
- 158. Orkin C, Arasteh K, Górgolas Hernández-Mora M, Pokrovksy V, Overton ET, Girard P-M et al. Long-acting cabotegravir and rilpivirine after oral induction for HIV-1 infection. N Engl J Med. 2020;382(12):1124-35.
- 159. Long-acting injectable cabotegravir is highly effective for the prevention of HIV infection in cisgender men and transgender women who have sex with men. In: HPTN [Internet]. 18 May 2020. HPTN; c2020 (https://www.hptn.org/ news-and-events/press-releases/long-acting-injectable-cabotegravir-highly-effective-prevention-hiv, accessed 14 June 2020).
- Ryan B. Women with HIV interested in long-acting injectable treatment. In: POZ [Internet]. 1 May 2020. CDM Publishing, LLC; c2020 (https://www.poz.com/article/women-hiv-interested-longacting-injectable-treatment, accessed 14 June 2020).
- Carillion S, Gallardo L, Linard F, Chakvetadze C, Viard J-P, Cros A et al. Perspectives of injectable long acting antiretroviral therapies for HIV treatment or prevention: understanding potential users' ambivalences. AIDS Care. 2020;32(Sup2):155-161.
- Wohl DA. ATLAS, FLAIR, and the upcoming arrival of long-acting injectable HIV treatment. In: TheBodyPro [Internet].
 26 November 2019. Remedy Health Media; c2020 (https://www.thebodypro.com/article/top-atlas-flair-long-acting-injectable, accessed 14 June 2020).
- Mizushima D, Takano M, Uemura H, Yanagawa Y, Aoki T, Watanabe K et al. Prophylactic effect of PrEP against HBV infection among MSM. Conference on Retroviruses and Opportunistic Infections (CROI), Boston, 8–11 March 2020. Abstract 1025.
- 164. Ong JJ, Baggaley RC, Wi TE, Tucker JD, Fu H, Smith MK et al. Global epidemiologic characteristics of sexually transmitted infections among individuals using pre-exposure prophylaxis for the prevention of HIV infection: a systematic review and meta-analysis. JAMA Netw Open. 2019;2(12):e1917134.
- 165. Hayes R, Schmidt AJ, Pharris A, Azad Y, Brown AE, Weatherburn P et al. Estimating the "PrEP gap": how implementation and access to PrEP differ between countries in Europe and central Asia in 2019. Euro Surveill. 2019;24(41):1900598.
- 166. O'Halloran C, Owen G, Croxford S, Sims LB, Gill ON, Nutland W et al. Current experiences of accessing and using HIV pre-exposure prophylaxis (PrEP) in the United Kingdom: a cross-sectional online survey, May to July 2019. Euro Surveill. 2019;24(48):1900693.
- 167. Siegler AJ, Bratcher A, Weiss KM. Geographic access to preexposure prophylaxis clinics among men who have sex with men in the United States. Am J Public Health. 2019;109(9):1216–23.
- 168. Global PrEP Tracker. In: PrEPWatch [Internet]. AVAC; c2020 (https://www.prepwatch.org/in-practice/global-preptracker/, accessed 14 June 2020).
- 169. Rodger AJ, Cambiano V, Bruun T, Vernazza P, Collins S, Degen O et al. Risk of HIV transmission through condomless sex in serodifferent gay couples with the HIV-positive partner taking suppressive antiretroviral therapy (PARTNER): final results of a multicentre, prospective, observational study. The Lancet. 2019;393(10189):2428-38.

- Callander DJ, Stoove M, McManus H, Carr A, Gray R, Hoy J et al. Decreasing community viremia is associated with decreasing HIV incidence in Australia. Conference Retroviruses and Opportunistic Infections (CROI), Boston, 8–11 March 2020. Abstract 48.
- Stephenson R, Bratcher A, Mimiaga MJ, Garofalo R, Marco H, Hoehnle S et al. Brief report: accuracy in selfreport of viral suppression among HIV-positive men with HIV-negative male partners. J Acquir Immune Def Syndr. 2020;83(3):210-14.
- 172. Grulich AE, Guy R, Amin J, Jin F, Selvey C, Holden J et al. Population-level effectiveness of rapid, targeted, highcoverage roll-out of HIV pre-exposure prophylaxis in men who have sex with men: the EPIC-NSW prospective cohort study. Lancet HIV. 2018;5(11):e629-e637.
- 173. New South Wales HIV strategy 2016–2020: Quarter 4 and annual 2019 data report. Sydney: New South Wales Ministry of Health; 2020.
- 174. Gay Community Periodic Survey 2020 data, shared via email by Martin Holt, Centre for Social Research in Health, 11 May 2020.
- 175. Broady T, Power C, Mao L, Bavinton B, Chan C, Bambridge C et al. Gay Community Periodic Survey: Sydney 2019. Sydney: Centre for Social Research in Health, UNSW Sydney; 2019.
- 176. Winter S, Diamond M, Green J, Karasic D, Reet T, Whittle S et al. Transgender people: health at the margins of society. The Lancet. 2016;388(10042):390-400.
- 177. Poteat T, Scheim A, Xavier J, Reisner S, Baral S. Global epidemiology of HIV infection and related syndemics affecting transgender people. J Acquir Immune Defic Syndr. 2016;72(Suppl 3):S210-S219.
- 178. Keruly M, Wirtz AL, Mwinnyaa G, Reisner SL, Laeyendecker O. Factors associated with HIV, HCV and HSV2 serostatus among US transgender women. Conference on Retroviruses and Opportunistic Infections (CROI), Boston, 8–11 March 2020. Poster 880.
- 179. Frascino NY, Zalla LY. Forced sex in Haiti: implications for the HIV epidemic among MSM and transwomen. Conference on Retroviruses and Opportunistic Infections (CROI), Boston, 3 August–3 November 2020. Abstract 858.
- 180. Heng A, Heal C, Banks J, Preston R. Transgender people's experiences and perspectives about general healthcare: a systematic review. Int J Transgenderism. 2018;19:359-78.
- Neumann MS, Finlayson TJ, Pitts NL, Keatley J. Comprehensive HIV prevention for transgender persons. Am J Public Health. 2017;107(2):207-12.
- Thomas R, Pega F, Khosla R, Verster A, Hana T, Say L. Ensuring an inclusive global health agenda for transgender people. Bull World Health Org. 2017;95:154-6.
- 183. Blondeel K, Say L, Chou D, Toskin I, Khosla R, Scolaro E et al. Evidence and knowledge gaps on the disease burden in sexual and gender minorities: a review of systematic reviews. Int J Equity Health. 2016;15:16.
- Pagkask-Bather J, Khosropour CM, Golden MR, Dombrowski JC. Population-level effectiveness of PrEP among MSM and transgender persons with STI. Conference on Retroviruses and Opportunistic Infections (CROI), Boston, 3 August–3 November 2020. Abstract 979.
- 185. Hoornenborg E, Krakower DS, Prins M, Mayer KH. Pre-exposure prophylaxis for MSM and transgender persons in early adopting countries. AIDS. 2017;31(16):2179-91.
- 186. Chan PA, Patel RR, Mena L, Marshall BD, Rose J, Sutten Coats C et al. Long-term retention in pre-exposure prophylaxis care among men who have sex with men and transgender women in the United States. J Int AIDS Soc. 2019;22(8):e25385.
- Radix A. Lost in translation: PrEP implementation and transgender people. Tenth International AIDS Society Conference on HIV Science (IAS 2019), Mexico City, 21–24 July 2019. Session MOPL01.
- 188. Jalil EM, Wilson EC, Luz PM, Velasque L, Moreira RI, Castro CV et al. HIV testing and the care continuum among transgender women: population estimates from Rio de Janeiro, Brazil. J Int AIDS Soc. 2017;20:21873.
- 189. Reisner SL, Jadwin-Cakmak L, White Hughto JM, Martinez M, Salomon L, Harper GW. Characterizing the HIV prevention and care continua in a sample of transgender youth in the U.S. AIDS Behav. 2017;21(12):3312-27.
- 190. Bukowski LA, Chandler CJ, Creasy SL, Matthews DD, Friedman MR, Stall RD. Characterizing the HIV care continuum and identifying barriers and facilitators to HIV diagnosis and viral suppression among Black transgender women in the United States. J Acquir Immune Defic Syndr. 2018;79(4):413-20.
- 191. Baguso GN, Turner CM, Santos GM, Raymond HF, Dawson-Rose C, Lin J et al. Successes and final challenges along the HIV care continuum with transwomen in San Francisco. J Int AIDS Soc. 2019;22(4):e25270.

- 192. Sevelius JM, Patouhas E, Keatley JG, Johnson MO. Barriers and facilitators to engagement and retention in care among transgender women living with human immunodeficiency virus. Ann Behav Med. 2014;47(1):5-16.
- 193. Aidala AA, Wilson MG, Shubert V, Gogolishvili D, Globeman J, Rueda S et al. Housing status, medical care, and health outcomes among people living with HIV/AIDS: a systematic review. Am J Public Health. 2016;106(1):e1-e22.
- 194. Pinheiro Junior FM, Kendall C, Martins TA, Mota RMS, Macena RHM, Glick J et al. Risk factors associated with resistance to HIV testing among transwomen in Brazil. AIDS Care. 2016;28(1):92-7.
- 195. Harris T, Parmley L, Mapingure M, Mugurungi O, Rogers JH, Apollo T et al. HIV care cascade: men who have sex with men & transgender. Conference on Retroviruses and Opportunistic Infections (CROI), Boston, 3 August–3 November 2020. Abstract 1097.
- 196. Rebchook G, Keatley J, Contreras R, Perloff J, Molano LF, Reback CJ et al. The Transgender Women of Color Initiative: implementing and evaluating innovative interventions to enhance engagement and retention in HIV care. Am J Public Health. 2017;107:224-9.
- 197. Abdul-Quader AS, Feelemyer J, Modi S, Stein ES, Briceno A, Semaan S et al. Effectiveness of structural-level needle/ syringe programs to reduce HCV and HIV infection among people who inject drugs: a systematic review. AIDS Behav. 2013;17(9):2878-92.
- 198. Saxton PW, McAllister SM, Noller GFE, Newcombe DA, Leafe KA. Injecting drug use among gay and bisexual men in New Zealand: findings from national human immunodeficiency virus epidemiological and behavioural surveillance. Drug and Alcohol Rev. Feb 2020. https://doi.org/10.1111/dar.13046
- 199. Women who inject drugs: overlooked, yet visible. Geneva: International AIDS Society; 2019 (https://www.iasociety. org/Web/WebContent/File/2019_IAS_Brief_Women_who_inject_drugs.pdf, accessed 14 June 2020).
- Gilbert L, Raj A, Hien D, Stockman J, Terlikbayeva A, Wyatt G. Targeting the SAVA (Substance Abuse, Violence and AIDS) syndemic among women and girls: a global review of epidemiology and integrated interventions. J Acquir Immune Defic Syndr. 2015;69(Suppl 2):S118-S127.
- Stoicescu C, Cluver LD, Spreckelsen T, Casale M, Sudewo AG, Irwanto I. Intimate partner violence and HIV sexual risk behaviour among women who inject drugs in Indonesia: a respondent-driven sampling study. AIDS Behav. 2018;22(10):3307-23.
- 202. Global state of harm reduction: 2018. London: Harm Reduction International; 2018 (https://www.hri.global/ files/2018/12/10/GlobalOverview-harm-reduction.pdf, accessed 14 June 2020).
- 203. Matthews M. What does universal health coverage mean for people who use drugs: a technical brief. London: INPUD; 2019 (https://www.inpud.net/sites/default/files/Universal%20Health%20Coverage.pdf, accessed 14 June 2020).
- 204. Csete J, Kamarulzaman A, Kazatchkine M, Altice F, Balicki M, Cepeda J et al. Public health and international drug policy: report of the Johns Hopkins–Lancet Commission on Drug Policy and Health. 2016;387(10026):1427-80.
- 205. Fernandes RM, Cary M, Duarte G, Jesus G, Alarcão J, Torre C et al. Effectiveness of needle and syringe programmes in people who inject drugs. An overview of systematic reviews. BMC Public Health. 2017;17:309.
- Baker P, Beletsky L, Avalos L, Venegas C, Strathdee SA, Cepeda J. Policing as a structural determinant of HIV risk among people who inject drugs: a systematic literature review. 10th International AIDS Society Conference on HIV Science, Mexico, 21–24 July 2019. Abstract 2317.
- 207. LINKAGES Malawi: summary of achievements, February 2015–September 2019. Durham (NC): FHI 360; 2019.
- 208. LINKAGES Kenya: summary of achievements, March 2016–October 2019. Durham (NC): FHI 360; 2019.
- LINKAGES Enhanced Peer Outreach Approach (EPOA): implementation guide. Durham (NC): LINKAGES; May 2017 (https://www.fhi360.org/sites/default/files/media/documents/resource-linkages-enhanced-peer-outreach.PDF, accessed 14 June 2020).
- LINK—electronic client feedback systems for HIV programs. Durham (NC): FHI 360; March 2019 (https://www.fhi360.org/ sites/default/files/media/documents/resource-linkages-electronic-client-feedback-systems.pdf, accessed 14 June 2020).
- 211. Walmsley R. World prison population list. 12th edition. London: Institute for Criminal Policy Research; 2018.
- Walmsley R. Women and girls in penal institutions, including pre-trial detainees/remand prisoners. Fourth edition. London: Institute for Criminal Policy Research; 2017 (http://www.prisonstudies.org/news/world-female-imprisonmentlist-fourth-edition, accessed 14 June 2020).
- Erickson M, Shannon K, Sernick A, Pick N, Ranville F, Martin RE et al. Women, incarceration and HIV: a systematic review of HIV treatment access, continuity of care and health outcomes across incarceration trajectories. AIDS. 2019;33:101-11.

- 214. Poteat TC, Malik M, Beyrer C. Epidemiology of HIV, sexually transmitted infections, viral hepatitis, and tuberculosis among incarcerated transgender people: a case of limited data. Epidemiol Rev. 2018;40(1):27-39.
- 215. Stone J, Fraser H, Lim AG, Walker JG, Ward Z, MacGregor L et al. Incarceration history and risk of HIV and hepatitis C virus acquisition among people who inject drugs: a systematic review and meta-analysis. Lancet Infect Dis. 2018;18:1397-409.
- 216. Riddell JT, Amico KR, Mayer KH. HIV preexposure prophylaxis: a review. JAMA. 2018;319:1261-8.
- 217. Parsons J, Cox C. PrEP in prisons: HIV prevention in incarcerated populations. Int J Prison Health. 2019;16(2):199-206.
- 218. Brinkley-Rubinstein L, Dauria E, Tolou-Shams M, Christopoulos K, Chan PA, Beckwith CG et al. The path to implementation of HIV preexposure prophylaxis for people involved in criminal justice systems. Curr HIV/AIDS Rep. 2018;15:93-5.
- 219. Rich JD, Beckwith CG, Macmadu A, Marshall BDL, Brinkley-Rubinstein L, Amon JJ et al. Clinical care of incarcerated people with HIV, viral hepatitis, or tuberculosis. The Lancet. 2016;388:1103-14.
- 220. World drug report 2019. Vienna: UNODC; 2019.
- 221. Telisinghe L, Charalambous S, Topp SM, Herce ME, Hoffmann CJ, Barron P et al. HIV and tuberculosis in prisons in sub-Saharan Africa. The Lancet. 2016;388(10050):1215-27.
- 222. Preparedness, prevention and control of COVID-19 in prisons and other places of detention. Vienna: UNODC; 2020.
- 223. COVID-19: lessons from Philippines jails show how to fight infectious coronavirus disease. In: ICRC.org [Internet]. 24 March 2020. International Committee of the Red Cross; c2020 (https://www.icrc.org/en/document/philippines-amidstcovid-19-outbreak-icrc-focuses-one-most-vulnerable-places-prisons, accessed 14 June 2020).
- 224. Key population brief: prisoners. Geneva: Stop TB Partnership; 2016 (http://www.stoptb.org/assets/documents/ resources/publications/acsm/KPBrief_Prisoners_ENG_WEB.pdf, accessed 14 June 2020).
- 225. Dolan K, Wirtz AL, Moazen B, Ndeffo-Mbah M, Galvani A, Kinner SA et al. Global burden of HIV, viral hepatitis, and tuberculosis in prisoners and detainees. The Lancet. 2016;388:1089-102.
- 226. United Nations standard minimum rules for the treatment of prisoners (the Mandela rules). New York: United Nations; 2015 (http://www.penalreform.org/wp-content/uploads/2015/05/MANDELA-RULES.pdf, accessed 14 June 2020).
- 227. UNODC, ILO, UNDP, WHO, UNAIDS. HIV prevention, treatment and care in prisons and other closed settings: a comprehensive package of interventions. Vienna: UNODC; 2013 (https://www.unodc.org/documents/hiv-aids/HIV_ comprehensive_package_prison_2013_eBook.pdf, accessed 14 June 2020).
- 228. Altice FL, Azbel L, Stone J, Brooks-Pollock E, Smyrnov P, Dvoriak S et al. The perfect storm: incarceration and the high-risk environment perpetuating transmission of HIV, hepatitis C virus, and tuberculosis in eastern Europe and central Asia. The Lancet. 2016;388:1228-48.
- 229. Montague BT, Rosen DL, Sammartino C, Costa M, Gutman R, Solomon L et al. Systematic assessment of linkage to care for persons with HIV released from corrections facilities using existing datasets. AIDS Patient Care STDS. 2016;30(2):84-91.
- 230. Meyer JP, Zelenev A, Wickersham JA, Williams CT, Teixeira PA, Altice FL. Gender disparities in HIV treatment outcomes following release from jail: results from a multicenter study. Am J Public Health. 2014;104(3):434-41.
- 231. Loeliger KB, Altice FL, Desai MM, Ciarleglio MM, Gallagher C, Meyer JP. Predictors of linkage to HIV care and viral suppression after release from jails and prisons: a retrospective cohort study. Lancet HIV. 2018;5(2):e96-e106.
- 232. Rule 24 (1), United Nations Standard Minimum Rules for the Treatment of Prisoners (the Nelson Mandela Rules). General Assembly resolution 70/175.
- 233. Yang H, Thompson JR. Fighting COVID-19 outbreaks in prisons. BMJ. 2020;369:m1362.
- 234. Levin S. "People are sick all around me": inside the coronavirus catastrophe in California prisons. In: The Guardian [Internet]. 20 May 2020. Guardian News & Media Limited; c2020 (https://www.theguardian.com/us-news/2020/may/20/ california-prisons-covid-19-outbreak-deaths, accessed 14 June 2020).
- 235. COVID-19 preparedness and responses in prisons: position paper. Vienna: UNODC; 31 March 2020 (https://www.unodc. org/documents/justice-and-prison-reform/UNODC_Position_paper_COVID-19_in_prisons.pdf, accessed 14 June 2020).
- 236. Rights in the time of COVID-19: lessons from HIV for an effective, community-led response. Geneva: UNADS; 2020 (https://www.unaids.org/sites/default/files/media_asset/human-rights-and-covid-19_en.pdf, accessed 15 June 2020).
- Inter-Agency Standing Committee. COVID-19: focus on persons deprived of liberty—interim guidance. Geneva: OCHR, WHO; 2020 (https://interagencystandingcommittee.org/system/files/2020-03/IASC%20Interim%20 Guidance%20on%20COVID-19%20-%20Focus%20on%20Persons%20Deprived%20of%20Their%20Liberty.pdf, accessed 14 June 2020).

- 238. World migration report 2020. Geneva: IOM; 2020 (https://publications.iom.int/system/files/pdf/wmr_2020.pdf, accessed 14 June 2020).
- International migration 2019: report. New York: United Nations Department of Economic and Social Affairs, Population Division; 2019 (https://www.un.org/en/development/desa/population/migration/publications/ migrationreport/docs/InternationalMigration2019_Report.pdf, accessed 14 June 2020).
- 240. Abubakar I, Devakumar D, Madise M, Sammonds P, Groce N, Zimmerman C et al. The UCL-Lancet Commission on Migration and Health. The Lancet. 2016;388(10050):1141-2.
- 241. Global trends: forced displacement in 2018. Geneva: UNHCR; 2019 (https://www.unhcr.org/5d08d7ee7.pdf, accessed 14 June 2020).
- 242. Groundswell—preparing for internal climate migration. Washington (DC): World Bank; 2018.
- 243. Abubakar I, Aldridge RW, Devakumar D, Orcutt M, Burns R, Barreto ML et al. The UCL-Lancet Commission on Migration and Health: the health of a world on the move. The Lancet. 2018;392(10164):2606-54.
- 244. Kluge HHP, Jakab Z, Bartovic J, D'Anna V, Severoni S. Refugee and migrant health in the COVID-19 response. The Lancet. 2020;395(10232):1237-9.
- 245. Ivanova O, Rai M, Kemigisha E. A systematic review of sexual and reproductive health knowledge, experiences and access to services among refugee, migrant and displaced girls and young women in Africa. Int J Environ Res Public Health. 2018;15(8):1583.
- Heslehurst N, Brown H, Pemu A, Coleman H, Rankin J. Perinatal health outcomes and care among asylum seekers and refugees: a systematic review of systematic reviews. BMC Med. 2018;16(1):89.
- 247. Maternal mortality in humanitarian crises and in fragile settings. New York: UNFPA; 2015 (https://www.unfpa.org/ resources/maternal-mortality-humanitarian-crises-and-fragile-settings, accessed 14 June 2020).
- 248. Abubakar I, Zumla A. Universal health coverage for refugees and migrants in the twenty-first century. BMC Med. 2018;16(1):216.
- 249. El Arnaout N, Rutherford S, Zreik T, Nabulsi D, Yassin N, Saleh S. Assessment of the health needs of Syrian refugees in Lebanon and Syria's neighboring countries. Confl Health. 2019;13:31.
- 250. Arsenijevi J, Schillberg E, Ponthieu A, Malvisi L, Elrahman Ahmed WA, Argenziano S et al. A crisis of protection and safe passage: violence experienced by migrants/refugees travelling along the western Balkan corridor to northern Europe. Confl Health. 2017;11:6.
- 251. Eiset AH, Wejse C. Review of infectious diseases in refugees and asylum seekers—current status and going forward. Public Health Rev. 2017;38:22.
- 252. Migration and health: key issues. Migrant health in the European Region. Copenhagen: WHO Regional Office for Europe; 2016.
- Desgrees-du-Lou A, Pannetier J, Ravalihasy A, Le Guen M, Gosselin A, Panjo H et al. Is hardship during migration a determinant of HIV infection? Results from the ANRS PARCOURS study of sub-Saharan African migrants in France. AIDS. 2016;30(4):645-56.
- 254. Gosselin A, Ravalihasy A, Pannetier J, Lert F, Desgrées du Loû; PARCOURS Study Group. When and why? Timing of post-migration HIV acquisition among sub-Saharan migrants in France. Sex Transm Infect. 2020;96(3):227-31.
- 255. Ross J, Cunningham CA, Hanna DB. HIV outcomes among migrants from low- and middle-income countries living in high-income countries: a review of recent evidence. Curr Opin Infect Dis. 2018;31(1):25-32.
- 256. Olawore O, Tobian AAR, Kagaayi J, Bazaale JM, Nantume B, Kigozi G et al. Migration and risk of HIV acquisition in Rakai, Uganda: a population-based cohort study. Lancet HIV. 2018;5(4):e181-e189.
- Tavares AM, Fronteira I, Couto I, Machado D, Viveiros M, Abecasis AB et al. HIV and tuberculosis co-infection among migrants in Europe: a systematic review on the prevalence, incidence and mortality. PLoS ONE. 2017;12(9):e0185526.
- Hacker K, Anies M, Folb BL, Zallman L. Barriers to health care for undocumented immigrants: a literature review. Risk Manag Healthc Policy. 2015;8:175-83.
- 259. Health promotion for improved refugee and migrant health (technical guidance on refugee and migrant health). Copenhagen: World Health Organization Regional Office for Europe; 2018.
- Finnerty F, Azad Y, Orkin C. Hostile health-care environment could increase migrants' risk of HIV and prevent access to vital services. Lancet HIV. 2019:6(2):e76.
- 261. Bil JP, Zuure FR, Alvarez-Del Arco D, Prins JM, Brinkman K, Leyten E et al. Disparities in access to and use of HIVrelated health services in the Netherlands by migrant status and sexual orientation: a cross-sectional study among people recently diagnosed with HIV infection. BMC Infect Dis. 2019;19(1):906.

- 262. Tavares AM, Garcia AC, Gama A, Abecasis AB, Viveiros M, Dias S. Tuberculosis care for migrant patients in Portugal: a mixed methods study with primary healthcare providers. BMC Health Serv Res. 2019;19(1):233.
- UNAIDS commends Portugal's decision to grant temporary residency rights for immigrants and asylum seekers. In: UNAIDS.org [Internet]. 2 April 2020. Geneva: UNAIDS; c2020 (https://www.unaids.org/en/keywords/migrants-mobileworkers, accessed 14 June 2020).
- Marukutira T, Scott N, Kelly SL, Birungi C, Makhema JM, Crowe S et al. Modelling the impact of migrants on the success of the HIV care and treatment program in Botswana. PLoS One. 2020;15(1):e0226422.
- 265. Faturiyele I, Karletsos D, Ntene-Sealiete K, Musekiwa A, Khabo M, Mariti M et al. Access to HIV care and treatment for migrants between Lesotho and South Africa: a mixed methods study. BMC Public Health. 2018;18(1):668.
- Ferreyra C, O'Brien D, Alonso B, Al-Zomour A, Ford N. Provision and continuation of antiretroviral therapy during acute conflict: the experience of MSF in Central African Republic and Yemen. Confl Health. 2018;12:30.
- Dhavan P, Dias HM, Creswell J, Weil D. An overview of tuberculosis and migration. Int J Tuberc Lung Dis. 2017;21(6):610-23.
- 268. Promoting a rights-based approach to migration, health, and HIV and AIDS: a framework for action. Geneva: ILO; 2016.
- 269. Press release: rape cases spike in South Sudan as girls and women left vulnerable during COVID-19. 8 June 2020. London: Plan International; 2020 (https://reliefweb.int/sites/reliefweb.int/files/resources/SOUTH_SUDAN_PRESS_ RELEASE_FINAL.V2.pdf, accessed 9 June 2020).
- 270. The Global Fund Strategy 2017–2022. Investing to end epidemics. Geneva: The Global Fund (https://www.theglobalfund.org/media/2531/core_globalfundstrategy2017-2022_strategy_en.pdf?u=637207339610000000).
- 271. Global spending on health: a world in transition. Geneva: WHO; 2019 (https://apps.who.int/iris/bitstream/ handle/10665/330357/WHO-HIS-HGF-HF-WorkingPaper-19.4-eng.pdf?ua=1).
- 272. Coriat B, editor. The political economy of HIV/AIDS in developing countries: TRIPS, public health systems and free access. Cheltenham (UK): Edward Elgar Publishing Limited; 2008.
- 273. UNAIDS estimates from Global AIDS Monitoring and Indian government customs database obtained from Seair Exim Solutions (https://www.seair.co.in).
- 274. ARV demand forecasting technical working group (UNAIDS, WHO, CHAI, Avenir institute), Nov 2019.
- 275. How many people living with HIV access treatment? A triangulation of data to verify the UNAIDS global estimate of people accessing antiretroviral therapy at the end of 2015. Geneva: UNAIDS; 2016.
- 276. ARV market report: the state of the antiretroviral drug market in low- and middle-income countries, 2014–2019. Boston (MA): Clinton Health Access Initiative; 2015.
- 277. Combined global demand forecasts for antiretroviral medicines and HIV diagnostics in low- and middle-income countries from 2015 to 2020. Geneva: WHO; 2016 (http://apps.who.int/iris/bitstream/10665/250088/1/9789241511322-eng.pdf?ua=1).
- 278. The impact of the COVID-19 response on the supply chain, availability of and prices for generic antiretroviral medicines for HIV in low- and middle-income countries. Geneva: UNAIDS; 2020.
- Gopinath G. The great lockdown: worst economic downturn since the Great Depression. In: IMF Blog [Internet].
 14 April 2020 (https://blogs.imf.org/2020/04/14/the-great-lockdown-worst-economic-downturn-since-the-great-depression/).
- 280. World economic outlook, April 2020: the great lockdown. Washington (DC): IMF; April 2020 (https://www.imf.org/en/ Publications/WEO/Issues/2020/04/14/weo-april-2020).
- 281. ILO Monitor: COVID-19 and the world of work. Second edition. Updated estimates and analysis. Geneva: ILO; 7 April 2020 (https://www.ilo.org/wcmsp5/groups/public/---dgreports/---dcomm/documents/briefingnote/wcms_740877.pdf).
- 282. Lanua S, Fortun J. Economic views: EM funding needs in the COVID-19 shock. Washington (DC): Institute for International Finance; 9 April 2020 (https://www.iif.com/Portals/0/Files/content/1_EV_040920.pdf).
- 283. Debt and COVID-19: a global response in solidarity. New York: United Nations; April 2020.
- 284. Joint Statement from the World Bank Group and the International Monetary Fund regarding a call to action on the debt of IDA countries. Washington (DC): The World Bank; 25 March 2020.
- Barbuscia D, Rasha M, Shalal A. G20 countries agree debt freeze for world's poorest countries. In: Reuters [Internet].
 15 April 2020 (https://www.reuters.com/article/us-health-coronavirus-g20-statement/g20-countries-agree-debt-freezefor-worlds-poorest-countries-idUSKCN21X29A).

- 286. High-performance health financing for universal health coverage. Driving sustainable, inclusive growth in the 21st century. Washington (DC): World Bank Group; 2019 (http://documents.worldbank.org/curated/ en/641451561043585615/Driving-Sustainable-Inclusive-Growth-in-the-21st-Century).
- 287. WHO global health expenditure atlas [database]. Geneva: WHO; c2014 (http://apps.who.int/nha/database/ViewData/ Indicators/en).
- 288. Pettigrew LM, Mathauer I. Voluntary health insurance expenditure in low- and middle-income countries: exploring trends during 1995–2012 and policy implications for progress towards universal health coverage. Int J Equity Health. 2016;15:67.
- 289. Philips M. Financial barriers to access health and HIV care. Presentation to International AIDS Society, Paris, July 2017.
- 290. Lanièce I, Ciss M, Desclaux A, Diop K, Mbodj F, Ndiaye B et al. Adherence to HAART and its principal determinants in a cohort of Senegalese adults. AIDS. 2003;17:S103-S108.
- 291. Byakika-Tusiime J, Oyugi JH, Tumwikikirize WA, Katabira ET, Mugyenyi PN, Bangsberg DR et al. Adherence to HIV antiretroviral therapy in HIV+ Ugandan patients purchasing therapy. Int J STD AIDS. 2005;16(1):38-41.
- 292. Daniel OJ, Ogun SA, Odusoga OL, Falola RL, Ogundahunsi OA et al. Adherence pattern to ARV drugs among AIDS patients on self-purchased drugs and those on free medications in Sagamu, Nigeria. 15th International AIDS Conference, Bangkok, 11–16 July 2004.
- 293. Weiser S, Wolfe W, Bangsberg D, Thior I, Gilbert P, Makhema J et al. Barriers to antiretroviral adherence for patients living with HIV infection and AIDS in Botswana. J Acquir Immune Defic Syndr. 2003;34:281-8.
- 294. Cotlear D, Rosemberg M. Going universal in Africa: how 46 African countries reformed user fees and implemented health care priorities. Universal health coverage study series, no. 26. Washington (DC): World Bank; 2018.
- 295. Ponsar F, Tayler-Smith K, Philips M, Gerard S, Van Herp M, Reid T et al. No cash, no care: how user fees endanger health—lessons learnt regarding financial barriers to healthcare services in Burundi, Sierra Leone, Democratic Republic of Congo, Chad, Haiti and Mali. Int Health. 2011;3(2):91-100.
- 296. Yates R. Universal health care and removal of user fees. The Lancet. 2009;373(9680):2078081.
- 297. James CD, Hanson K, McPake B, Balabanova D, Gwatkin D, Hopwood I et al. To retain or remove user fees? Reflections on the current debate in low- and middle-income countries. Appl Health Econ Health Policy. 2006;5:137-53.
- 298. Schokkaert E, Van de Voorde C. User charges. In: Glied S, Smith P, editors. Oxford handbook on health economics. Oxford: Oxford University Press; 2012:329-53.
- Krubiner C, Keller JM, Kaufman J. Balancing the COVID-19 response with wider health needs: key decision-making considerations for low- and middle-income countries. Washington (DC): Center for Global Development; May 2020 (https://www.cgdev.org/publication/balancing-covid-19-response-wider-health-needs-key-decision-makingconsiderations-low).
- Parpia AS, Ndeffo-Mbah ML, Wenzel NS, Galvani AP. Effects of response to 2014–2015 Ebola outbreak on deaths from malaria, HIV/AIDS, and tuberculosis, West Africa. Emerg Infect Dis. 2016;22(3):433-41.
- 301. The TB response is heavily impacted by the COVID-19 pandemic. In: Stop TB Partnership [Internet]. 8 April 2020. Geneva: Stop TB Partnership; c2020 (http://www.stoptb.org/news/stories/2020/ns20_014.html).
- 302. Personal communication with Britta L Jewell (Department of Infectious Disease Epidemiology, Imperial College London), Edinah Mudimu (Department of Decision Sciences, University of South Africa), John Stover (Avenir Health), Debra ten Brink (Burnet Institute), and Andrew N Phillips (Institute for Global Health, University College London), 25 June 2020.
- 303. Jewell B, Mudimu E, Stover J, ten Brink D, Phillips AN, Smith JA et al. for the HIV Modelling consortium. Potential effects of disruption to HIV programmes in sub-Saharan Africa caused by COVID-19: results from multiple models. Pre-print manuscript. https://doi.org/10.6084/m9.figshare.12279914.v1.
- 304. Jewell B, Mudimu E, Stover J, ten Brink D, Phillips AN, Smith JA et al. for the HIV Modelling consortium. Estimation of the potential effects of disruption to HIV programs in sub-Saharan Africa caused by COVID-19: results from multiple models. Appendix: further modelling details. Pre-print manuscript. https://doi.org/10.6084/m9.figshare.12279932.v1.
- 305. Mitigating the impact of COVID-19 on countries affected by HIV, tuberculosis and malaria. Geneva: The Global Fund; 2020.
- Dercon S. No-regret policies for the COVID-19 crisis in developing countries. In: Center for Global Development Notes [Internet]. 17 April 2020. Washington (DC): Center for Global Development; April 2020 (https://www.cgdev.org/ publication/no-regret-policies-covid-19-crisis-developing-countries).



REGION PROFILES

EASTERN AND SOUTHERN AFRICA

DATA POINTS

NEW HIV INFECTIONS HAVE DECLINED BY 38%

AND AIDS-RELATED DEATHS BY 49% IN THE REGION SINCE 2010

ADOLESCENT GIRLS AND YOUNG WOMEN ACCOUNT FOR

26% OF NEW INFECTIONS

IN THE REGION

CONDOM USE DURING HIGH-RISK SEX HAS DECLINED IN

3 COUNTRIES

IN THE REGION

72% OF PEOPLE LIVING WITH HIV

IN THE REGION ARE ON TREATMENT, AND 65% HAVE SUPPRESSED VIRAL LOADS

7 COUNTRIES

HAVE ALREADY REACHED THE 90–90–90 TARGETS, AND 3 OTHERS ARE VERY CLOSE TO DOING SO

THE REGION'S INCIDENCE:PREVALENCE RATIO HAS

NARROWED TO 3.5

The decrease in new HIV infections in eastern and southern Africa since 2010 is larger than in any other region. Sustaining that progress demands more effectively addressing the gender dynamics of the epidemic. Three in five new infections in 2019 were among women, and the incidence of HIV infections among adolescent girls and young women (aged 15 to 24 years) remains inordinately high: they are 2.5 times more likely than their male peers to acquire HIV infection. A comprehensive approach is required, including combination prevention programmes that take account of gender inequalities, improving girls' access to secondary education (which can have a protective effect against HIV), and increasing access to sexual and reproductive health services.

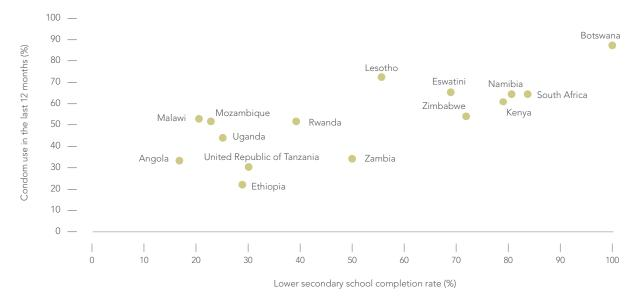
The region is closing in on the 90–90–90 testing and treatment targets. Seven countries have reached those Fast-Track Targets (Botswana, Eswatini, Namibia, Rwanda, Uganda, Zambia and Zimbabwe), and three others are very close to doing so (Kenya, Malawi and the United Republic of Tanzania). Despite considerable progress made in reaching people in the region with treatment, the percentage of children with a suppressed viral load was only 40% (compared to 66% among adults). Community-led services within differentiated care approaches are adding vital momentum to treatment programmes.

The roll-out of HIV testing and treatment programmes is reflected in the 49% decrease in AIDS-related deaths since 2010—a steeper reduction than in any other region. Nonetheless, an estimated 300 000 [230 000–390 000] people died due to AIDS-related illnesses in 2019. There is scope for increasing the coverage of HIV testing and treatment among men and young women.

A substantial proportion (roughly one quarter) of new infections are among key populations and their sexual partners, a reminder of the need for conducive laws and policies, and for programmes that serve the HIV-related needs of these populations.

FIGURE 6.1

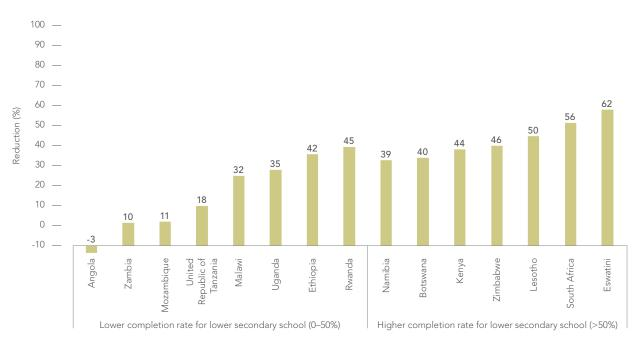
Condom use at last higher-risk sex with a nonmarital, noncohabiting partner in the last 12 months, and lower secondary school completion rate among adolescent girls and young women (ages 15–24 years), eastern and southern Africa, 2012–2018



Source: Population-based surveys, 2012–2018; UNESCO Institute for Statistics (UIS). Note: Lower secondary school age is approximately 12 to 16 years of age.

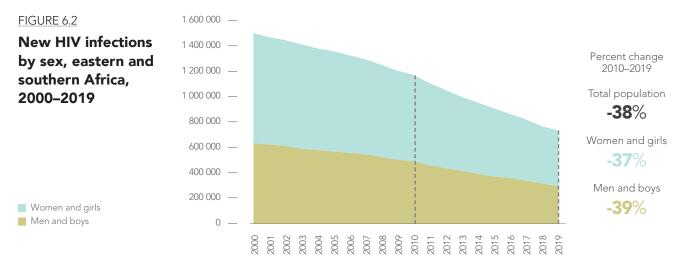
There is a positive association between condom use at last higher-risk sex and completion rates of lower secondary school among adolescent girls and young women in eastern and southern Africa. Additionally, greater gains have been made in reducing new HIV infections among adolescent girls and young women in countries that have higher completion rates for lower secondary school (>50%). Keeping girls in school reduces both HIV risks and new infections (see Chapter 3).

Relative reduction in new HIV infections since 2010 among adolescent girls and young women (ages 15–24 years), by completion rate for lower secondary school, eastern and southern Africa

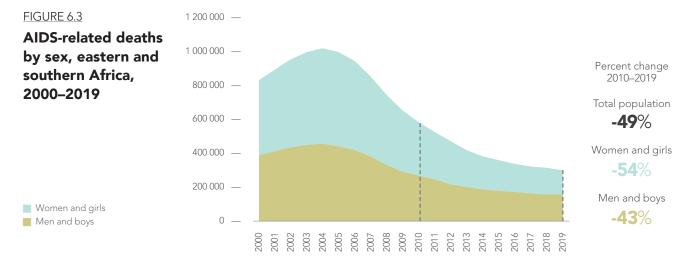


Source: UNAIDS epidemiological estimates, 2020 (see https://aidsinfo.unaids.org/); UNESCO Institute for Statistics (UIS).

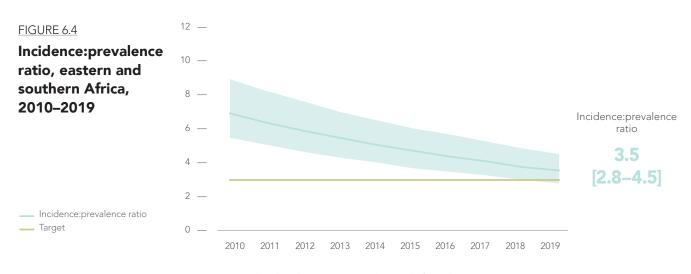
State of the epidemic







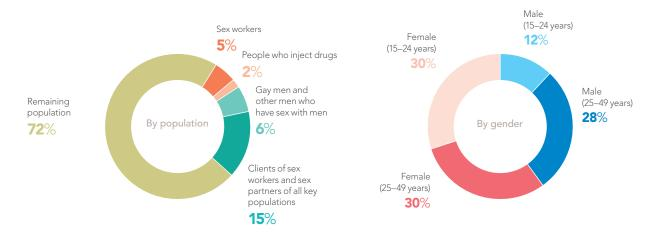
Source: UNAIDS epidemiological estimates, 2020 (see https://aidsinfo.unaids.org/).



Source: UNAIDS epidemiological estimates, 2020 (see https://aidsinfo.unaids.org/).

FIGURE 6.5

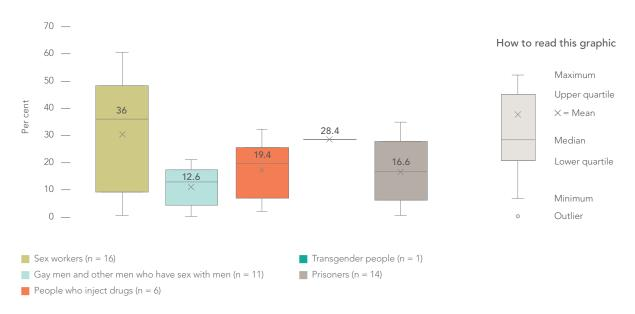
Distribution of new HIV infections by population (aged 15–49 years), eastern and southern Africa, 2019



Source: UNAIDS special analysis, 2020 (see methods annex).

FIGURE 6.6

HIV prevalence among key populations, eastern and southern Africa, 2015–2019



Source: UNAIDS Global AIDS Monitoring, 2020 (see https://aidsinfo.unaids.org/). Note (n = number of countries reporting)

TABLE 6.1

Estimated size of key populations, eastern and southern Africa, 2018–2019

	National adult population (15+), 2018	National adult population (15+), 2019	Sex workers	Sex workers as percentage of adult population (15+)	Gay men and other men who have sex with men	Gay men and other men who have sex with men as percentage of adult population (15+)	People who inject drugs	People who inject drugs as percentage of adult population (15+)	Transgender people	Transgender people as percentage of adult population (15+)	Prisoners	Prisoners as percentage of adult population (15+)
Comoros	500 000	520 000										
Kenya	28 100 000	28 900 000										
Lesotho	1 360 000	1 360 000										
Madagascar	15 600 000	16 100 000										
Malawi	10 100 000	10 400 000									14 000	0.14%
Seychelles	75 000	75 000									400	0.53%
South Africa	40 900 000	41 500 000										
South Sudan	7 400 000	7 500 000										
Uganda	21 300 000	22 300 000										
United Republic of Tanzania	30 500 000	31 600 000										
Zambia	9 500 000	9 800 000									22 000	0.22%
Zimbabwe	9 300 000	9 500 000									19 000	0.20%

National population size estimate

Local population size estimate

Insufficient data

📕 No data

Sources: UNAIDS Global AIDS Monitoring, 2020 (see https://aidsinfo.unaids.org/); Spectrum Demproj module, 2020; World Population Prospects 2019 [Internet]. New York: United Nations Department of Economic and Social Affairs; c2020 (https://population.un.org/wpp/)(custom data acquired via website). Note 1: Estimates shown are government-provided estimates reported in 2018–2019. Additional and alternative estimates may be available from different sources, including the Key Populations Atlas (https://kpatlas.unaids.org/), academic publications or institutional documents. Note 2: The regions covered by the local population size estimates are as follows: Lesotho Butha Buthe, Leribe, Mafeteng and Maseru South Africa Cape Town Metro, Durban Metro and Johannesburg Metro South Sudan Wau and Yambio Zimbabwe Bulawayo and Harare





Stigma and discrimination and violence

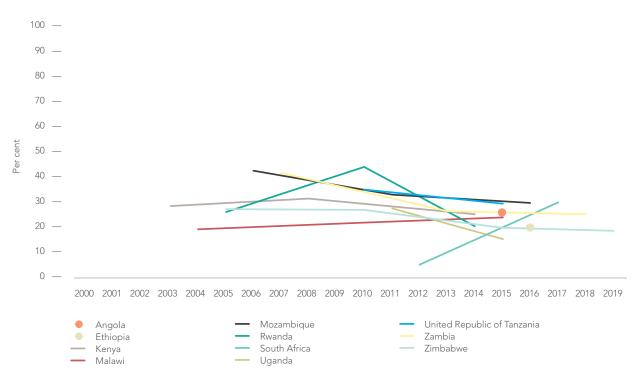
FIGURE 6.7

Percentage of people aged 15–49 years who would not purchase vegetables from a shopkeeper living with HIV, countries with available data, eastern and southern Africa, 2014–2019



FIGURE 6.8

Ever-married or partnered women aged 15–49 years who experienced physical and/or sexual violence by an intimate partner in the past 12 months, countries with available data, eastern and southern Africa, 2000–2019



Source: Population-based surveys, 2000-2019.

Laws and policies

TABLE 6.2

Laws and policies scorecard, eastern and southern Africa, 2019

	Criminalization of transgender people	Criminalization of sex work	Criminalization of same-sex sexual acts	Drug use or possession for personal use an offence	Parental consent for adolescents to access HIV testing	Spousal consent for married women to access sexual and reproductive health services	
Angola	b		I.		b	b	
Botswana	b			b	b	b	
Comoros	b	b	n	b	b	b	
Eritrea		с	l I	0			
Eswatini	b	d	b	b	b	b	
Ethiopia	а	b	b	а	b	b	
Kenya	b	b	l.	b	b	b	
Lesotho	b	е	b	р	t	b	
Madagascar	b	f	b	b	b	b	
Malawi	b	g	b	b	b	b	
Mauritius	b	b	b	b	b	b	
Mozambique	b	b	b	b	u	b	
Namibia	b	h	b	q	b	b	
Rwanda	а	i	I. State	а	V	b	
Seychelles	b	b	b	b	b	b	
South Africa	b	j	b	b	w	b	
South Sudan	b	b	b	b	b	b	
Uganda	b	b	b	r	b	b	
United Republic of Tanzania	b	b	b	b	b	b	
Zambia	b	k	b	b	b	b	
Zimbabwe	b	b	b	S	b	b	
	Criminalized and/or prosecuted Neither criminalized nor prosecuted Data not available	Any criminalization or punitive regulation of sex work Sex work is not subject to punitive regulations or is not criminalizad Issue is determined/differs at the submational level Data not available	Death penalty Imprisonment or no penalty specified	Compulsory detention for drug offences	Yes, for adolescents younger than 18 Yes, for adolescents younger than 14 or 16 Yes, for adolescents younger than 12 No Data not available	Yes No	
L	aws penalizing same-sex se. r	xual acts have been decri		use o or rec Possessio consump	ession of drugs for persona r consumption are not pur gulations n of drugs for personal use tion is specified as a non-c	e or drug use or	

consumption are specified as a criminal offence

Laws criminalizing the transmission of, non-disclosure of or exposure to HIV	Laws or policies restricting the entry, stay and residence of people living with HIV (y)	Mandatory HIV testing for marriage, work or residence permits or for certain groups					
x b		b					
		b					
b		b					
b		b					
b		b					
b		b					
b		b					
b		b					
b		b					
b		b					
b		b					
b		b b					
a b		d					
		b					
a b		b					
b		b					
b		b					
b		b					
b		b					
Yes Yes No, but prosecutions exist based on general criminal laws No	Require HIV testing or disclosure for some permits No restrictions Data not available	Yes No					
Deport, prohibit short- and	/or						

Sources: a. UNAIDS National Commitments and Policy Instrument, 2017 (see http://lawsandpolicies.unaids.org/). b. UNAIDS National Commitments and Policy Instrument, 2019 (see http://lawsandpolicies.unaids.org/). c. Eritrea. Penal Code of the State of Eritrea. Article 314 (https://www.refworld.org/pdfid/55a51ccc4.pdf). d. Eswatini. The Crimes Act, 61 of 1889. Article 49 (http://www.osall.org.za/docs/2011/03/Swaziland-Crimes-Act-61-of-1889.pdf); Eswatini. Sexual Offences and Domestic Violence Act, 2018. Articles 13–18. e. Lesotho. Penal Code Act, 2010. Article 55 (https://lesotholii.org/ls/legislation/num-act/6). f. Madagascar. Penal Code. Article 334bis, sub-section 9 (http://www.justice.mg/wp-content/uploads/ textes/1TEXTES%20NATIONAUX/DROIT%20PRIVE/les%20codes/CODE%20PENAL.pdf).

g. Malawi. Penal Code. Article 145 (https://malawilii.org/system/files/consolidatedlegislation/701/

penal_code_pdf_14611.pdf). h. Namibia. Combating of Immoral Practices, Act 21 of 1980 (https://laws.parliament.na/cms_

documents/combating-of-immoral-practices-2c85487772.pdf). i. Rwanda. Organic Law Instituting the Penal Code. Section 4 (https://sherloc.unodc.org/res/cld/ document/rwa/1999/penal-code-of-rwanda_html/Penal_Code_of_Rwanda.pdf). j. South Africa. Criminal Law (Sexual Offences and Related Matters) Amendment Act 32 of 2007 (http://

j. south Anica. Chimina Law Gexaal Obicities and leaded material Anteriority Anteriority at 2007 (http:// www.justice.gov.za/legislation/acts/2007-032.pdf); South Africa. Sexual Offences Act, 1957 (https://www. gov.za/sites/default/files/gcis_document/201505/act-23-1957.pdf). k. Zambia. The Penal Code Act. Article 178a (http://www.parliament.gov.zm/sites/default/files/

documents/acts/Penal%20Code%20Act.pdf). I. Mendos LR. State-sponsored homophobia 2019. 13th ed. Geneva: ILGA: 2019.

Monos etc. Spender spender for inpland 2017 for etc. Spender 2017 for etc.

n. Comoros. Penal Code. Article 318(3) (http://comoresdroit.com/res-droit.com/wp-content/dossier/ code/penal.pdf).

o. Eritrea. Penal Code of the State of Eritrea. Article 395 (http://www.ilo.org/dyn/natlex/docs/

ELECTRONIC/101051/121587/F567697075/ERI101051%20Eng.pdf). p. Lesotho. Drugs of Abuse Act, 2008. Article 43 (https://lesotholii.org/ls/legislation/act/5/DRUGS%20

OF%20ABUSE%20ACT%202008.pdf). Namibia. Abuse of Dependence-producing Substances and Rehabilitation Centres, 41 of 1971.
 r. Uganda. Narcotic Drugs and Psychotropic Substances Control Act, No. 3 of 2016. Sections 4 and 6 (https://ulii.org/system/files/legislation/act/2019/3/the-narcotic-drugs-and-psychotropic-substances-

control-Act.pdf). s. Zimbabwe, Criminal Law (Codification and Reform) Act. Chapter VII, article 157 (https://www.ilo.org/

dyn/natlex/docs/ELECTRONIC/72803/74195/F858899812/ZWE72803.pdf).

t. Lesotho. Children's Protection and Welfare Act, 2011. Section 233 (http://jafbase.fr/docAfrique/ Lesotho/children%20act%20lesotho.pdf). u. Mozambique. Law 19/2014 Lei de Proteccao da Pessoa, do Trabalhador e do Candidato a Emprego

u words on HV e SIDA. Article 26 (http://www.ila.org/aids/legislation/WCMS_361981/lang-en/index.htm). v. National Guidelines for prevention and management of HIV and STIs. Edition 2016. Kigali: Rwanda A rational Gloentre, Republic of Rwanda Ministgenetico Filva and Stat. Europa and Stat. and%20STIs%20%282016%29.pdf). w. Republic of South Africa. Children's Act (28 of 2005). Article 130. In: Government Gazette. 2006;492:1-216.

x. Angola. Lei n°8/04 sobre o Virus da Imunodeficiência Humana (VIII) e a Sindroma de Imunodeficiência Adquirida (SIDA)(https://www.ilo.org/wcmsp5/groups/public/---ed_protect/---protrav/---ilo_aids/ documents/legaldocument/wcms_125156.pdf).

y. Still not welcome: HIV-related travel restrictions. Geneva: UNAIDS, UNDP; 2019 (https://www.unaids. org/sites/default/files/media_asset/hiv-related-travel-restrictions-explainer_en.pdf).

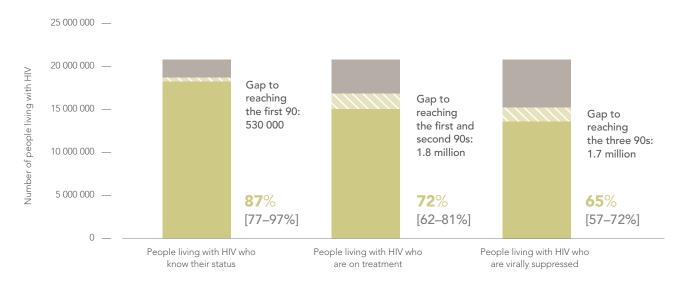
long-stay and require HIV testing or disclosure for some permits

Prohibit short- and/or long-stay and require HIV testing or disclosure for some permits

HIV testing and treatment

FIGURE 6.9

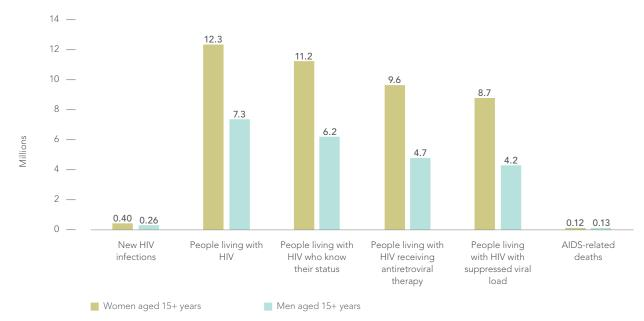
HIV testing and treatment cascade, eastern and southern Africa, 2019



Source: UNAIDS special analysis, 2020 (see methods annex).



Gender differences in key HIV metrics among adults, eastern and southern Africa, 2019

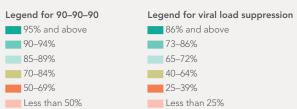


UNAIDS epidemiological estimates 2020 (see https://aidsinfo.unaids.org/).

Unequal gender norms contribute to the higher HIV risk faced by women in eastern and southern Africa. Each year, far more women are infected than men, and in 2019, there were 12.3 million women living with HIV in the region compared to 7.3 million men. Higher rates of HIV testing, treatment coverage and viral load suppression among women, however, translates to lower AIDS-related mortality rates among them compared to men: despite the much larger HIV burden among women, there were more AIDS-related deaths among men (130 000) than women (120 000) in 2019.

TABLE 6.3 90-90-90 country scorecard: Eastern and southern Africa, 2019

	First 90: percentage of people living with HIV who know their status			percei who kno	Second 90 ntage of p w their sta on treatm	eople atus who	Third 90: percentage of people living with HIV on treatment who are virally suppressed			Viral load suppression: percentage of people living with HIV who are virally suppressed		
	All ages	Women (15 years and older)	Men (15 years and older)	All ages	Women (15 years and older)	Men (15 years and older)	All ages	Women (15 years and older)	Men (15 years and older)	All ages	Women (15 years and older)	Men (15 years and older)
Eastern and southern Africa	87	91	84	83	86	77	90	91	90	65	71	58
Angola	62	69	62	44	42	44						
Botswana	92	95	91	89	98	78	96	97	96	79	90	68
Comoros	82	96	74	73	84	60	86	84	90	51	68	40
Eritrea	86	90	90	73	75	67	85	87	87	53	58	52
Eswatini	98	100	97	98	100	93	97	97	97	92	97	87
Ethiopia	82	83	85	91	90	90	89	90	90	66	68	69
Kenya	90	94	88	82	86	73	92	93	94	68	74	61
Lesotho	93	95	92	71	75	63	93	93	94	61	66	54
Madagascar	15	18	13	90	88	93						
Malawi	90	94	86	88	93	78	92	94	93	72	81	62
Mauritius	69	59	73	37	42	34	68	68	68	17	17	17
Mozambique	77	86	66	77	79	70	75	78	75	45	53	35
Namibia	95	96	92	90	93	83	91	93	91	78	83	69
Rwanda	89	93	89	97	98	95	91	92	92	79	84	78
Seychelles							91					
South Africa	92	94	91	75	80	69	92	92	92	64	69	58
South Sudan	27	36	16	68	56	100	80	84	79	14	17	13
Uganda	89	93	86	94	97	89	90	92	89	75	83	68
United Republic of Tanzania	83	85	81	90	98	78	92	93	92	69	78	58
Zambia	90	93	87	95	97	90	90	91	90	77	82	71
Zimbabwe	90	95	87	94	94	92	86	88	86	73	79	69

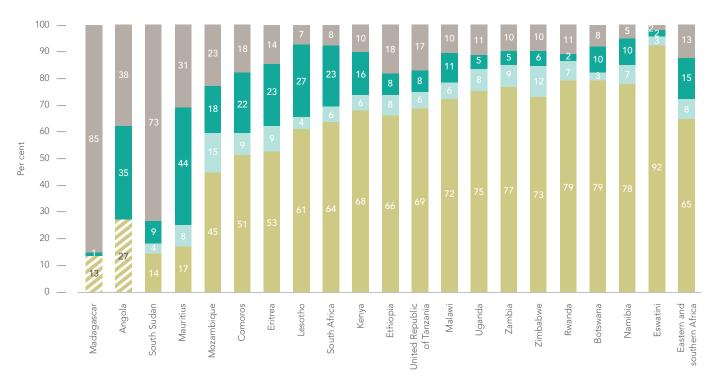




Source: UNAIDS special analysis, 2020. Note: Estimates for 2019 except: Seychelles (2018).

FIGURE 6.11

Knowledge of status, treatment and viral suppression gaps by country, eastern and southern Africa, 2019



Percentage of people living with HIV who are on treatment and are virally suppressed

Percentage of people living with HIV who are on treatment but are not virally suppressed

Percentage of people living with HIV who know their status but are not on treatment

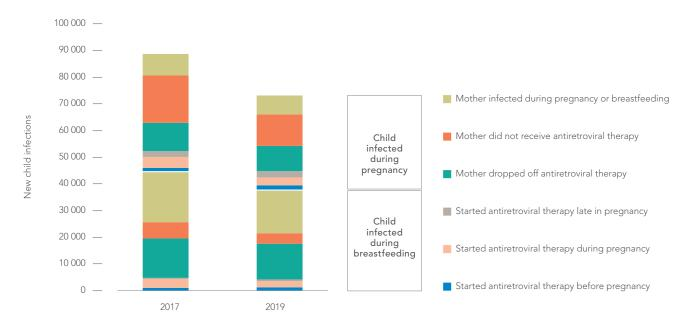
Percentage of people living with HIV who do not know their status and are not on treatment

🔀 Percentage of people living with HIV who know their status and are on treatment, but whose viral suppression is unknown

Source: UNAIDS epidemiological estimates, 2020 (see https://aidsinfo.unaids.org/).

Among countries in eastern and southern Africa, viral suppression is above 70% for all people living with HIV in eight countries—a remarkable achievement within the region most affected by the HIV pandemic. However, alarming gaps in the HIV testing and treatment cascade exist in many countries. Testing gaps are particularly large in Madagascar and South Sudan, while in Angola and Mauritius, there are large percentages of people living with HIV who know their HIV status but are not accessing treatment.

FIGURE 6.12



New child infections due to gaps in prevention of vertical transmission, eastern and southern Africa, 2017 and 2019

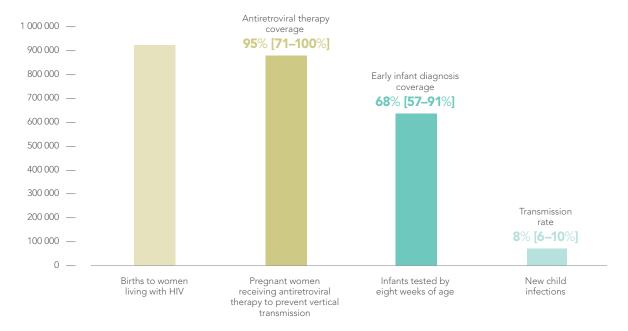
Source: UNAIDS epidemiological estimates, 2020 (see https://aidsinfo.unaids.org/).



People-centred services

FIGURE 6.13

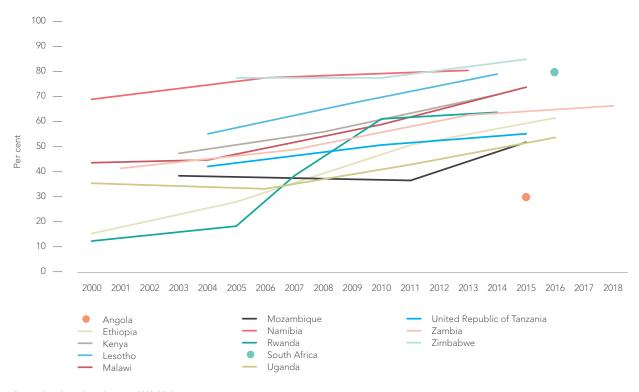
Services for pregnant women living with HIV, early infant diagnosis, number of new vertical infections and transmission rate, eastern and southern Africa, 2019



Source: UNAIDS epidemiological estimates, 2020 (see https://aidsinfo.unaids.org/); UNAIDS Global AIDS Monitoring, 2020 (see https://aidsinfo.unaids.org/);

FIGURE 6.14

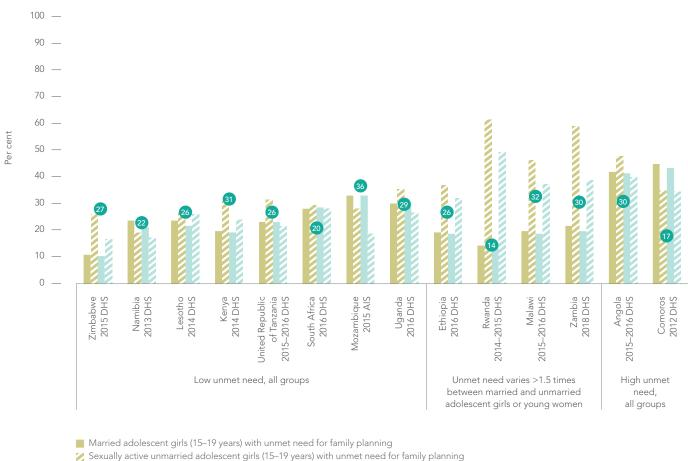
Women aged 15 to 49 years who have their demand for family planning satisfied by modern methods, countries with available data, eastern and southern Africa, 2000–2018



Source: Population-based surveys, 2000–2018.

FIGURE 6.15

Unmet need for family planning among married and sexually active unmarried adolescent girls and young women (aged 15–24 years), with the proportion of HIV-positive pregnant women aged 15 to 24 years, by country, eastern and southern Africa, 2012–2018



Married using a constant of 20, 24 users) with unrest a sold for family a long is a

Married young women (20–24 years) with unmet need for family planning

 \gtrsim Sexually active unmarried young women (20–24 years) with unmet need for family planning

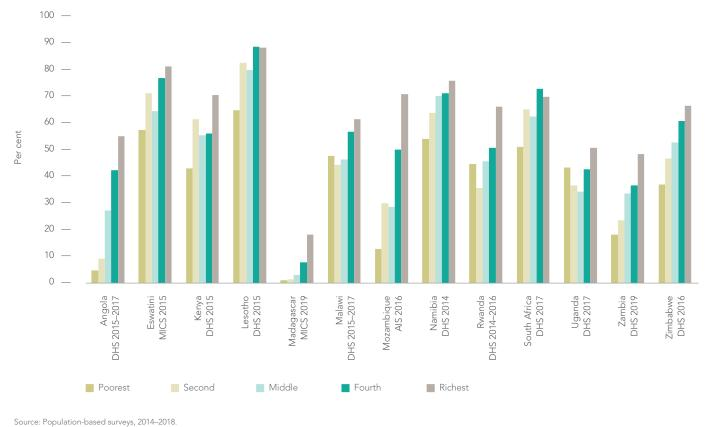
Proportion of HIV-positive pregnant women aged 15 to 24 years (%)

Source: Population-based surveys, 2012–2018; UNAIDS epidemiological estimates, 2020 (see https://aidsinfo.unaids.org/).

Population-based surveys show that unmet need for family planning services is generally high among women and adolescent girls in Angola and Comoros. By contrast, unmet need for family planning is generally low in Lesotho, Namibia and Zimbabwe. In six out of 14 countries with recent survey data, unmet need is significantly higher (>1.5 times) among sexually active unmarried adolescent girls or young women than it is among their married counterparts, which has implications for sexual and reproductive health and rights programming among specific age groups and by marital status. In some countries in the region up to one third of pregnant women living with HIV are in the age group 15 to 24 years. Ensuring that young women living with HIV have the ability to make decisions about their fertility will help to reduce vertical transmission.

FIGURE 6.16





Note: Wealth quintile is a composite measure of household asset ownership (e.g., TV sets or bicycles), materials used for housing construction, and types of water access and sanitation facilities.

Evidence from population-based surveys suggest that poorer women are less able to negotiate condom use. In most countries of the region, there is a clear pattern of lower use of condoms at last sex with a nonmarital, noncohabiting partner among adolescent girls and young women in poorer wealth quintiles. Exceptions were Malawi, Rwanda and Uganda. Across the region, condom use at last high-risk sex is less than 60% for adolescent girls and young women belonging to the poorest wealth quintiles. In several countries (Angola, Madagascar, Uganda and Zambia), condom use at last sex with a nonmarital, noncohabiting partner among adolescent girls and young women is less than 50% across all wealth quintiles.

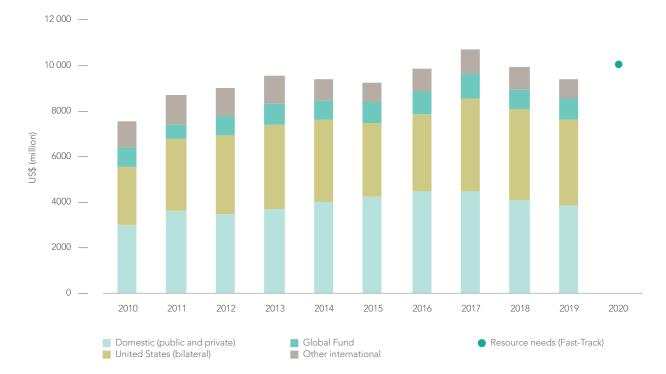
Investing to end AIDS

A shared commitment to the HIV response among the region's governments and the international community has translated into levels of funding that are in line with the 2020 target. Funding for HIV responses in the region increased by 25% between 2010 and 2019, including a 26% increase in domestic funding, a 50% increase in United States Government bilateral funding and a 18% increase in contributions from the Global Fund to Fight AIDS, Tuberculosis and Malaria (the Global Fund) (all trends measured in constant 2016 US dollars to control for inflation).

HIV financing peaked in 2017 and then declined by 12% between 2017 and 2019. Financing for HIV between 2018 and 2019 decreased from nearly all sources: domestic (-5%), United States Government bilateral (-5%) and other international sources (-10%). The Global Fund, however, increased investments in the region by 5% between 2018 and 2019, following a 14% decrease in the previous year—a pattern that likely reflects fluctuations in grant management cycles.

Domestic sources accounted for 41% of total HIV funding in 2019, United States Government bilateral funding for 40% and the Global Fund for 10%. South Africa was responsible for most of the domestic spending in eastern and southern Africa, with the other countries in the region depending on external sources for about 80% of their HIV response financing.

FIGURE 6.17

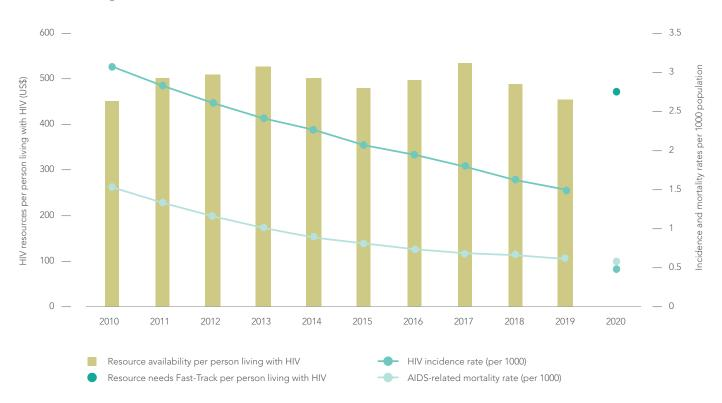


Resource availability for HIV by source, 2010–2019, and estimated Fast-Track resource needs in 2020, eastern and southern Africa

Source: UNAIDS financial estimates, 2020 (see http://hivfinancial.unaids.org/hivfinancialdashboards.html).

FIGURE 6.18

Total HIV resource availability per person living with HIV, HIV incidence and AIDS-related mortality rates in low- and middle-income countries, eastern and southern Africa, 2010–2019 and 2020 target



Source UNAIDS financial estimates, 2020 (see http://hivfinancial.unaids.org/hivfinancialdashboards.html). Note: Resource availability per person living with HIV and resource needs are in constant 2016 US dollars.

WESTERN AND CENTRAL AFRICA



SINCE 2010, NEW HIV INFECTIONS IN THE REGION HAVE

DECREASED BY 25%

AND AIDS-RELATED DEATHS HAVE DECREASED BY 37%

ADOLESCENT GIRLS AND YOUNG WOMEN ACCOUNT FOR

20% OF NEW HIV INFECTIONS

NEARLY 7 OF 10

INFECTIONS IN THE REGION ARE AMONG KEY POPULATIONS AND THEIR SEXUAL PARTNERS

JUST 45%

OF PEOPLE LIVING WITH HIV HAVE SUPPRESSED VIRAL LOADS

MORE THAN 40%

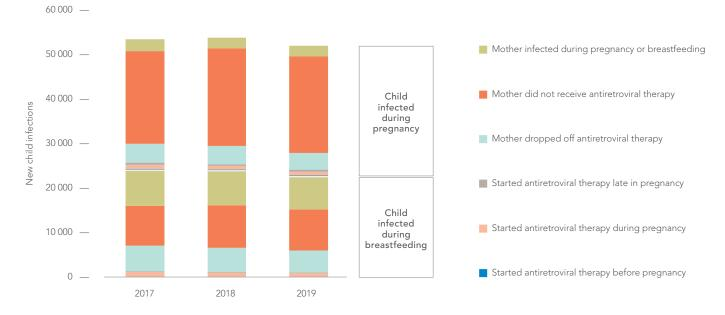
OF ADULTS EXPRESSED DISCRIMINATORY ATTITUDES TOWARDS PEOPLE LIVING WITH HIV IN 9 OF 17 COUNTRIES WITH RECENT SURVEY DATA The HIV epidemic in western and central Africa has not received the same domestic and international attention as in eastern and southern Africa. As a result, progress has been lower. Humanitarian challenges caused by armed conflict, population displacement, food insecurity and intercommunal strife continue to strain community resilience and health systems in several countries in the region.

Women and girls accounted for 58% of the estimated 240 000 [150 000–390 000] new infections in 2019, reflecting the continuing role of gender inequalities in the region's epidemic. In particular, adolescent girls and young women remain at higher risk of HIV infection in western and central Africa. Furthermore, surveys conducted between 2015 and 2018 show that just 37% of young women (aged 15 to 24 years) in the region demonstrated comprehensive knowledge of HIV.

Prevention programmes also do not focus sufficiently on key populations, who make up a large share of new infections and who also contend with hostile legal and social environments. About two thirds of new adult HIV infections in 2019 were among sex workers (19%), gay men and other men who have sex with men (21%), and the clients of sex workers and the sexual partners of people belonging to key populations (27%).

The region remains a long way from reaching the 90–90–90 targets. Only 58% of people living with HIV were accessing antiretroviral therapy in 2019. An estimated 58% [40–78%] of pregnant women living with HIV received antiretroviral therapy to prevent vertical transmission of HIV and protect their own health in 2019, among the lowest coverage in the world.


FIGURE 7.1



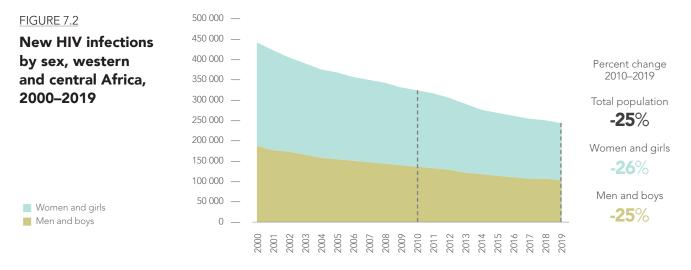
New child infections due to gaps in prevention of vertical transmission, western and central Africa, 2017–2019

Source: UNAIDS epidemiological estimates, 2020 (see https://aidsinfo.unaids.org/).

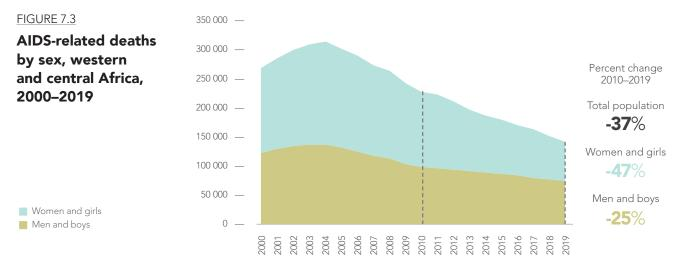
Gaps along the continuum of services for the prevention of mother-to-child HIV transmission in western and central Africa are leaving too many children exposed to HIV. The vast majority of new child HIV infections in the region are due to the low coverage of antiretroviral therapy among pregnant women living with HIV: 42% of child infections in 2019 occurred because HIV-positive expectant mothers did not receive antiretroviral medicines during pregnancy. A further 18% of new child infections occurred because mothers living with HIV did not receive antiretroviral medicines during breastfeeding, and another 14% occurred because the mother seroconverted during breastfeeding.



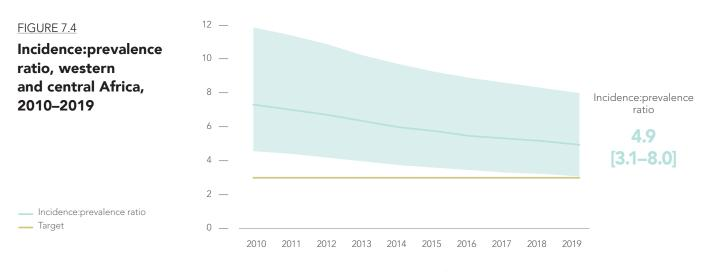
State of the epidemic



Source: UNAIDS epidemiological estimates, 2020 (see https://aidsinfo.unaids.org/).



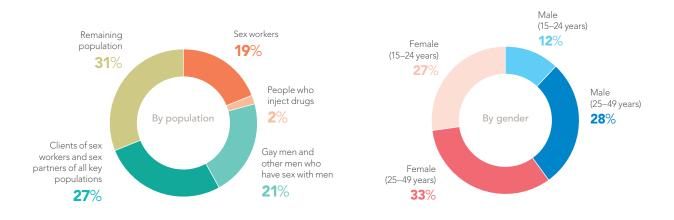
Source: UNAIDS epidemiological estimates, 2020 (see https://aidsinfo.unaids.org/).



Source: UNAIDS epidemiological estimates, 2020 (see https://aidsinfo.unaids.org/).

FIGURE 7.5

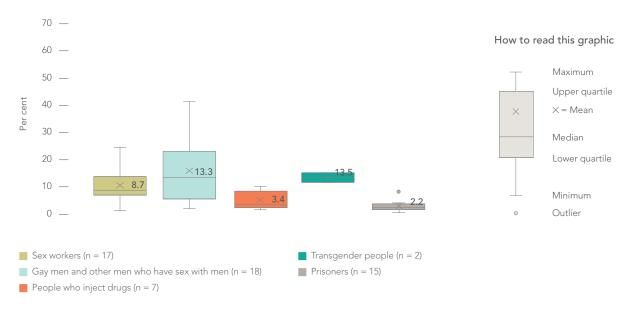
Distribution of new HIV infections by population (aged 15–49 years), western and central Africa, 2019



Source: UNAIDS special analysis, 2020 (see methods annex).



HIV prevalence among key populations, western and central Africa, 2015–2019



Source: UNAIDS Global AIDS Monitoring, 2020 (see https://aidsinfo.unaids.org/). Note (n = number of countries reporting).

TABLE 7.1

Estimated size of key populations, western and central Africa, 2018–2019

	National adult population (15+), 2018	National adult population (15+), 2019	Sex workers	Sex workers as percentage of adult population (15+)	Gay men and other men who have sex with men	Gay men and other men who have sex with men as percentage of adult population (15+)	People who inject drugs	People who inject drugs as percentage of adult population (15+)	Transgender people	Transgender people as percentage of adult population (15+)	Prisoners	Prisoners as percentage of adult population (15+)
Cameroon	14 400 000	14 900 000										
Côte d'Ivoire	14 100 000	14 400 000									41 000	0.29%
Democratic Republic of the Congo	55 500 000	58 100 000	350 000	0.63%	190 000	0.35%	160 000	0.28%				
Gambia	1 290 000	1 270 000										
Mali	10 000 000	10 300 000										
Niger	11 100 000	11 700 000										
Senegal	8 900 000	9 200 000					3100	0.04%			9500	0.11%
Togo	4 600 000	4 700 000									5100	0.11%

National population size estimate

Local population size estimate

Insufficient data

📕 No data

Sources: UNAIDS Global AIDS Monitoring, 2020 (see https://aidsinfo.unaids.org/); Spectrum Demproj module, 2020. Note 1: Estimates shown are government-provided estimates reported in 2018–2019. Additional and alternative estimates may be available from different sources, including the Key Populations Atlas (https://kpatlas.unaids.org/), academic publications or institutional documents. Note 2: The regions covered by the local population size estimates are as follows: Côte d'Ivoire: Bouaké, San-pedro and Yamoussoukro

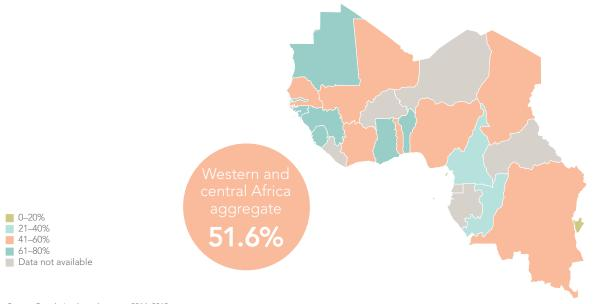
Gambia: Banjul Mali sex workers: Bamako, Kayes, Koulikoro, Mopti, Ségou and Sikasso Mali gay men and other men who have sex with men: Bamako, Gao, Kayes, Koulikoro, Mopti, Ségou and Sikasso



Stigma and discrimination and violence

FIGURE 7.7

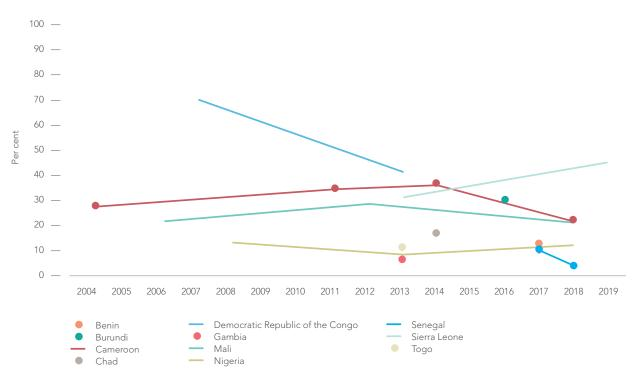
Percentage of people aged 15–49 years who would not purchase vegetables from a shopkeeper living with HIV, countries with available data, western and central Africa, 2014–2018



Source: Population-based surveys, 2014–2019. Note: Aggregate data refer to the most recent available from population-based surveys from 17 countries in the region during the period of 2014 to 2018, corresponding to 43% of the 2018 population.

FIGURE 7.8

Ever-married or partnered women aged 15 to 49 years who experienced physical and/ or sexual violence by an intimate partner in the past 12 months, countries with available data, western and central Africa, 2006–2019



Source: Population-based surveys, 2006–2019.

Laws and policies

TABLE 7.2

Laws and policies scorecard, western and central Africa, 2019

	Criminalization of transgender people	Criminalization of sex work	Criminalization of same-sex sexual acts	Drug use or possession for personal use an offence	Parental consent for adolescents to access HIV testing	Spousal consent for married women to access sexual and reproductive health services
Benin	b	b	b	b	b	b
Burkina Faso	b	С	b	b	b	b
Burundi	а	d	m	r	w	W
Cabo Verde		am	m			
Cameroon	b	b	b	b	×	b
Central African Republic	b	е	b	b	b	b
Chad		an	n		у	I. I.
Congo	b	b	b	b	b	b
Côte d'Ivoire	b	b	b	b	w	b
Democratic Republic of the Congo	b	b	b	b	Z	
Equatorial Guinea	а	ао	m	S	а	а
Gabon	b	f	0	t	b	b
Gambia		g	р	u	b	b
Ghana	b	b	b	b	b	b
Guinea	b	h	b	b	аа	b
Guinea-Bissau	b	b	b	b	ab	
Liberia	b	b	b	b	b	b
Mali	b	i	b	b	b	b
Mauritania	b	b	b	b	b	b
Niger	b	b	q	b	ac	b
Nigeria	b	b	b	V	b	b
Sao Tome and Principe	b	b	b	b	b	b
Senegal	b	j	b	b	b	b
Sierra Leone	b	k	b	b	b	b
Тодо	b	l.	b	b	b	b
	Criminalized and/or prosecuted Neither criminalized nor prosecuted Data not available	Any criminalization or punitive regulation of sex work Sex work is not subject to punitive regulations or is not criminalized Issue is determined/differs at the subnational level Data not available	Death penalty Imprisonment or no penalty specified Data not available	use	Yes, for adolescents younger than 18 Yes, for adolescents younger than 14 Yes, for adolescents younger than 12 Nes, for adolescents younger than 12 No Data not available adoletions	-
L	.aws penalizing same-sex so			Possessi	on of drugs for personal us	

Possession of drugs for personal use or drug use or consumption are specified as a criminal offence

consumption is specified as a non-criminal offence

Laws criminalizing the transmission of, non-disclosure of or exposure to HIV	Laws or policies restricting the entry, stay and residence of people living with HIV (a, j)	Mandatory HIV testing for marriage, work or residence permits or for certain groups
b		b
ad		b
ad ad		W
ae		b
b		b
af		ak
b		b
ag		
ah		b
ad		
b		b
ah b		
b		b b
ad		b
ad		b
b		b
b b		b b
b		b
ai		b
b		b
b		b
b		b
b		b
Yes No, but prosecutions exist based on general criminal laws No Enter Prosecutions exist based on general criminal laws No	Require HIV testing or disclosure for some permits No restrictions Data not available	Yes No

a. UNAIDS National Commitments and Policy Instrument, 2017 (see http://lawsandpolicies.unaids.org/). b. UNAIDS National Commitments and Policy Instrument, 2019 (see http://lawsandpolicies.unaids.org/). c. Burkina Faso. Penal Code 2019. Article 533-20; Burkina Faso. Loi no. 025-2018. Articles 533-20, 533-27, 533-28 (https://www.refworld.org/docid/3ae6b5cc0.html).

d. Burundi. Penal Code 2009. Article 538 and 548 (https://ihl-databases.icrc.org/applic/ihl/ihl-nat.nsf/0/ cb9d300d8db9fc37c125707300338af2/\$FILE/Code%20P%c3%a9nal%20du%20Burundi%20.pdf). e. Central African Republic. Penal Code. Article 90 (https://www.wipo.int/edocs/lexdocs/laws/fr/cf/ cf003fr.pdf).

f. Gabon. Penal Code, 2018. Article 402-1 (http://www.droit-afrique.com/uploads/Gabon-Code-2019penal.pdf).

g. Gambia. Criminal Code. Article 248 (https://www.wipo.int/edocs/lexdocs/laws/en/mu/mu008en. pdf).

h. Guinea. Penal Code. Articles 346 and 351 (https://www.refworld.org/docid/44a3eb9a4.html). i. Mali. Penal Code Articles 179 and 183 (https://wipolex.wipo.int/en/text/193676). j. Senegal. Penal Code. Article 323 (https://www.refworld.org/docid/49f5d8262.html). k. Sierra Leone. Sexual Offences Act. Article 17 (http://www.sierra-leone.org/Laws/2012-12.pdf).

I. Togo. Penal Code. Article 91 (https://www.wipo.int/edocs/lexdocs/laws/fr/tg/tg003fr.pdf). m. Mendos LR. State-sponsored homophobia 2019. 13th ed. Geneva: ILGA: 2019.

n. Chad. Penal Code 2017. Article 354 (https://www.droit-afrique.com/uploads/Tchad-Code-penal-2017. pdf).

o. Gabon. Penal Code. Chapter VII (https://www.wipo.int/edocs/lexdocs/laws/fr/ga/ga026fr.pdf). p. Gambia. Criminal Code Amendment of 2014. Article 144A (https://www.ilo.org/dyn/natlex/docs/ . ELECTRONIC/101060/121595/F-454549913/GMB101060.pdf).

q. Niger. Penal Code, 2003 (https://ihi-databases.icrc.org/applic/ihl/ihl-nat. nsf/0/3e747f82e6028e32c1257084002f7245/\$FILE/Niger%20-%20Criminal%20Code%202008%20fr. pdf).

r. Burundi. Loi nº97-019 du 7 août 1997 relative au contrôle des stupéfiants, des substances

psychotropes et des précurseurs et à l'extradition et à l'entraide judiciaire en matière de trafic des psychotropes et des precurseurs et à l'extradition et à l'entraide judiciaire en matiere de trafic des stupéfiants, des substances psychotropes et des précurseurs. Articles 101 and 102 (https://www.unodc. org/res/cld/document/cmr/loi-97-019_html/Loi_n_97-019.pdf). s. Equatorial Guinea. Decreto Ley 3/1.993 de fecha, 15 de septiembre, por el que se prohibe - la producción, la venta, el consumo y el tráfico ilícito de drogas en la República de Guinea Ecuatorial de marcía de Guinea.

(http://www.droit-afrique.com/upload/doc/guinee-equatoriale/GE-Decret-loi-1993-vente-production trafic-drogues-ESP.pdf).

L Gabon, Penal Code, Loi №21/63 du 31 Mai 1963. Article 208 (http://www.droit-afrique.com/upload/ doc/gabon/Gabon-Code-1963-penal.pdf).

u. Gambia. Drug Control Act (2003). Article 35 (http://www.dleag-gambia.org/en/article/drug-laws). v. Nigeria. National Drug Law Enforcement Agency Act. Section 19 (https://nigeria.tradeportal.org/ media/NDLEA%20Act.pdf).

w. UNAIDS National Commitments and Policy Instrument, 2018 (see http://lawsandpolicies.unaids org/)

x. Cameroon. Loi du 11 juillet 2014 portant régime de prévention, de protection et répression en matière de lutte contre le VIH et le SIDA (https://www.ilo.org/aids/legislation/WCMS_250391/lang--fr/ index.htm)

y. Chad. Loi N°019/PR/2007 du 15 Novembre 2007 portant lutte contre VIH/SIDA/IST et protection des Droits des Personnes Vivant avec le VIH/SIDA. Articles 10 and 21 (https://www.ilo.org/wcmsp5/groups/ public/---ed_protect/---protrav/---ilo_aids/documents/legaldocument/wcms_126793.pdf). z. Sexual Rights Initiative [database]. Sexual Rights Initiative; c2016 (http://sexualrightsdatabase.org/

map/21/Adult%20sex%20work). aa. Guinea-Bissau. Loi n° 5/2007 du 10 septembre 2007. Bulletin Officiel de la République de Guinée-

Bissau. The Republic of Guinea-Bissau (https://www.ilo.org/wcmsp5/groups/public/---ed_protect/--protrav/---ilo_aids/documents/legaldocument/wcms_126823.pdf).

ab. Guinea. Loi L/2005025/AN. Adoptant et promulguant la loi relative à la prévention, la prise en charge et le contrôle du VIH/sida, 2005 (http://www.ilo.org/aids/legislation/lang--en/index htm).

ac. Niger. Loi nº 2007-08 du 30 avril 2007, relative à la prévention, la prise en charge et au contrôle du Virus de l'Immunodéficience Humaine (VIH) (http://www.ilo.org/aids/legislation/lang--en/index.htm). ad. Cameron S, Bernard EJ. Advancing HIV justice 3: growing the global movement against HIV criminalisation. Amsterdam: HIV Justice Network; May 2019.

ae. Cameroon. Penal Code 2016. Article 260 (https://www.droit-afrique.com/uploads/Cameroun-Code-2016-penal1.pdf).

af. Cameroon. Loi 2007 on HIV. Articles 55 and 59 (https://www.ilo.org/wcmsp5/groups/public/---ed_ protect/---protrav/---ilo_aids/documents/legaldocument/wcms_126793.pdf). ag. Côte d'Ivoire. Loi du 11 juillet 2014 portant régime de prévention, de protection et répression en

matière de lutte contre le VIH et le SIDA (https://www.ilo.org/aids/legislation/WCMS_250391/lang--fr/ index.htm).

ah. Bernard EJ, Cameron S. Advancing HIV justice 2. Building momentum in global advocacy against HIV criminalisation. Brighton and Amsterdam: HIV Justice Network, GNP+; 2016 (https://www.scribd. com/doc/312008825/Advancing-HIV-Justice-2-Building-momentum-inglobal-advocacy-against-HIVcriminalisation).

ai. Nigeria. HIV Law of 2014 (https://www.ilo.org/wcmsp5/groups/public/---ed_protect/---protrav/--ilo_aids/documents/legaldocument/wcms_398045.pdf). aj. Still not welcome: HIV-related travel restrictions. Geneva: UNAIDS, UNDP; 2019 (https://www.unaids.

org/sites/default/files/media_asset/hiv-related-travel-restrictions-explainer_en.pdf). ak. Chad. HIV Law, 2007. Article 22 (https://www.ilo.org/wcmsp5/groups/public/---ed_protect/---protrav/---ilo_aids/documents/legaldocument/wcms_126793.pdf).

al. Chad. HIV Law, 2007 (https://www.ilo.org/wcmsp5/groups/public/---ed_protect/---protrav/---ilo_aids/ documents/legaldocument/wcms_126793.pdf).

am. Cabo Verde. Penal Code, 2004. Article 148 (https://www.wipo.int/edocs/lexdocs/laws/pt/cv/cv001pt. pdf). an. Chad. Penal Code, 2017. Articles 351, 335 and 336 (https://www.droit-afrique.com/uploads/Tchad-

Code-penal-2017.pdf).

ao. Equatorial Guinea. Penal Code. Article 452(bis) (https://acjr.org.za/resource-centre/penal-code-ofequatorial-guinea-1963/view).

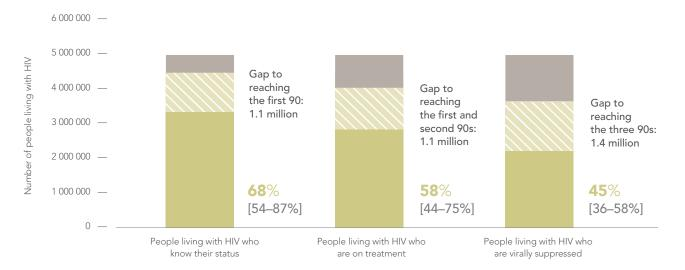
long-stay and require HIV testing or disclosure for some permits

Prohibit short- and/or long-stay and require HIV testing or disclosure for some permits

HIV testing and treatment

FIGURE 7.9

HIV testing and treatment cascade, western and central Africa, 2019



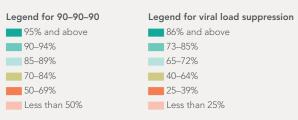
Source: UNAIDS special analysis, 2020 (see methods annex).



TABLE 7.3 90-90-90 country scorecard, western and central Africa, 2019

	livin	First 90: percentage of people living with HIV who know their status			Second 90: percentage of people who know their status who are on treatment			Third 90: percentage of people living with HIV on treatment who are virally suppressed			Viral load suppression: percentage of people living with HIV who are virally suppressed		
	All ages	Women (15 years and older)	Men (15 years and older)	All ages	Women (15 years and older)	Men (15 years and older)	All ages	Women (15 years and older)	Men (15 years and older)	All ages	Women (15 years and older)	Men (15 years and older)	
Western and central Africa	68	77	63	85	88	78	78	79	78	45	53	38	
Benin	72	86	56	91	91	88	73	73	73	48	58	36	
Burkina Faso	73	86	65	93	100	77							
Burundi	86	98	81	98	100	94							
Cabo Verde	-		94			91	53	53	53	50	54	45	
Cameroon	79	84	78	78	80	72							
Central African Republic	70	75	66	65	71	51							
Chad	65	72	69	89	96	77							
Congo	51	58	46	49	46	51							
Côte d'Ivoire	73	82	64	86	86	84	79	80	80	50	57	43	
Democratic Republic of the Congo	54	53	72	98	97	100							
Equatorial Guinea	69	79	61	52	65	30							
Gabon	88	91	86	58	58	60							
Gambia	42	51	32	68	72	52							
Ghana	58	70	44	77	77	75	68	68	68	31	37	22	
Guinea	57	62	49	99	100	94							
Guinea-Bissau	54	63	47	75	87	46							
Liberia	58	71	46	57	60	46							
Mali	43	47	43	85	89	75							
Mauritania	78	66	96	73	93	58							
Niger	66	76	58	93	95	87	73	74	72	44	53	36	
Nigeria	73	86	63	89	93	80							
Sao Tome and Principe													
Senegal	71	89	54	98	100	94	81	84	80	57	75	41	
Sierra Leone	48	64	37	88	90	82							
Тодо	73	82	65	88	92	77							



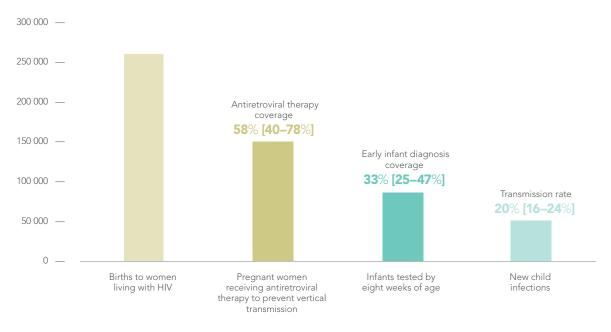


Source: UNAIDS special analysis, 2020 (see methods annex).

People-centred services

FIGURE 7.10

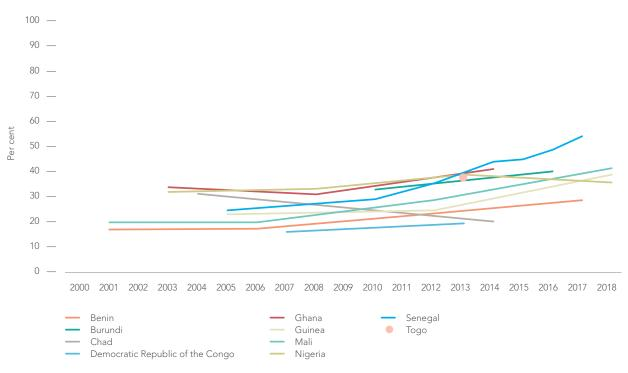
Services for pregnant women living with HIV, early infant diagnosis, number of new vertical infections and transmission rate, western and central Africa, 2019



Source: UNAIDS epidemiological estimates, 2020 (see https://aidsinfo.unaids.org/); Global AIDS Monitoring, 2020 (see https://aidsinfo.unaids.org/).

FIGURE 7.11

Women aged 15 to 49 years who have their demand for family planning satisfied by modern methods, countries with available data, western and central Africa, 2001–2018



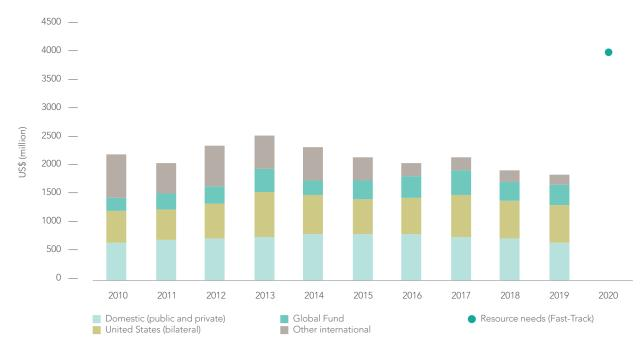
Source: Population-based surveys, 2001–2018.

Investing to end AIDS

The resources available for HIV responses in western and central Africa in 2019 were only 46% of the 2020 target. HIV financing in the region peaked in 2013, with funding from all sources declining by 14% between 2015 and 2019 (all trends measured in constant 2016 US dollars to control for inflation). The sources of funding for HIV responses in the region have been domestic spending (36% in 2019), United States Government bilateral contributions (35% in 2019) and the Global Fund to Fight AIDS, Tuberculosis and Malaria (20% in 2019). United States Government bilateral contributions and Global Fund financing have increased by 20% and 55%, respectively, between 2010 to 2019, while domestic resources decreased by 1% and other international contributions decreased by 77% over the same period. All funding sources experienced declines between 2018 and 2019, except for the Global Fund, which increased by 10% after having decreased disbursements in the region by 23% from 2017 to 2018 due to grant management cycles.

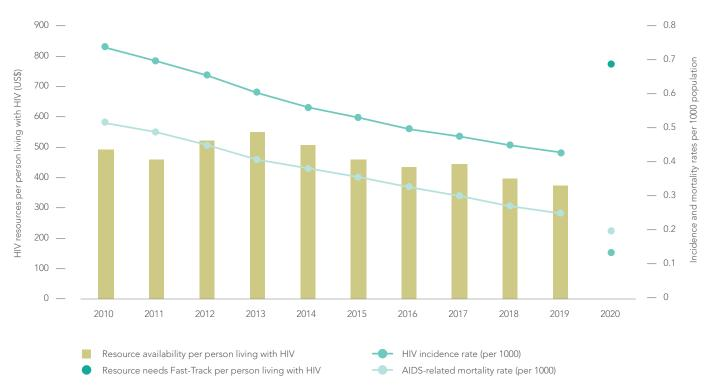
FIGURE 7.12

Resource availability for HIV by source, 2010–2019, and estimated Fast-Track resource needs in 2020, western and central Africa



Source: UNAIDS financial estimates, 2020 (see http://hivfinancial.unaids.org/hivfinancialdashboards.html).

FIGURE 7.13



Total HIV resource availability per person living with HIV, HIV incidence and AIDS-related mortality rates in low- and middle-income countries in western and central Africa, 2010–2019 and 2020 target

Source UNAIDS financial estimates, 2020 (see http://hivfinancial.unaids.org/hivfinancialdashboards.html). Note: Resource availability per person living with HIV and resource needs are in constant 2016 US dollars

ASIA AND THE PACIFIC

DATA POINTS

A 12% DECLINE

IN NEW HIV INFECTIONS IN THE REGION OBSCURES INCREASES IN SOME COUNTRIES

GAY MEN AND OTHER MEN WHO HAVE SEX WITH MEN ACCOUNT FOR

44% OF NEW INFECTIONS

3 QUARTERS

OF PEOPLE LIVING WITH HIV IN THE REGION KNOW THEIR HIV STATUS.

GREATER ACCESS TO HIV TREATMENT HAS

REDUCED AIDS-RELATED DEATHS BY 29%

SINCE 2010

5 COUNTRIES

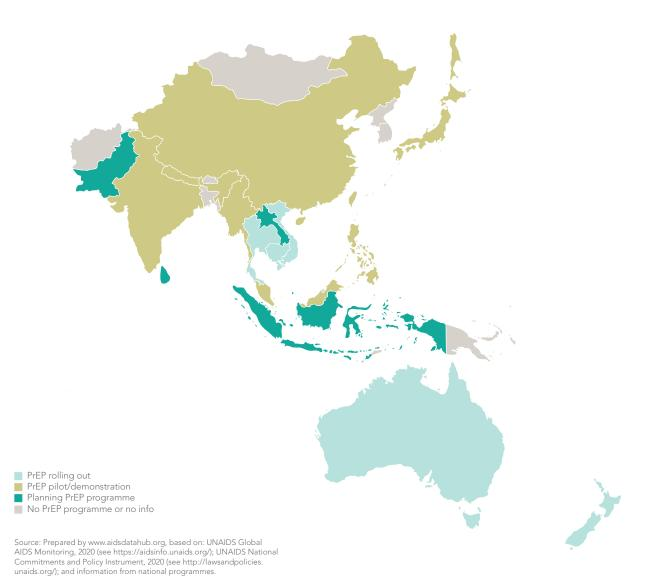
HAVE PREP PROGRAMMES ROLLING OUT NATIONALLY, AND 7 HAVE PILOT OR DEMONSTRATION PROJECTS IV infections in Asia and the Pacific have declined slightly, with reductions in Cambodia, Myanmar, Thailand and Viet Nam offset by sharp increases in Pakistan and the Philippines. Key populations and their partners accounted for an estimated 98% of new HIV infections, and more than one quarter of new HIV infections were among young people (aged 15 to 24 years). Rising numbers of new infections among gay men and other men who have sex with men are a major concern. An overall slowing in reductions in new HIV infections coincides with a decline in political and programmatic commitment, alongside punitive laws and policies and rising stigma and discrimination that block effective AIDS responses.

Key populations are insufficiently served by HIV prevention programmes. Some progress has been made in introducing innovative prevention tools, such as pre-exposure prophylaxis (PrEP). A small minority of countries have both high coverage of needle–syringe programmes and moderate coverage of opioid substitution therapy. Evidence indicates increased use of methamphetamine drugs linked to HIV transmission, and there is a need for innovative harm reduction services that respond to changing patterns in drug use. Civil society organizations are widely involved in HIV prevention programmes, but these community-led services are not available at sufficient scale.

The 29% reduction in AIDS-related deaths since 2010 speaks to successful testing and treatment programmes in several countries. Australia, Cambodia and Thailand have achieved the 90–90–90 targets, but AIDS-related mortality rates are rising in Afghanistan, Pakistan and the Philippines. Late diagnosis and poor adherence to treatment are missed opportunities to prevent onward transmission and AIDS-related deaths. About half of key populations living with HIV are not aware of their HIV status, but assisted testing and self-testing could increase the rates of HIV diagnosis.

FIGURE 8.1

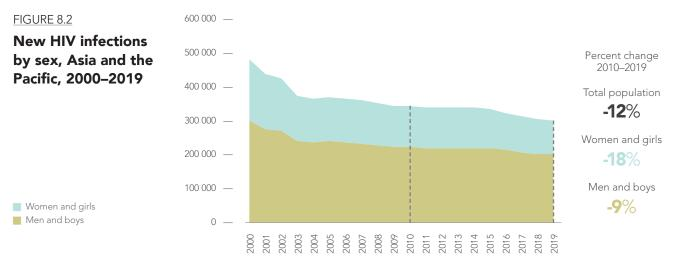
Status of PrEP availability in Asia and the Pacific, 2019



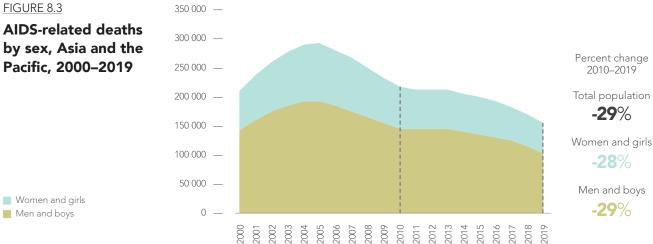
PrEP is an additional prevention choice for people at substantial risk of HIV infection. Outstanding examples have been set by Australia, Cambodia, New Zealand, Thailand and Viet Nam, with PrEP rolling out and PrEP provision increasing. The

population-level prevention benefits of PrEP, however, have not yet been realized in most countries of the region because its availability and accessibility is still limited.

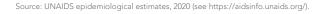
State of the epidemic

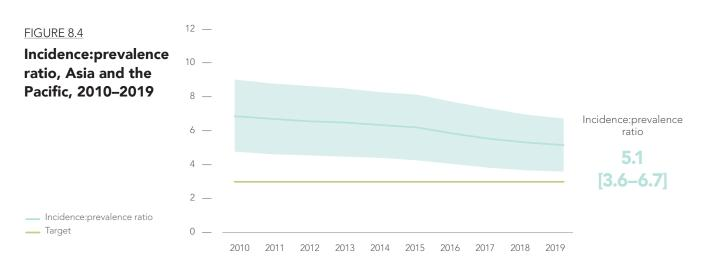






Men and boys

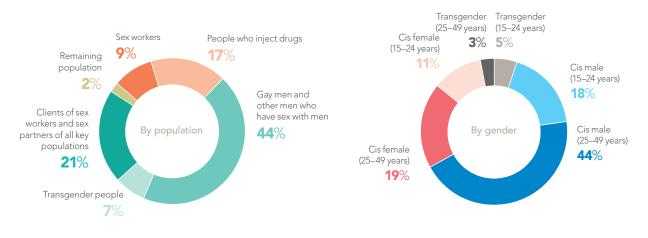




Source: UNAIDS epidemiological estimates, 2020 (see https://aidsinfo.unaids.org/).

FIGURE 8.5

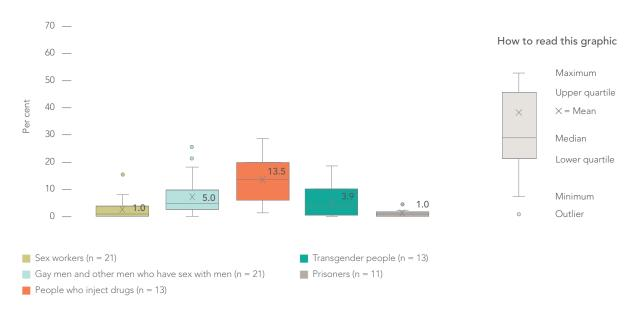
Distribution of new HIV infections by population (aged 15–49 years), Asia and the Pacific, 2019



Source: UNAIDS special analysis, 2020 (see methods annex).



HIV prevalence among key populations, Asia and the Pacific, 2015–2019



Source: UNAIDS Global AIDS Monitoring, 2020 (see https://aidsinfo.unaids.org/). Note: (n = number of countries responding).

TABLE 8.1

Estimated size of key populations, Asia and the Pacific, 2018–2019

	National adult population (15+), 2018	National adult population (15+), 2019	Sex workers	Sex workers as percentage of adult population (15+)	Gay men and other men who have sex with men	Gay men and other men who have sex with men as percentage of adult population (15+)	People who inject drugs	People who inject drugs as percentage of adult population (15+)	Transgender people	Transgender people as percentage of adult population (15+)	Prisoners	Prisoners as percentage of adult population (15+)
Afghanistan	20 700 000	21 400 000										
Cambodia	11 600 000	11 700 000										
Lao People's Democratic Republic	4 720 000	4 810 000										
Malaysia	24 300 000	24 700 000	37 000	0.15%			75 000	0.31%				
Mongolia	2 220 000	2 290 000										
Nepal	19 500 000	20 100 000									22 000	0.11%
New Zealand	3 770 000	3 870 000					15 000	0.39%			10 000	0.26%
Papua New Guinea	5 600 000	5 800 000	48 000	0.84%		0.63%						
Philippines	73 300 000	75 400 000	210 000	0.28%	830 000	1.10%			190 000	0.25%		
Singapore	3 490 000	3 480 000									11 000	0.32%
Sri Lanka	16 100 000	16 200 000	30 000	0.19%	74 000	0.46%	2700	0.02%	2200	0.01%		
Thailand	57 300 000	57 800 000									370 000	0.64%
Viet Nam	73 000 000	73 800 000										

National population size estimate

Local population size estimate

Insufficient data

No data

Sources: UNAIDS Global AIDS Monitoring, 2020 (see https://aidsinfo.unaids.org/); Spectrum Demproj module, 2020. Note 1: Estimates shown are government-provided estimates reported in 2018–2019. Additional and alternative estimates may be available from different sources, including the Key Populations Atlas (https://kpatlas.unaids.org/), academic publications or institutional documents. Note 2: The regions covered by the local population size estimates are as follows: Afghanistan Gay men and other men who have sex with men: Herat, Kabul, Kandahar, Kunduz, Mazar and Zaranj Mongolia Sex workers: Darkhan, Dornod, Khuvsgul and Ulaanbaatar Gay men and other men who have sex with men: Darkhan, Dornod, Orkhon and Ulaanbaatar



Stigma and discrimination and violence

FIGURE 8.7

Percentage of people aged 15 to 49 years who would not purchase vegetables from a shopkeeper living with HIV, countries with available data, Asia and the Pacific, 2014–2018

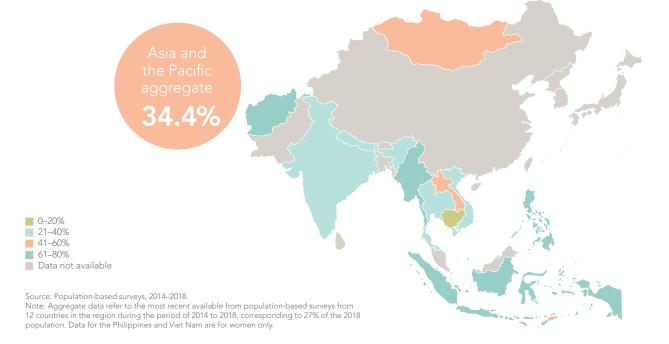
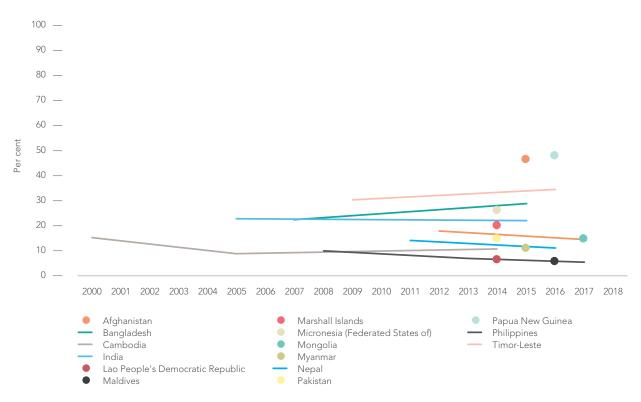


FIGURE 8.8

Ever-married or partnered women aged 15 to 49 years who experienced physical and/ or sexual violence by an intimate partner in the past 12 months, countries with available data, Asia and the Pacific, 2000–2018



Laws and policies

TABLE 8.2

Laws and policies scorecard, Asia and the Pacific, 2019

	Criminalization of transgender people	Criminalization of sex work	Criminalization of same-sex sexual acts	Drug use or possession for personal use an offence	Parental consent for adolescents to access HIV testing	Spousal consent for married women to access sexual and reproductive health services
Afghanistan	а	а	f	а	а	b
Australia		р	f			
Bangladesh	а	с	а	а	а	а
Bhutan	_	q	f			
Brunei Darussalam	_	r	f		а	а
Cambodia	a	S	а	а	am	а
China	a	а	а	а	а	а
Cook Islands						
Democratic People's Republic of Korea		t	f			
Fiji	b	u	f	b	b	b
India	a	а	а	а	а	а
Indonesia			f		i	i
Japan		V	f			
Kiribati	а	d	g	а	а	а
Lao People's Democratic Republic	b	w	f	h	b	b
Malaysia	b	е	f	а	а	а
Maldives		×	f			
Marshall Islands	b	У	f		b	b
Micronesia (Federated States of)	b	z	f	b	b	b
Mongolia	а	а	а	а	а	а
	Criminalized and/or prosecuted Neither criminalized nor prosecuted Data not available	Any criminalization or punitive regulation of sex work t subject to punitive regulations or is not criminalized lssue is determined/differs at the subnational level Data not available	Death penalty mprisonment (14 years) life, up to 14 years) or no penalty specified Data not available	Compulsory detention for drug offences	Yes, for adolescents younger than 18 Yes, for adolescents younger than 14 or 16 Yes, for adolescents younger than 12 No Data not available	Yes No Data not available
Li	aws penalizing same-sex se r	exual acts have been decri	minalized or ic legislation	Posse use c or reg Possessic consump	ession of drugs for persona or consumption are not pur gulations on of drugs for personal use tion is specified as a non-c	iished by laws e or drug use or
L		exual acts have been decri never existed, or no specifi Possession of	minalized or	use c or reg Possessic consump pecified	or consumption are not pur gulations	e or drug use or

as a criminal offence or drug use or consumption is a specific offence in law

Laws criminalizing the transmission of, non-disclosure of or exposure to HIV	Laws or policies restricting the entry, stay and residence of people living with HIV (o)	Mandatory HIV testing for marriage, work or residence permits or for certain groups
а		а
		2
а		а
ak		а
а		а
а		a
m		
а		а
al		
а		а
b		b
а		a
d		a
n		b
b		b
а		а
Yes Yes No, but prosecutions exist based on general criminal laws No Enter I and The No Enter I and The No Enter I and The I a	Require HIV testing or disclosure for some permits No restrictions Data not available	Yes No Data not available
Deport, prohibit short- and -stay and require HIV testing disclosure for some perm	or Prohibit sho	rt- and/or long-stay and require or disclosure for some permits

long

Sources

a. UNAIDS National Commitments and Policy Instrument, 2019 (see http://lawsandpolicies.unaids.org/). b. UNAIDS National Commitments and Policy Instrument, 2017 (see http://lawsandpolicies.unaids.org/). c. Bangladesh. Penal Code. Section 290. d. Kiribati. Penal Code. Article 167.

e. Malaysia. Penal Code. Article 372A and 373 (http://www.agc.gov.my/agcportal/uploads/files/ Publications/LOM/EN/Penal%20Code%20%5BAct%20574%5D2.pdf).

F. Mendos LR. State-sponsored homophobia 2019, 13th ed. Geneva: ILGA: 2019. g. Kiribati. Penal Code [Cap 67]. Revised Edition 1977. Section 153, 154 and 155 (https://www. ilo.org/dyn/natlex/natlex4.detail?p_lang=en&p_isn=70701&p_country=KIR&p_count=62&p_

classification=01&p_classcount=21). h. Lao People's Democratic Republic. Penal Law. Article 146.

i. UNAIDS National Commitments and Policy Instrument, 2018 (see http://lawsandpolicies.unaids.org/). j. Cameron S, Bernard EJ. Advancing HIV justice 3: growing the global movement against HIV

Cambrid S, Berlard EJ, Advancing HV jusice S, growing the global movement against HV criminalisation. Amsterdam: HIV Justice Network; May 2019.
 k. Viet Nam. Law on HIV/AIDS Prevention and Control (https://www.ilo.org/wcmsp5/groups/public/---ed_protect/---protrav/---ilo_aids/documents/legaldocument/wcms_113364.pdf).
 I. Nepal. The National Penal Code Act 2017. Article 105 (http://www.molipa.gov.np/en/wp-content/uploads/2018/12/Penal-Code-English-Revised-1.pdf).

m. Fiji. HIV/AIDS (Amendment) Decree 2011 (http://www.health.gov.fj/wp-content/uploads/2014/09/10_ HIV-AIDS-Amendment-Decree-20111.pdf).

n. Marshall Islands. Communicable Diseases Prevention and Control Act, 1988. S 1511 (http://rmiparliament.org/cms/images/LEGISLATION/PRINCIPAL/1988/1988-0028/ CommunicableDiseasesPreventionandControlAct1988_1.pdf).

Still not welcome: HIV-related travel restrictions. Geneva: UNAIDS, UNDP; 2019 (https://www.unaids. org/sites/default/files/media_asset/hiv-related-travel-restrictions-explainer_en.pdf).
 p. South Australia. Summary Offence Act 1953. Section 25; Victoria. Sex Work Act 1994. Section 13; New South Wales. Summary Offence Act 1988. Section 19; Western Australia. Prostitution Act 2000, s25.

q. Bhutan. Penal Code, 2004. Chapter 26, articles 373–377 (https://www.wipo.int/edocs/lexdocs/laws/en/bt/bt019en.pdf).

r. Brunei Darussalam. Penal Code 1951 (2016 edition). Prostitution, S 26/2012, section 294A (https://www. ilo.org/dyn/natlex/docs/ELECTRONIC/78238/83493/F1602044948/BRN78238%202016%20Edition.pdf). s. Cambodia. Penal Code 2010. Articles 284, 291, 298 (https://www.unodc.org/res/cld/document/khm/ criminal_code_of_the_kingdom_of_cambodia_html/Cambodia_Criminal-Code-of-the-Kingdom-of-Cambodia-30-Nov-2009-Eng.pdf).

Lo Democratic People's Republic of Korea. Criminal Law. Article 261 (Prostitution) (https://www.hrnk. org/uploads/pdfs/The%20Criminal%20Law%20of%20the%20Democratic%20Republic%20of%20 Korea_2009_%20(1).pdf).

u. Fiji. Crimes Decree 2009. Section 231 (https://www.steptoe.com/images/content/2/3/v1/2393/3984.pdf). am. Cambodia. Law on the Prevention and Control of HIV/AIDS. Article 19 (https://www.aidsdatahub. $org/sites/default/files/documents/Cambodia_Law_on_the_Prevention_and_Control_of_HIV_AIDS.pdf.$ pdf).

TABLE 8.2 contd.

Laws and policies scorecard

	Criminalization of transgender people	Criminalization of sex work	Criminalization of same-sex sexual acts	Drug use or possession for personal use an	offence	Parental consent for adolescents to access HIV testing	Spousal consent for married women to access sexual and reproductive health services
Myanmar	а	а	а	а			а
Nauru	b	аа	f	b			b
Nepal	а	а	а	а		а	а
New Zealand	а	а	а	а		а	а
Niue	b		b	b		b	b
Pakistan	а	а	а	а		а	b
Palau	b	ab	f			b	b
Papua New Guinea	а	а	а	а		а	b
Philippines	а	ас	f			а	а
Republic of Korea	а	а	а	а		а	а
Samoa	b	ad	f	b		i	i
Singapore	а	а	а	а		а	а
Solomon Islands	_	ае	f				
Sri Lanka	b	af	f			i	i
Thailand	_	ag	f			i	i
Timor-Leste			f				
Tonga	b	ah	f	b		а	b
Tuvalu	b	ai	f			b	b
Vanuatu	b	aj	f	b		b	b
Viet Nam	а	а	а	а		а	а
	Criminalized and/or prosecuted Neither criminalized nor prosecuted Data not available	Any criminalization or punitive regulation of sex work Sex work is not subject to punitive regulations or is not criminalized Issue is determined/differs at the subnational level Data not available	Death penalty Death	Compulsory detention for drug offences	Data not available	Yes, for adolescents younger than 18 Yes, for adolescents younger than 14 or 16 Yes, for adolescents younger than 12 No	Yes No
Ŀ	aws penalizing same-sex se r	xual acts have been decrii ever existed, or no specifi Possession of a	minalized or	pecified umption	use or or reg Possessior	ssion of drugs for persona consumption are not pun ulations n of drugs for personal use ion is specified as a non-ci	ished by laws e or drug use or

Laws criminalizing the transmission of, non-disclosure of or exposure to HIV	Laws or policies restricting the entry, stay and residence of people living with HIV (o)	Mandatory HIV testing for marriage, work or residence permits or for certain groups
а		а
b		b
l. I		а
		а
b		b
a		a
b		b
a		a
a		a
a		i
a		a
		a
b		i
b		b
b		b
b		b
k		а
Yes No, but prosecutions exist based on general criminal laws No E	Require HIV testing or disdosure for some permits No restrictions Data not available	Yes No
Deport, prohibit short- and long-stay and require HIV testing disclosure for some perm	or Prohibit short	- and/or long-stay and require r disclosure for some permits

v. Japan. Anti-Prostitution Law (1956).

 w. Lao People's Democratic Republic. Penal Code, 2018.
 x. Maldives. Penal Code 2014. Sections 615, 620 and 621 (https://www.law.upenn.edu/live/files/4203maldives-penal-code-2014).

manuves-perial-code-zu14). y. Marshall Islands. Criminal Code 2011. Article 251 (http://rmiparliament.org/cms/images/ LEGISLATION/PRINCIPAL/2011/2011-0059/CriminalCode2011_1.pdf). z. Federated States of Micronesia. Chuuk State Code. Title 12, chapter 28 (http://fsmlaw.org/chuuk/ code/title12/T12_CH28.htm).

code/title12/T12_CH28.htm). aa. Nauru. Crimes Act 2016. Section 107 (https://tbinternet.ohchr.org/Treaties/CEDAW/Shared%20 Documents/NRU/INT_CEDAW_ARL_NRU_28029_E.pdf). ab. Palau. Code of Palau. Anti-Prostitution Act. Chapter 36 (https://www.legal-tools.org/doc/1c32a2/pdf/). ac. Philippines. Revised Penal Code. Article 202 (https://www.un.org/Depts/los/ LEGISLATIONANDTREATIES/PDFFILES/PHL_revised_penal_code.pdf). ad. Samoa. Crimes Act 2013. Sections 72 and 73 (https://www.ilo.org/dyn/natlex/natlex4.detail?p_ lang=en&p_isn=93579&p_country=WSM&p_classification=01.04). ae. Solomon Islands. Penal Code. Section 153 (http://www.paclii.org/sb/legis/consol_act/pc66/). af. Sri Lanka. The Vagrants Ordinance (http://hrlibrary.umn.edu/research/srilanka/statutes/Vagrants_ Ordinance.pdf). Ordinance.pdf).

ag. Thailande, Parking and Suppression of Prostitution Act B.E. 2539 (1996). Section 5 (https://www.ilo. org/dyn/natlex/docs/WEBTEXT/46403/65063/E96THA01.htm).

ah. Tonga. Criminal Offences Act. Section 81(4) (https://www.ilo.org/dyn/natlex/docs/ ELECTRONIC/73337/95725/F665862081/TON73337.pdf).

ai. Tuvalu. Penal Code. Sections 145 and 146 (http://tuvalu-legislation.tv/cms/images/LEGISLATION/ PRINCIPAL/1965/1965-0007/PenalCode_1.pdf).

aj. Vanuatu. Penal Code. Section 148 (https://www.ilo.org/dyn/natlex/docs/ELECTRONIC/88512/101229/ F1616956608/VUT88512.pdf).

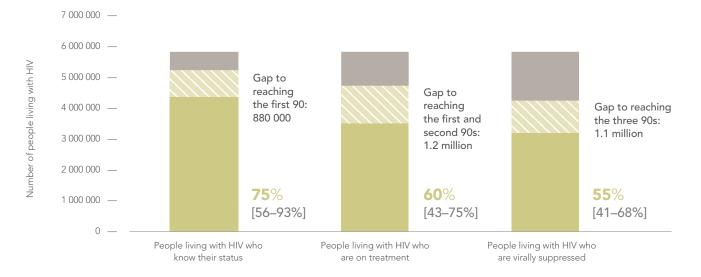
Ak. Brunei Darussalam. Infectious Diseases Act. Section 24 (http://www.agc.gov.bn/AGC%20Images/ LAWS/ACT_PDF/Cap204.pdf).

al. Indonesia. Regional Regulation of Papua Province, No. 8, 2010 on the Prevention and Control of HIV and AIDS. Article 15; Indonesia. Regional Regulation of West Kalimantan Province Number 2 of 2009 about Prevention and Management of HIV and AIDS in West Kalimantan Province. Articles 20 and 45 (1).

HIV testing and treatment

FIGURE 8.9

HIV testing and treatment cascade, Asia and the Pacific, 2019



Source: UNAIDS special analysis, 2020 (see methods annex).



FIGURE 8.10

Trends in change in CD4 level among people newly diagnosed with HIV, Asia and the Pacific, 2017–2019

Afghanistan 2017 46% Australia 2019 46% Brunei Darussalan 2018 60% Cambodia 2017 53% Cambodia 2017 33% 2017 33% Not improved? 2018 33% Not improved? 2017 33% Not improved? 2018 33% Not improved? 2019 33% Not improved? 2017 36% Not improved? 2018 30% 33% 2019 30% Not improved? 2017 36% Not improved? 2018 30% 33% 2019 30% 33% 2017 30% 33% 2018 30% <th></th> <th></th> <th>Proportion of newly diagnosed people</th> <th></th> <th></th>			Proportion of newly diagnosed people		
2019 4135 Australia 2019 603 Brunei Darussalan 2018 603 2017 503 CC + 200-330 2018 303 303 10dia 2017 303 2018 303 303 10domesia 2013 303 10domesia 2013 303 2018 303 303 10domesia 2017 503 2018 3017 503 2019 3017 503 2017 503 504 2017 503 504 2017 503 504 2017 503 504 2017 503 504 2017 503 504 2017 503 5040		2017		46%	Initial CD4 level
Austral 2019 2009 2014 Brunel Dorusalian 2017 3938 1000 Cambodia 2017 3938 1000 China 2017 3938 1000 China 2018 3358 1000 2018 3018 3018 1000 2018 3017 3038 1000 2018 3017 3038 1000 Democratic Republic 2017 3038 1000 2018 3017 3038 1000 Democratic Republic 2017 3038 1000 2018 3017 3038 1000 2019 3038 4073 1000 2017 3038 4073 1000 3017 3038 4073 1000 3017 3038 4073 1000 3017 3038 4073 1000 3017 3038 4073 1000 3017 3038 4	Argnanistan	2019		41%	
Brunel Darusalam 2018 978 Cambodia 2017 5156 2017 298 China 2018 3856 2017 3958 China 2018 3856 2017 3958 1ndia 2019 3956 2019 2057 3956 Lao People's 2017 4958 2017 4958 3956 Democratic Republic 2019 3956 2017 4958 3956 Malaysia 2018 4079 2017 4558 3017 Malaysia 2018 4079 2017 4558 3017 Malaysia 2018 4079 2017 4558 3056 Malaysia 2018 4079 2017 4558 3056 Mongelia 2017 4558 2017 4558 3056 2017 4558 3056	Australia	2019		60%	
Cambodia 2017 5158 2017 2958 2017 2958 2017 2958 2019 2958 2019 2958 2019 2958 2019 2958 2019 2958 2019 2958 2019 2958 2019 2958 2019 2958 2019 2958 2019 2958 2019 2958 2019 2958 2019 2958 2019 2958 2019 2958 2017 4558 2017 4558 2019 3858 2017 4558 2017 4558 2017 4558 2019 3858 2019 3858 2019 3858 2019 3858 2019 3858 2017 4558	Brunei Darussalam	2018		87%	
2019 72% 2017 39% 2019 39% 2019 39% 2019 35% 2019 35% 2019 35% 2017 35% 2018 36% 2019 20% 2018 36% 2019 20% Loo People's 2017 2019 20% 2019 20% 2019 20% 2019 20% 2017 50% 2019 36% 2019 36% 2019 36% 2019 36% 2019 36% 2019 36% 2019 36% 2019 36% 2019 36% 2019 36% 2017 46% 2018 20% 2019 36% 2019 36% 2019 36%	Cambadia	2017		51%	Progress over time
2017 39% China 2019 39% 2017 39% 1ndia 2017 39% 2018 39% 2019 39% 1ndia 2018 39% 2019 2037 39% 1ndia 2018 39% 2019 205 50% 2019 205 50% 2019 205 50% 2017 45% 50% 2017 45% 50% 2017 45% 50% 2017 45% 50% 2017 45% 50% 2017 45% 50% 2017 33% 60% 2017 33% 60% 2017 33% 50% 2017 46% 50% 2017 46% 50% 2018 2018 20% 2017 66% 50% 2018 20% 20% 2019 30% 50% 20	Cambodia	2019		72%	
China 2018 38% 2019 35% 2017 35% 2018 36% 2019 36% 2018 36% 2019 20% 2019 20% 2018 36% 2019 20% Lab People's 2017 2017 46% 2018 47% 2017 46% 2017 46% 2017 46% 2017 46% 2017 46% 2019 36% 2017 46% 2017 46% 2019 36% 2019 36% 2017 46% 2018 2018 2019 36% 2019 36% 2019 36% 2019 36% 2019 36% 2019 36% 2019 36% 2019 </td <td></td> <td>2017</td> <td></td> <td>39%</td> <td></td>		2017		39%	
India 2017 355 2018 388 10donesia 2018 2019 2016 2017 2017 2017 2018 2017 2017 2017 455 2019 000 2017 455 2019 000 2017 455 2019 386 2019 386 2019 386 2019 386 2019 386 2019 386 2019 386 2019 386 2019 386 2019 386 2019 386 2019 386 2019 386 2019 386 2019 386 2017 388 2019 386 2017 388 2017 388 2018 387 2019 </td <td>China</td> <td>2018</td> <td></td> <td>38%</td> <td>_</td>	China	2018		38%	_
India 2017 388 2018 388 2019 2018 2019 2018 2019 2018 2019 2016 2019 2016 2019 2016 Democratic Republic 2017 5056 2019 418 2019 418 2019 418 2019 418 2019 418 2019 418 2019 418 2019 418 2019 418 2019 418 2019 418 2019 418 2019 418 2019 418 2019 418 2019 418 2019 418 2019 418 2019 418 2017 418 2019 418 2017 418 2018 418		2019		35%	a Proportion of initial CD4
India 2018 38% 2018 19% Indonesia 2019 Lao People's 2017 2017 50% Democratic Republic 2019 2017 45% 2017 45% 2017 45% 2017 45% 2017 45% 2017 45% 2017 45% 2018 47% 2019 33% 2019 33% 2019 33% 2019 33% 2019 33% 2019 33% 2019 33% 2019 33% 2019 33% 2019 33% 2019 33% 2019 33% 2019 33% 2019 33% 2019 33% 2019 203% 2019 203% 2019 203% 2019 23% 2017 33% <tr< td=""><td></td><td>2017</td><td></td><td>35%</td><td></td></tr<>		2017		35%	
2018 19% 2119 2018 2119 2018 2119 2018 2119 2018 2119 2018 2017 50% 2017 405% 2017 405% 2017 405% 2017 405% 2019 38% 2017 405% 2017 405% 2017 32% 2019 38% 2017 32% 2019 38% 2017 32% 2018 34% 2019 36% 2017 32% 2018 34% 2019 36% 2017 36% 2018 2017 2018 2017 2018 2017 2018 2018 2019 30% 2019 30% 2019 30% 2017 38	India	2018		38%	HIV is less than 50% in latest
2019 2019 2016 Lao People's 2017 50% Democratic Republic 2017 45% 2017 45% 10% 2018 47% 10% 2019 38% 2017 2019 38% 2017 2011 38% 2017 2012 38% 2018 2013 32% 2017 2014 38% 2017 2017 32% 2018 2017 32% 2018 2019 36% 2017 2019 36% 2017 2019 36% 2019 2019 36% 2018 2019 2018 2018 2019 2018 2019 2019 2018 2019 2019 2017 28% 2019 2017 38% 2019 36% 51% 2017 38% 21% <		2018		19%	a decline from baseline year
Lao People's 2017 Democratic Republic 2019 2017 Malaysia 2018 2019 2017 2018 2019 2019 2018 2019 2019 2018 2019 2018 2019 2018 2019 2018 2019 2018 2019 2018 2019 2018 2019 2018 2019 2018 2019 2018 2019 2018 2019 2018 2019 2017 2018 2019 2018 2019 2017 2018 2019 2017 2018 2019 2018 2019 2018 2019 2017 2018 2019 2018 2019 2017 2018 2019 2017 2018 2019 2018 2019 2017 2018 2019 2018 2019 2018 2019 2018 2019 2018 2019 2018 2019 2017 2018 2019 2018 2019 2018 2019 2018 2019 2018 2019 2018 2019 2018 2019 2018 2019 2018 2019 2018 2019 2018 2019 2018 2019 2018 2019 2018 2019 2018 2019 2017 2018 2019 2018 2019 2018 2019 2018 2019 2018 2019 2018 2019 2018 2019 2018 2019 2017 2018 2019 2018 2019 2017 2018 2019 2018 2019 2017 2018 2019 2019 2018 2019 2019 2017 2018 2019 2018 2019 2017 2018 2019 2018 2019 2019 2018 2019 2019 2018 2019 2019 2018 2019 2019 2018 2019 2019 2018 2019 2018 2019 2019 2018 2019 2019 2018 2019 2018 2019 2019 2018 2019 2018 2019 2018 2019 2018 2019 2018 2019 2018 2019 2018 2019 2018 2019 2018 2019 2018 2019 2018 2019 2018 2019 2018 2019 2018 2018 2018 2018 2019 2018 2019 2018 2019 2018 2018 2018 2018 2018 2018 2018 2019 2018 2019 2018 2018 2019 2018 2019 2018 2019 2018 2019 2018 2019 2018 2019 2018 2019 2018 2018 2018 2018 2018 2019 2018 2018 2019 2018	Indonesia	2019		20%	b Proportion of initial CD4
Demodratic Republic 2019 n/a 2017 45% 2019 38% 2019 38% 2019 38% 2017 32% Mongolia 2017 2017 32% Mongolia 2017 2017 46% 2019 56% 2017 46% 2019 56% 2019 56% 2019 56% 2019 36% 2019 36% 2019 36% 2019 36% 2019 36% 2019 36% 2019 36% 2019 30% 2017 66% 2018 24% 2019 30% 2019 30% 2019 30% 2019 45% 2019 45% 2019 46% 2019 46%	Lao People's	2017		50%	people newly diagnosed
L017 43% Malaysia 2018 2019 38% 2017 32% 2017 32% 2017 32% 2017 36% 2017 36% 2017 36% 2017 36% 2017 36% 2017 36% 2017 36% 2019 36% 2019 36% 2019 36% 2019 36% 2019 36% 2019 36% 2019 36% 2019 36% 2018 70% 2019 30% 2019 30% 2019 30% 2019 30% 2019 37% 2019 37% 2017 38% 2018 36% 2019 37% 2017 35% 2018 31% 2019 37% 2017 35%	Democratic Republic	2019		n/a	latest available year. This is
Miniagyai 2019 38% 2017 38% 2017 38% 2017 32% 2017 55% 2017 46% 2017 46% 2017 46% 2019 36% 2017 46% 2019 36% 2019 36% 2019 36% 2019 36% 2011 66% 2012 36% 2013 36% 2014 36% 2015 36% 2016 36% 2017 36% 2018 2018 2019 30% 2019 30% 2019 37% 2019 37% 2019 37% 2017 38% 2018 36% 2019 37% 2017 38% 2018 31% 2019 37% 2017 37% 2017 <		2017		45%	
2019 388 2017 328 2019 568 2017 468 2019 568 2017 468 2019 368 2017 468 2019 368 2017 468 2019 368 2019 368 2019 368 2019 368 2019 368 2017 668 2018 2018 2017 2017 2018 2018 2019 308 2019 308 2019 2017 2017 285 2019 2017 2017 285 2019 468 2017 558 Singapore 2017 2017 558 2019 468 2019 2017 2017 2756 2018 2017	Malaysia	2018		47%	
Mongolia 2017 32% Korea and Viet Nam. 2019 56% Source: UNADS Global ADS Monitoring, 2020 (see https://adsinfo.unaids.org). Source: UNADS Global ADS Monitoring, 2020 (see https://adsinfo.unaids.org). Myanmar 2018 34% 2017 66% 2018 70% 2018 2018 2019 30% 2019 30% 2018 2018 2019 30% 2019 30% 2019 30% 2017 208 2019 30% 2019 30% 2019 30% 2019 2017 2017 28% 2019 2018 2019 38% 2019 47% 2017 55% Singapore 2017 2017 55% Singapore 2017 2017 55% Singapore 2017 2019 46%		2019		38%	available for Australia, Brunei
2019 36% 2017 46% Myanmar 2018 2019 36% 2019 36% 2019 36% 2019 36% 2018 24% 2019 30% 2018 24% 2019 30% 2019 30% 2019 30% 2019 208 2019 30% 2019 30% 2019 30% 2019 30% 2019 30% 2019 30% 2019 30% 2017 28% 2019 30% 2019 30% 2019 30% 2017 38% 2019 47% 2017 55% Singapore 51% 2019 46% 2017 27% 46% 2017 2019 46% 2019 27% 2019 27% 2019 28%		2017		32%	
2017 46% aidsinfo.unaids.org/). Myanmar 2018 34% 2019 36% 2017 66% 2018 70% 2019 30% 2019 30% 2019 30% 2019 30% 2019 30% 2019 30% 2019 208 2019 208 2019 208 2019 30% 2019 30% 2019 208 2017 55% Singapore 2017 2017 55% Sri Lanka 2018 2019 46% 2019 46% 2019 46% 2019 207 2019 207 2019 207 2019 207% 2019 208	Wiongolia	2019		56%	
2019 36% 2017 66% 2018 70% 2018 2018 2019 30% 2017 30% 2019 30% 2017 28% 2019 2019 2019 2019 Republic of Korea 2018 2019 40% 2019 40% 2019 40% 2019 40% 2019 40% 2019 40% 2019 40% 2017 55% Singapore 2017 2017 55% 2019 46% 2017 20% 2019 46% 2019 20%		2017		46%	
New Zealand 2017 66% 2018 70% 2018 24% 2019 24% 2017 208 2019 30% 2017 28% 2019 28% 2019 28% 2019 28% 2019 28% 2019 27% Singapore 2017 2017 38% Singapore 2017 2017 38% 2019 46% 2019 46% 2019 2017 2017 2017 2018 2019 2019 46% 2019 2017 2019 2017 2019 2017 2019 2017 2019 2018 2019 2019 2019 2019 2019 2019	Myanmar	2018		34%	
New Zealand 2018 70% 2018 2018 24% 2019 30% 24% 2019 30% 24% 2017 208 208 2019 208 28% Philippines 2018 28% 2019 2019 28% 2019 2019 28% 2019 2017 38% 2019 2017 38% 2019 2017 38% 2019 2017 38% 2017 55% 38% 2017 55% 51% 2017 2017 2017 2017 2017 2017 2017 2017 2017 2019 46% 2018 2017 2017 2017 2019 2017 2017 2019 2017 2017		2019		36%	
2018 70% 2018 24% 2019 30% 2017 28% 2019 28% 2019 27% Republic of Korea 2018 2017 65% Singapore 2017 2017 38% 2019 47% 2019 55% Singapore 2017 2017 55% Sri Lanka 2018 2019 46% 2019 46% 2019 2017 2011 2018 2012 2017 2013 2018 2014 2018 2015 2018 2017 2018 2019 2019	New Zeeland	2017		66%	
Papua New Guinea 2019 30% 2017 2017 28% Philippines 2018 28% 2019 2019 27% Republic of Korea 2018 65% 2017 38% 2019 2019 2017 38% 2019 2017 38% 2019 2017 38% 2019 2017 38% 2019 2017 55% Sri Lanka 2018 51% 2019 46% 21% 2019 2017 22%	New Zealand	2018		70%	
2019 30% 2017 28% 2018 28% 2019 27% Republic of Korea 2018 2017 38% Singapore 2017 2017 38% 2019 47% 2017 55% Singapore 2017 2017 55% Sri Lanka 2018 2019 46% 2017 2017 Sri Lanka 2018 2019 46% 2017 2017 2018 2017 2019 2017 2019 2017 2019 2017 2019 2017 2019 2017 2019 2017 2019 2018 2019 2019	Banua Naw Guinaa	2018		24%	
Philippines 2018 28% 2019 27% Republic of Korea 2018 65% 2017 2017 38% 2019 2017 38% 2019 2017 55% 2019 2017 55% 2019 2017 55% Sri Lanka 2018 46% 2019 46% 27% 2017 2018 27% 2019 2017 2017	Fapua New Guinea	2019		30%	
2019 2019 27% Republic of Korea 2018 65% 2017 2017 38% 2019 47% 2017 55% Sri Lanka 2018 51% 2019 46% 2019 2017 2019 2017 2019 2018 2019 46% 2019 2018 2019 2018 2019 2018 2019 2018		2017		28%	
Republic of Korea 2018 65% Singapore 2017 38% 2019 47% 2017 55% Sri Lanka 2018 2019 46% 2019 46% 2019 2017 2019 2017 2019 2018 2019 2018 2019 2018 2019 2018	Philippines	2018		28%	
Singapore 2017 38% 2019 47% 2017 55% Sri Lanka 2018 51% 2019 46% 2019 2017 2019 2017 2019 2017 2019 2017 2019 2018 2019 2018 2019 2018 2019 2018 2019 2018		2019		27%	
Singapore 2019 47% 2017 2017 Sri Lanka 2018 2019 46% 2017 2017 2019 46% 2017 2017 2019 2017 2019 2017 2019 2017 2017 2018 2019 2018 2019 2018 2019 2018	Republic of Korea	2018		65%	
2019 47% 2017 55% Sri Lanka 2018 2019 46% 2017 27% 2018 27% 2019 28%	Singapore	2017		38%	
Sri Lanka 2018 51% 2019 46% 2017 27% Thailand 2018 27% 2019 28%	Siligapore	2019		47%	
2019 46% 2017 27% Thailand 2018 2019 28%		2017		55%	
2017 27% Thailand 2018 27% 2019 28%	Sri Lanka	2018		51%	
Thailand 2018 27% 2019 28%		2019		46%	
2019 28%		2017		27%	
	Thailand	2018		27%	
Viet Nam 2017 43%		2019		28%	
	Viet Nam	2017		43%	

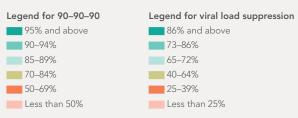
Despite progress on HIV testing, treatment and viral suppression in the region, a significant proportion of people living with HIV have low CD4 counts upon diagnosis, suggesting that they acquired HIV some time ago. Early diagnosis, treatment initiation and viral suppression is critical to maximizing treatment outcomes and the preventative benefits of antiretroviral therapy.

TABLE 8.3

90-90-90 country scorecard: Asia and the Pacific, 2019

	living	g with HIV	First 90: percentage of people living with HIV who know their status): beople atus who hent	Third 90: percentage of people living with HIV on treatment who are virally suppressed			Viral load suppression: percentage of people living with HIV who are virally suppressed		
	All ages	Women (15 years and older)	Men (15 years and older)	All ages	Women (15 years and older)	Men (15 years and older)	All ages	Women (15 years and older)	Men (15 years and older)	All ages	Women (15 years and older)	Men (15 years and older)
Asia and the Pacific	75	78	73	80	82	78	91	93	91	55	59	52
Afghanistan	27	21	28	36	45	33						
Australia	91	89	91	90	92	89	97	97	96	79	79	78
Bangladesh												
Bhutan	-											
Brunei Darussalam	-											
Cambodia	84	86	83	100	100	100	96	97	97	81	83	80
China	_											
Cook Islands	_											
Democratic People's Republic of Korea	-											
Fiji	50	81	35	82	82	73	71	65	75	29	43	19
India												
Indonesia	-											
Japan	-						99	99	99			
Kiribati	-											
Lao People Democratic Republic	-											
Malaysia	89	74	92	57	95	50						
Maldives												
Marshall Islands												
Micronesia (Federated States of)												
Mongolia	39	39	39	83	76	85	93	100	91	30	29	30
Myanmar							95	95	95	72	83	66
Nauru												
Nepal	78	79	77	81	92	69	86	89	86	55	65	46
New Zealand	_											

	First 90: percentage of people living with HIV who know their status			Second 90: percentage of people who know their status who are on treatment			Third 90: percentage of people living with HIV on treatment who are virally suppressed			Viral load suppression: percentage of people living with HIV who are virally suppressed		
	All ages	Women (15 years and older)	Men (15 years and older)	All ages	Women (15 years and older)	Men (15 years and older)	All ages	Women (15 years and older)	Men (15 years and older)	All ages	Women (15 years and older)	Men (15 years and older)
Niue												
Pakistan	21	12	24	58	73	53						
Palau												
Papua New Guinea	71	76	67	88	89	85						
Philippines	73	73	74	61	32	62						
Republic of Korea												
Samoa				100	100	100	55	33	67			
Singapore	79	75	80	91	85	91	93	89	94	67	56	68
Solomon Islands							77	78	75			
Sri Lanka	51	50	51	100	100	100						
Thailand							97	97	97	78	78	77
Timor-Leste												
Tonga												
Tuvalu												
Vanuatu												
Viet Nam							95	95	95	66	74	62

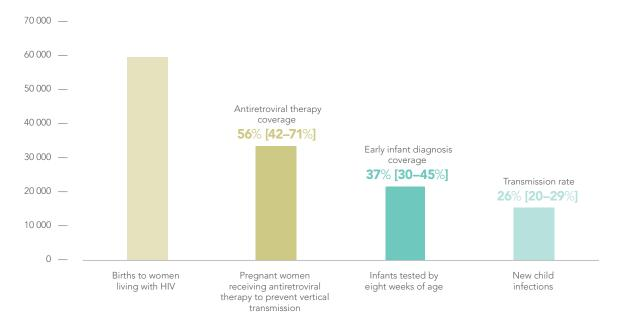


Source: UNAIDS special analysis, 2020 (see methods annex). Note: Estimates for 2019 except: Australia, Singapore and the Solomon Islands (2018); and Japan (2015).

People-centred services

FIGURE 8.11

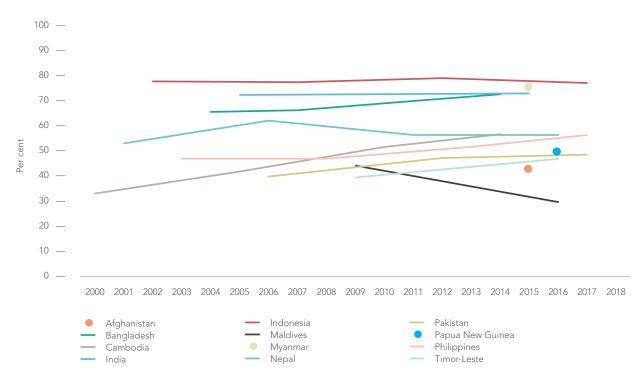
Services for pregnant women living with HIV, early infant diagnosis, number of new vertical infections and transmission rate, Asia and the Pacific, 2019



Source: UNAIDS epidemiological estimates 2020 and Global AIDS Monitoring 2020 (see https://aidsinfo.unaids.org/).

FIGURE 8.12

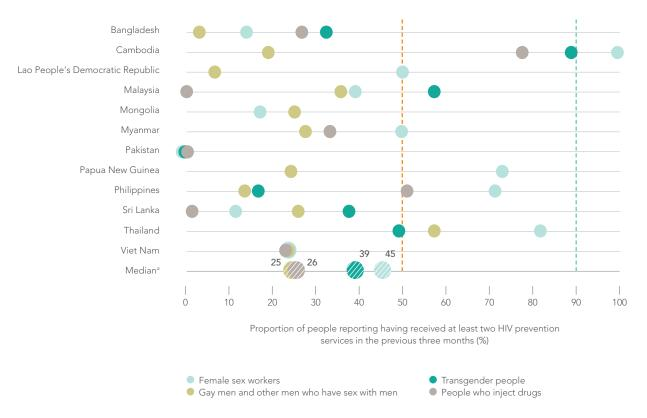
Women aged 15 to 49 years who have their demand for family planning satisfied by modern methods, countries with available data, Asia and the Pacific, 2000-2018



Source: Population-based surveys, 2000–2018. Note: Data for Afghanistan (2015), Bangladesh (2014) and Pakistan (2017–2018) are only for currently married women.

FIGURE 8.13

Prevention intervention coverage among key populations, select countries, Asia and the Pacific, 2016–2019



a Calculated based on 12 reporting countries for female sex workers and gay men and other men who have sex with men, seven reporting countries for transgender people,

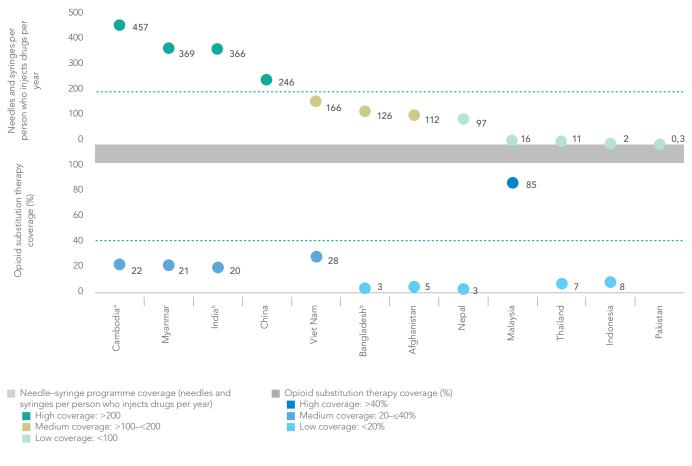
and eight reporting countries for fender sex workers and gay men and other men who have sex with men, seven reporting countries for transgender people, and eight reporting countries for people who inject drugs. Source: UNAIDS Global AIDS Monitoring, 2020 (see https://aidsinfo.unaids.org/). Note: Prevention coverage is measured as the percentage of people in a key population who report having received a combined set of HIV prevention interventions in the past three months (at least two out of three services: 1) given condoms and lubricants; 2) received counselling on condom use and safe sex; 3) tested for STIs for transgender people, sex workers and gay men and other men who have sex with men, or received sterile needles or syringes for people who inject drugs).

Only one quarter of gay men and other men who have sex with men and people who inject drugs in the region—and less than half of transgender people and female sex workers—receive the HIV

prevention services they need. These regional averages obscure variations in coverage across Asia and the Pacific.

FIGURE 8.14

Coverage of needle-syringe programmes and opioid substitution therapy among people who inject drugs, reporting countries, Asia and the Pacific, 2019



a Data are from 2016 data for opioid substitution therapy and 2018 for needle-syringe programme coverage.

b Data are from 2018. Source: UNAIDS Global AIDS Monitoring, 2016–2020 (see https://aidsinfo.unaids.org/).

High coverage of both needle–syringes programmes (>200 needles and syringes per person who injects drugs per year) and moderate coverage of opioid substitution therapy services (between 20% and 40% of people who inject drugs) have been reported in Cambodia, India and Myanmar. Needle-syringe programme coverage is low in Indonesia, Malaysia, Pakistan and Thailand, and opioid substitution therapy services are either not available or the coverage is 10% or lower in Afghanistan, Bangladesh, Indonesia, Nepal, Pakistan and Thailand.

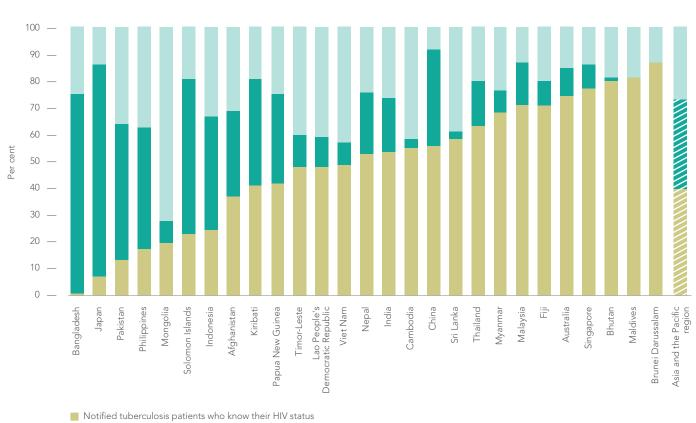


FIGURE 8.15 Service gap to tuberculosis case-finding and HIV testing

Notified tuberculosis patients who know their HIV status
 Notified tuberculosis patients not tested for HIV (HIV testing gap)

Undiagnosed tuberculosis cases (tuberculosis case-finding gap)

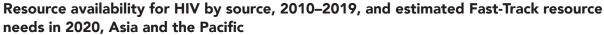
Source: Global tuberculosis report, 2019. Geneva: WHO; 2019.

Tuberculosis is one of the top 10 causes of death worldwide, and it is the leading cause of death among people living with HIV. Almost half (46%) of diagnosed tuberculosis patients in Asia and the Pacific do not know their HIV status, and about one in four estimated tuberculosis cases in the region are undiagnosed.

Investing to end AIDS

FIGURE 8.16





Source: UNAIDS financial estimates, 2020 (see http://hivfinancial.unaids.org/hivfinancialdashboards.html).

Recent overall trends in funding for HIV responses in Asia and the Pacific (measured in constant 2016 US dollars to account for inflation) largely reflect trends in domestic funding, which accounted for 81% of the total spending on HIV in the region in 2019. United States Government bilateral contributions and those from the Global Fund to Fight AIDS, Tuberculosis and Malaria (the Global Fund) accounted for 5% and 6%, respectively, of total resource availability in the region in 2019. Other international sources accounted for 9%.

HIV resource availability from domestic sources increased by 87% between 2010 and 2019. By contrast, all international sources of HIV funding declined by 63% over the same period, including a 14% fall in United States Government bilateral funding, a 28% decline in Global Fund contributions and a 28% decline in funding from other international sources. These declines mostly affect HIV prevention services for key populations, which are heavily dependent on international funding, while domestic resources often prioritize funding for HIV treatment and care. The overall HIV funding in the region is 66% of its 2020 target.

The Global Fund was the only rising source of funds between 2018 and 2019, with a 10% increase in disbursements that followed a 31% decrease the previous year—fluctuations that are due to grant management cycles.

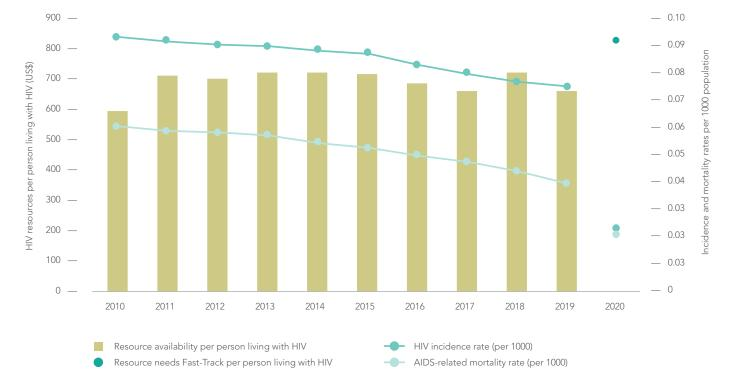


FIGURE 8.17

Total HIV resource availability per person living with HIV, HIV incidence and AIDS-related mortality rates in low- and middle-income countries in Asia and the Pacific, 2010–2019 and 2020 target

Source: UNAIDS financial estimates, 2020 (see http://hivfinancial.unaids.org/hivfinancialdashboards.html). Note: resource availability is in constant 2016 US dollars



LATIN AMERICA



NEW HIV INFECTIONS IN THE REGION HAVE

INCREASED BY 21%

SINCE 2010

AIDS-RELATED DEATHS IN THE REGION HAVE

DECREASED BY 8%

SINCE 2010

GAY MEN AND OTHER MEN WHO HAVE SEX WITH MEN ACCOUNT FOR 44% OF NEW HIV INFECTIONS IN THE REGION

77% OF PEOPLE

LIVING WITH HIV IN THE REGION KNOW THEIR HIV STATUS, AND 60% ARE ON TREATMENT

IN 4 OF 5 COUNTRIES

WITH RECENT DATA, MORE THAN ONE THIRD OF ADULTS EXPRESS DISCRIMINATORY ATTITUDES TOWARDS PEOPLE LIVING WITH HIV

6% OF NEW INFECTIONS

IN THE REGION ARE AMONG TRANSGENDER PEOPLE

G ains have been made against the humanitarian crises in Latin America, but high levels of migration are stressing health care and education systems as well as labour markets. Marginalization of key populations, competing public health priorities and limited government investment in health systems has largely stalled progress against HIV. New infections have climbed in recent years.

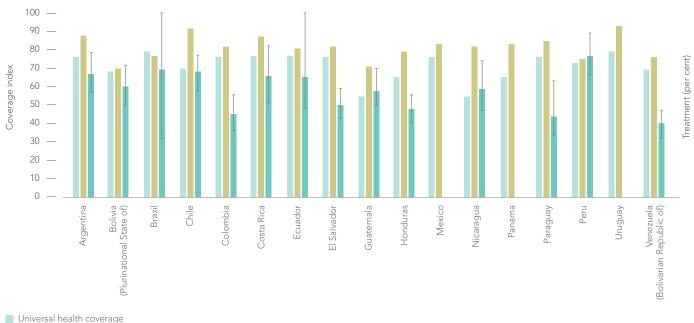
HIV-affected populations in the region continue to experience high levels of stigma and discrimination and violence, preventing many from seeking and accessing services. Nearly a quarter of people living with HIV do not know their HIV status, and 40% are not accessing antiretroviral therapy.

Sustained progress has been made in HIV testing and antiretroviral therapy coverage among pregnant women in the region, leading to a reduction in the rate of mother-to-child HIV transmission, which declined from 20% [12–24%] in 2010 to 15% [12–18%] in 2019. Progress varies between countries, with several approaching the goal of eliminating mother-to-child HIV transmission.

Brazil is the only country in the region that provides preexposure prophylaxis (PrEP) through the public health system. However, PrEP is also available through private clinics, the Internet, nongovernmental organizations and pilot studies in Chile, Colombia, Costa Rica, Ecuador, Guatemala, Haiti, Mexico, Panama, Paraguay, Peru and Uruguay. The overall number of people on PrEP across the region remains insufficient to have a significant impact on the epidemic. HIV self-testing and the transition to dolutegravir-based first-line treatment regimens are moving forward in countries in the region.

FIGURE 9.1

Antiretroviral therapy coverage among people living with HIV and universal health care coverage, Latin America, 2019



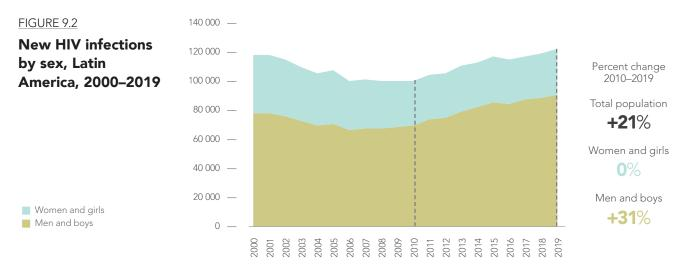
Reproductive, newborn, maternal and child health coverage Proportion of people living with HIV accessing treatment

Source: UNAIDS epidemiological estimates, 2020 (see https://aidsinfo.unaids.org/); Global Health Observatory [database]. Geneva: WHO; c2020 (https://www.who.int/data/ gho/data/major-themes/universal-health-coverage-major)

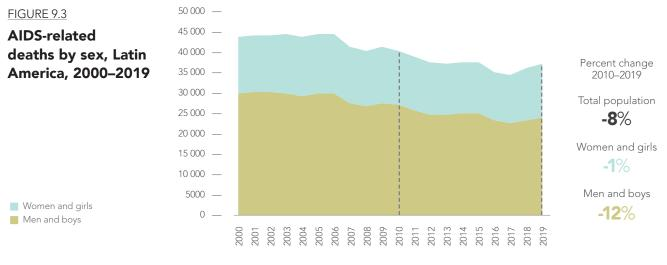
> Coverage of universal access to health care is higher than antiretroviral therapy coverage in at least 11 countries within Latin America, suggesting obstacles to accessing HIV-related services relative to other health services among people living with HIV. Recent Stigma Index studies show that 21% of people living with HIV in Peru and 2% in Brazil report having been denied health services due to their HIV status. In Guatemala, 6% of women living with HIV and 3% of men living with HIV said they had been denied health services. In Panama, 11% of transgender women living with HIV reported being denied health services, compared to 4% of women living with HIV and 2% of men living with HIV.



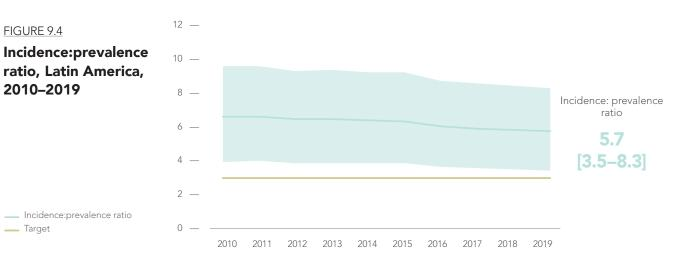
State of the epidemic



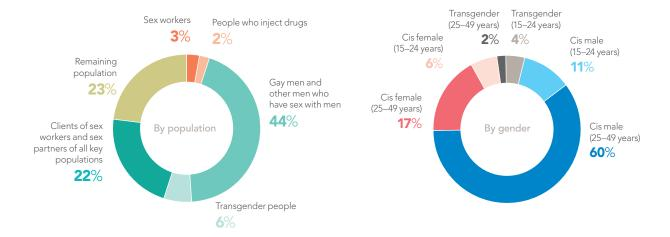
Source: UNAIDS epidemiological estimates, 2020 (see https://aidsinfo.unaids.org/).



Source: UNAIDS epidemiological estimates estimates, (see https://aidsinfo.unaids.org/).



Source: UNAIDS epidemiological estimates, 2020 (see https://aidsinfo.unaids.org/).



Distribution of new HIV infections by population (aged 15–49 years), Latin America, 2019

Source: UNAIDS special analysis, 2020 (see methods annex).

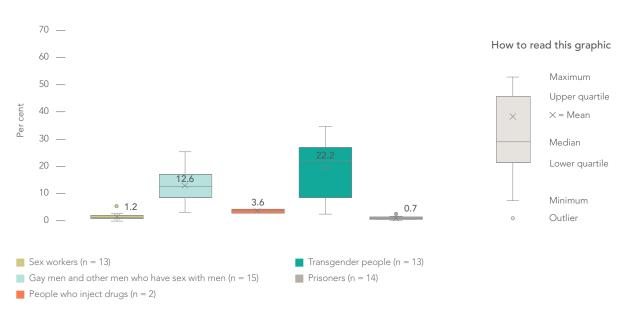


FIGURE 9.6

FIGURE 9.5

HIV prevalence among key populations, Latin America, 2015–2019

Source: UNAIDS Global AIDS Monitoring, 2020 (see https://aidsinfo.unaids.org/). Note: (n = number of countries reporting)

TABLE 9.1

Estimated size of key populations, Latin America, 2018–2019

	National adult population (15+), 2018	National adult population (15+), 2019	Sex workers	Sex workers as percentage of adult population (15+)	Gay men and other men who have sex with men	Gay men and other men who have sex with men as percentage of adult population (15+)	People who inject drugs	People who inject drugs as percentage of adult population (15+)	Transgender people	Transgender people as percentage of adult population (15+)	Prisoners	Prisoners as percentage of adult population (15+)
Bolivia (Plurinational State of)	7 700 000	7 900 000										
Brazil	164 200 000	166 500 000									760 000	0.46%
Chile	15 400 000	15 600 000									42 000	0.27%
Colombia	38 500 000	39 200 000									120 000	0.32%
Costa Rica	3 850 000	3 950 000									100	0.00%
Mexico	96 800 000	99 000 000	240 000	0.25%	1 200 000	1.23%			120 000	0.12%	200 000	0.20%
Panama	2 970 000	3 060 000										
Paraguay	4 900 000	4 900 000	9100	0.19%		0.60%						
Peru	23 700 000	24 000 000										
Uruguay	2 770 000	2 780 000	6900	0.25%					1600	0.06%		
Venezuela (Bolivarian Republic of)	20 000 000	20 100 000							15 000	0.07%		

National population size estimate
 Local population size estimate


Insufficient data

No data

Sources: UNAIDS Global AIDS Monitoring, 2020 (see https://aidsinfo.unaids.org/); Spectrum Demproj module, 2020. Note 1: Estimates shown are government-provided estimates reported in 2018–2019. Additional and alternative estimates may be available from different sources, including the Key Populations Atlas (https://kpatlas.unaids. org/), academic publications or institutional documents.

org/), academic publications or institutional documents. Note 2: The regions covered by the local population size estimates are as follows: Colombia Bogotá, Cali and Medellín Costa Rica Gran Área Metropolitana Panama Azuero, Bocas del Toro, Chriquí, Coclé, Comarca Ngäbe-Buglé, Panamá Centro, Panamá Este, Panamá Norte, Panamá Oeste and Veraquas

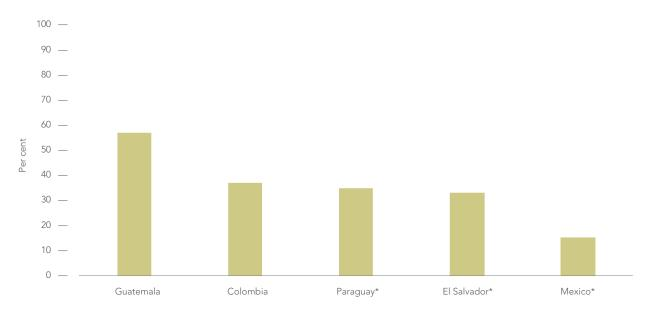
and Veraguas



Stigma and discrimination and violence

FIGURE 9.7

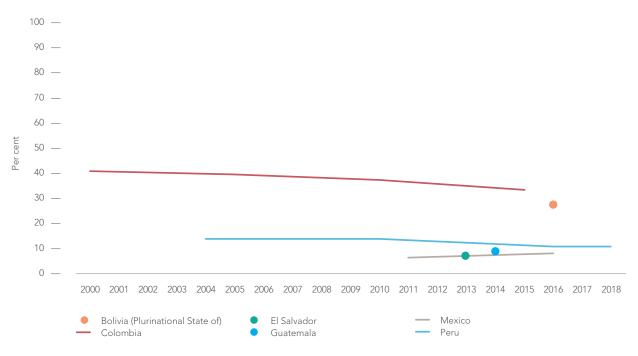
Percentage of people aged 15 to 49 years who would not purchase vegetables from a shopkeeper living with HIV, countries with available data, Latin America, 2014–2016



*Data are for women only. Source: Population-based surveys, 2014–2016.

FIGURE 9.8

Ever-married or partnered women aged 15 to 49 years who experienced physical and/ or sexual violence by an intimate partner in the past 12 months, countries with available data, Latin America, 2000–2018



Source: Population-based surveys, 2000–2018.

Laws and policies

TABLE 9.2

Laws and policies scorecard, Latin America, 2019

	Criminalization of transgender people	Criminalization of sex work	Criminalization of same-sex sexual acts		Drug use or possession for personal use an offence	Parental consent for adolescents to access HIV testing	Spousal consent for married women to access sexual and reproductive health services	
Argentina	а	а	а		а	а	а	
Bolivia (Plurinational State of)	а	а	а		а	а	а	
Brazil	а	а	а		а	n	а	
Chile	а	а	f		а	а	а	
Colombia	а	а	а		h	а	а	
Costa Rica	а	а	а		а	а	а	
Ecuador	а	а	а		i	а	а	
El Salvador	а	b	а		а	а	а	
Guatemala	а	с	а		а	а	а	
Honduras	а	а	а		а	а	а	
Mexico	а	а	а		j	а	а	
Nicaragua	а	d	а		а	а	а	
Panama	а	а	а		k	а	а	
Paraguay	а	а	а		а	а	а	
Peru			g		l. I	а	а	
Uruguay	а	а	а		m	а	а	
Venezuela (Bolivarian Republic of)	а	е	g		а	а	а	
	Criminalized and/or prosecuted Neither criminalized nor prosecuted Data not available	Any criminalization or punitive regulation of sex work Sex work is not subject to punitive regulations or is not criminalized Issue is determined/differs at the subnational level Data not available	Death penalty Death penalty Imprisonment or no penalty specified		Compulsory detention for drug offences	Yes, for adolescents younger than 18 Yes, for adolescents younger than 14 or 16 Yes, for adolescents younger than 12 No Data not available		
Lz	aws penalizing same-sex se r	ever existed, or no specifi		or drug use	use or or reg Possession consumpt	ssion of drugs for persona consumption are not pur ulations n of drugs for personal use ion is specified as a non-c	ished by laws 9 or drug use or	

Possession of drugs for personal use or drug use or consumption are specified as a criminal offence

Laws criminalizing the transmission of, non-disclosure of or exposure to HIV	Laws or policies restricting the entry, stay and residence of people living with HIV (s)	Mandatory HIV testing for marriage, work or residence permits or for certain groups
а		а
а		а
а		а
а		а
а		а
а		а
0		а
р		а
а		а
q		а
а		а
r		а
а		а
а		а
а		а
а		а
а		а
Yes Yes No, but prosecutions exist based on general criminal laws No Data not available	Require HIV testing or disclosure for some permits No restrictions Data not available	Yes No Data not available

Deport, prohibit short- and/or long-stay and require HIV testing or disclosure for some permits

Prohibit short- and/or long-stay and require HIV testing or disclosure for some permits

Sources

Sources: a. UNAIDS National Commitments and Policy Instrument, 2019 (see http://lawsandpolicies.unaids.org/). b. El Salvador. Penal Code. Articles 170 and 170A. c. Guatemala. Codigo Penal Decreto 9-2009. Articulo 39 (https://www.refworld.org/pdfid/4a03e3d22.pdf). d. Nicaragua. Ley 641. Articulo 178 (https://www.poderjudicial.gob.ni/pjupload/noticia_reciente/CP_641.pdf). e. Bolivarian Republic of Venezuela. Código Penal de Venezuela. Article 382 (http://oas.org/juridico/ spanish/mesicic3 ven anexo6.pdf).

spanish/mesicics_ven_anexoo.pori, f. Chile. Modifica el Codigo Penal, El Codigo de Procedimiento Penal y Otros Cuerpos Legalese en Materias Relativas al Delito de Violacion: Ley N° 19.617. Article 365 (https://www.leychile.cl/

Navegar?idNorma=138814&idParte=8346393&idVersion=1999-07-12).

g. Mendos LR. State-sponsored homophobia 2019. 13th ed. Geneva: h. Colombia. Penal Code, Ley 599 de 2000. Article 376 (http://www.alcaldiabogota.gov.co/sisjur/normas/

Norma1.jsp?i=6388). i. Ecuador. Codigo Organico Integral Penal, 2014. Quito: Ministerio de Justicia, Derechos Humanos y Cultos; 2014 (https://www.justicia.gob.ec/wpcontent/uploads/2014/05/c%C3%B3digo_org%C3%A1nico_ integral_penal_-_coip_ed_sdn-mjdhc.pdf). j. Mexico. Ley General de Salud, 2013. Articles 477–9 (http://www.conadic.salud.gob.mx/pdfs/Ley_

general_de_salud.pdf). k. Panama. Código Penal de la República de Panamá, modified by Law 14 of 2000. Article 320 (https:// www.oas.org/juridico/mla/sp/pan/sp_pan-int-text-cp.pdf). I. Peru. Decreto Legislativo N°635 Código Penal. Décimo segundo edición official. Article 299. Lima:

Ministerio de Justicia y Derechos Humanos; 2016 (http://spij.minjus.gob.pe/content/publicaciones_ oficiales/img/CODIGOPENAL.pdf).

m. Uruguay. Decreto Ley N°14294. Article 31 (https://www.impo.com.uy/bases/decretos-ley/14294-1974). n. Brazil. Proteger e cuidar da saúde de adolescentes na Atenção Básica. Brasilia: Ministério da Saúde; 2017 (http://bvsms.saude.gov.br/bvs/publicacoes/proteger_cuidar_adolescentes_atencao_basica.pdf).

 c. Ecuador. Ley 11, Registro Oficial 58, 14 de abril de 2000. Ley para la prevencion y asistencia integral del VIH SIDA (http://www.coalicionecuatoriana.org/web/pdfs/LEYPARALAPREVENCIONASISTENCIA INTEGRALDELVIHSIDA.pdf).

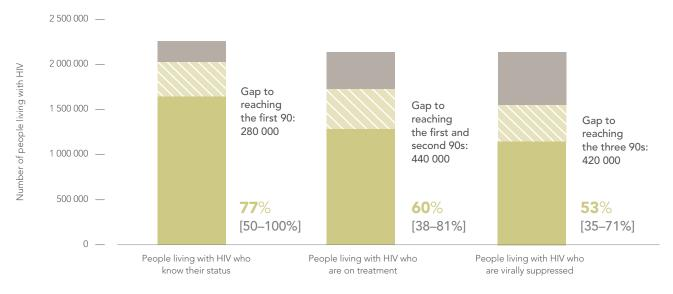
IN LEGRAL DELVINSIDA.2017. p. Cameron S, Bernard EJ. Advancing HIV justice 3: growing the global movement against HIV criminalisation. Amsterdam: HIV Justice Network; May 2019. q. Honduras. Decreto No. 25-2015, La Gaceta, 13 November 2015 (https://www.slideshare.net/ FundacionLlaves15/reforma-de-la-ley-especial-del-vih-y-sida-en-honduras). r. Nicaragua. Law 820 of 2012 Art 4(4) (http://legislacion.asamblea.gob.ni/SILEG/Iniciativas.nsf/0/ e254db0fc9127ecc062577dd0059242d/%24FILE/Ley%20No.%20820%20VIH8209%20Sida%20final.pdf). Still between welcheme HV replaced terror and terror unpide

s. Still not welcome: HIV-related travel restrictions. Geneva: UNAIDS, UNDP; 2019 (https://www.unaids. org/sites/default/files/media_asset/hiv-related-travel-restrictions-explainer_en.pdf).

HIV testing and treatment

FIGURE 9.9

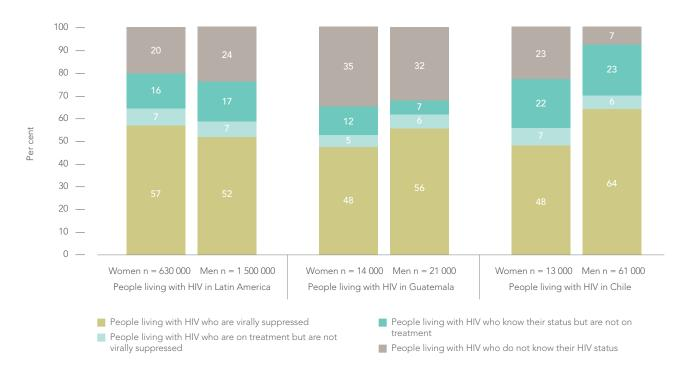
HIV testing and treatment cascade, Latin America, 2019



Source: UNAIDS special analysis, 2020 (see methods annex).

FIGURE 9.10

Estimates of gaps in knowledge of status, HIV treatment and viral suppression among people living with HIV, by sex, Latin America, 2019



Source: UNAIDS epidemiological estimates, 2020 (see https://aidsinfo.unaids.org/); UNAIDS Global AIDS Monitoring, 2020 (see https://aidsinfo.unaids.org/).

Knowledge of status, treatment coverage and viral suppression in Latin America are higher among women living with HIV than among men living with HIV. Notable exceptions are Chile and Guatemala.

TABLE 9.3

90-90-90 country scorecard: Latin America, 2019

	know their status		Second 90: percentage of people who know their status who are on treatment			Third 90: percentage of people living with HIV on treatment who are virally suppressed			Viral load suppression: percentage of people living with HIV who are virally suppressed			
	All ages	Women (15 years and older)	Men (15 years and older)	All ages	Women (15 years and older)	Men (15 years and older)	All ages	Women (15 years and older)	Men (15 years and older)	All ages	Women (15 years and older)	Men (15 years and older)
Latin America	77	80	76	78	80	77	88	89	88	53	57	52
Argentina												
Bolivia (Plurinational State of)							76	70	78	46	44	46
Brazil	88			78			94			65		
Chile	90	77	93	75	72	75	91	87	92	62	48	64
Colombia	60	53	64	75	81	73						
Costa Rica												
Ecuador	80	85	78	82	81	82	75	79	73	49	54	47
El Salvador	72	72	72	69	68	70						
Guatemala	68	65	68	86	81	90	90	90	90	52	48	56
Honduras	58	67	51	84	85	83	87	86	88	42	49	38
Mexico							89	89	90			
Nicaragua	92	91	93	64	63	64						
Panama												
Paraguay												
Peru	70	70	71	87	97	85						
Uruguay							81	90	75			
Venezuela (Bolivarian Republic of)	62	49	73	64	53	69						

 Legend for 90–90–90
 Legend for viral load suppression

 95% and above
 86% and above

 90–94%
 73–82%

 85–89%
 65–72%

 70–84%
 40–64%

 50–69%
 25–39%

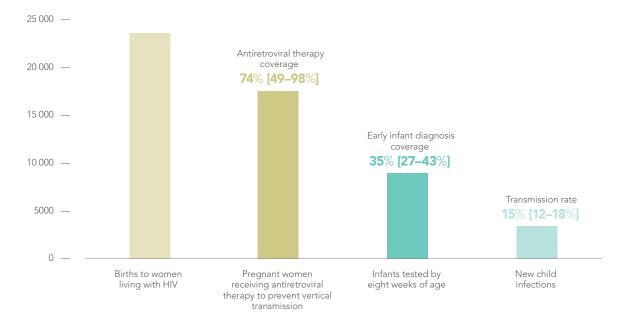
 Less than 50%
 Less than 25%

Source: UNAIDS special analysis, 2020 (see methods annex). Note: Estimates for 2019 except: Peru and Uruguay (2017).

People-centred services

FIGURE 9.11

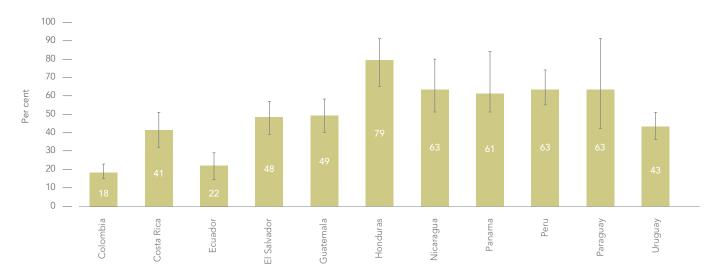
Services for pregnant women living with HIV, early infant diagnosis, number of new vertical infections and transmission rate, Latin America, 2019



Source: UNAIDS epidemiological estimates, 2020 (see https://aidsinfo.unaids.org/); UNAIDS Global AIDS Monitoring, 2020 (see https://aidsinfo.unaids.org/).

FIGURE 9.12

Percentage of infants born to pregnant women living with HIV who received an HIV test within two months of birth, Latin America, 2019

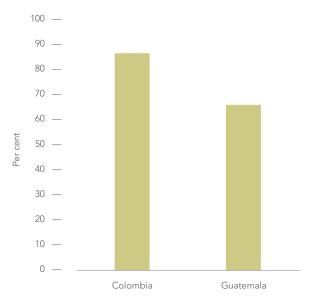


Source: UNAIDS epidemiological estimates, 2020 (see https://aidsinfo.unaids.org/); Global Health Observatory [database]. Geneva: WHO; c2020 (https://www.who.int/data/gho/data/major-themes/universal-health-coverage-major).

Swift testing of infants exposed to HIV and an immediate start of antiretroviral therapy upon diagnosis are the first steps to ensuring the survival of children who have acquired HIV. Coverage of virological testing for early infant diagnosis in Latin America varies from 79% in Honduras to 18% in Colombia.

FIGURE 9.13

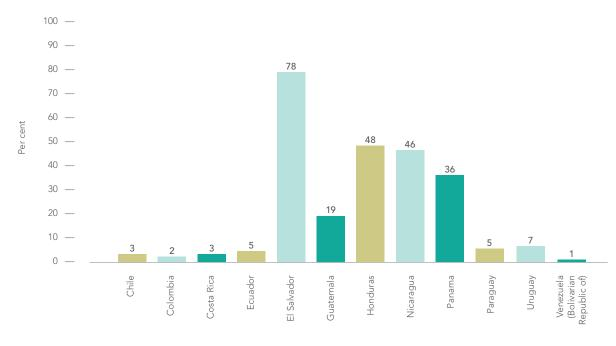
Women aged 15 to 49 years who have their demand for family planning satisfied by modern methods, countries with available data, Latin America, 2014–2015



Source: Population-based surveys, 2014–2015.

FIGURE 9.14

Proportion of people living with HIV who started preventative treatment for tuberculosis infection, Latin America, 2019

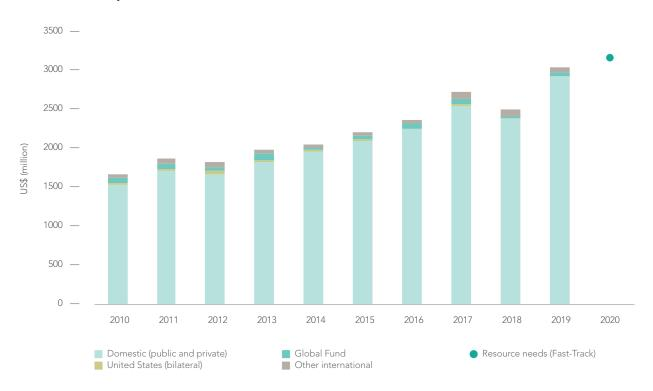


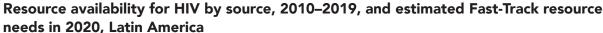
Source: UNAIDS Global AIDS Monitoring, 2020 (see https://aidsinfo.unaids.org/).

Tuberculosis is the most common cause of premature death among people living with HIV globally. Despite this heighted risk, large gaps in preventive treatment for tuberculosis infection for people living with HIV exist in many countries of the region.

Investing to end AIDS

FIGURE 9.15





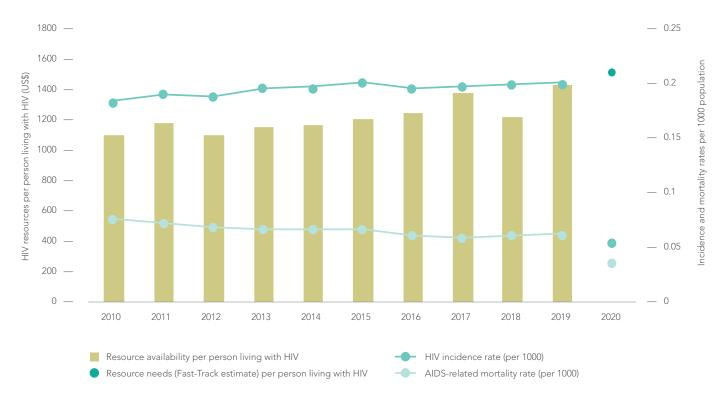
Source: UNAIDS financial estimates, 2020 (see http://hivfinancial.unaids.org/hivfinancialdashboards.html).

Financing for HIV responses in Latin America has increased steadily since 2010, and by 2019, the resources available had reached 96% of the 2020 target. Domestic sources accounted for 96% of total funding in 2019, while the Global Fund to Fight AIDS, Tuberculosis and Malaria (the Global Fund) accounted for 1%, United States Government bilateral sources accounted for 0.2% and other international sources accounted for 2%.

HIV resource availability from domestic sources almost doubled (a 91% increase) between 2010 and 2019, while contributions from United States Government bilateral sources and the Global Fund decreased by 71% and 47%, respectively (all trends are measured in 2016 US dollars to control for inflation). Funding from all other international sources increased by 32% during this nine-year period.

The majority of countries in the region have increased their HIV response investments in recent years. Total resource availability for HIV in the region increased 12% between 2017 and 2019 and 21% between 2018 and 2019.

FIGURE 9.16



Total HIV resource availability per person living with HIV, HIV incidence and AIDS-related mortality rates in low- and middle-income countries, Latin America, 2010–2019 and 2020 target

Source UNAIDS financial estimates, 2020 (see http://hivfinancial.unaids.org/hivfinancialdashboards.html). Note: Resource availability per person living with HIV and resource needs are in constant 2016 US dollars.

CARIBBEAN

DATA POINTS

NEW HIV INFECTIONS HAVE

DECREASED BY 29%

SINCE 2010, AND AIDS-RELATED DEATHS HAVE DECREASED BY 37%

KEY POPULATIONS AND THEIR SEXUAL PARTNERS ACCOUNT FOR

60% OF NEW HIV INFECTIONS

IN THE REGION

HALF OF PEOPLE LIVING WITH HIV

IN THE REGION HAVE SUPPRESSED VIRAL LOADS

57% OF NEW INFECTIONS

IN THE REGION ARE AMONG MEN, AND 26% ARE AMONG GAY MEN AND OTHER MEN WHO HAVE SEX WITH MEN

VERTICAL TRANSMISSION OF HIV HAS

DECREASED BY NEARLY 50%

SINCE 2010

cross the Caribbean, progress has been made in reducing new HIV infections and AIDS-related deaths, with the incidence:prevalence ratio of the region decreasing steadily from 6.1% in 2010 to 3.9% in 2019.

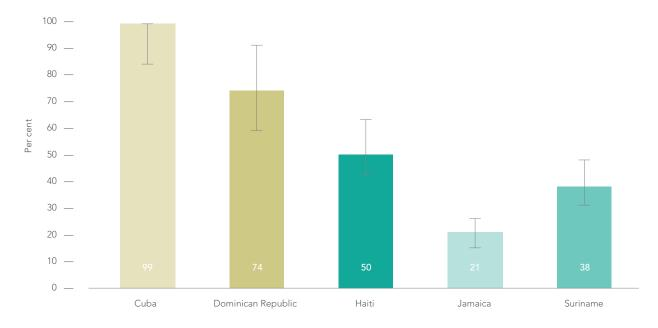
Great strides continue to be made in the Caribbean towards the elimination of mother-to-child HIV transmission, with seven countries achieving revalidation. More than 90% of pregnant women living with HIV knew their status in five of the nine countries in the region that reported 2019 data to UNAIDS. Scale-up of effective strategies is needed to ensure early presentation for antenatal care and continuity of treatment for pregnant women living with HIV, including those in poverty and those who are migrants or survivors of gender-based violence.

Progress across the testing and treatment cascade has slowed, highlighting the need to expand proven methods of active casefinding and linkage to (and retention in) care, including through community-based programmes. Roll-out of comprehensive prevention interventions is also incomplete in the region. The Bahamas and Barbados remain the only countries that have national programmes providing pre-exposure prophylaxis (PrEP) through the public health sector. Nongovernmental organizations are providing PrEP in the Dominican Republic, and it is available in Jamaica and Suriname through the private sector and pilot studies.

An ongoing challenge for HIV responses in the region is high levels of migration that place health-care systems, education systems and labour markets under pressure. Government health systems are also struggling to absorb programmes that are traditionally funded by international donors, including HIV prevention and key populationfocused initiatives. Innovative financing strategies are needed to ensure sustained progress.

FIGUR 10.1

Proportion of infants born to mothers living with HIV who received an HIV test within two months of birth, Caribbean, 2019



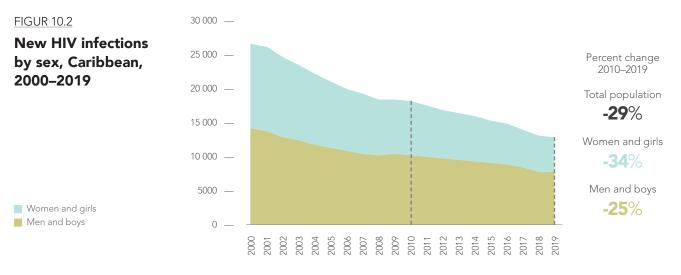
Source: UNAIDS Global AIDS Monitoring, 2020 (see https://aidsinfo.unaids.org/). Note: Includes only countries with valid estimates of women eligible for prevention of mother-to-child HIV transmission services.

Swift testing of infants exposed to HIV and an immediate start of antiretroviral therapy upon diagnosis are the first steps to ensuring the survival of children who have acquired HIV. Coverage of

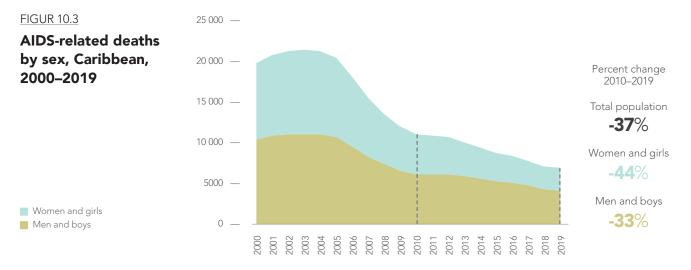
virological testing for early infant diagnosis in the Caribbean varies from 21% in Jamaica to 99% in Cuba.



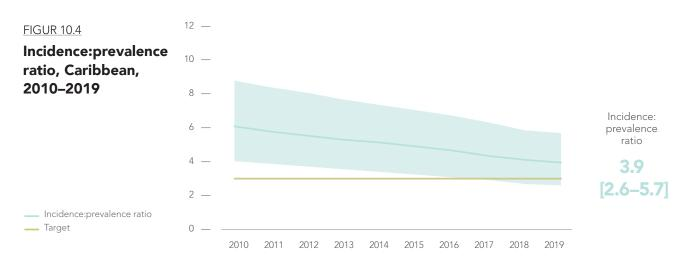
State of the epidemic



Source: UNAIDS epidemiological estimates, 2020 (see https://aidsinfo.unaids.org/).

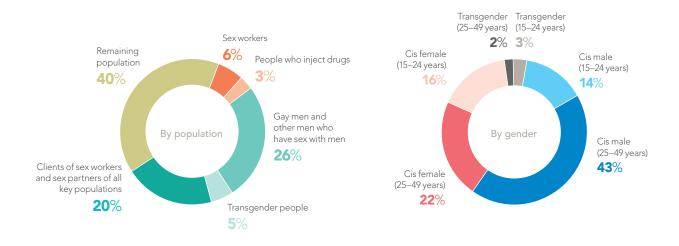


Source: UNAIDS epidemiological estimates, 2020 (see https://aidsinfo.unaids.org/).



Source: UNAIDS epidemiological estimates, 2020 (see https://aidsinfo.unaids.org/).

FIGUR 10.5

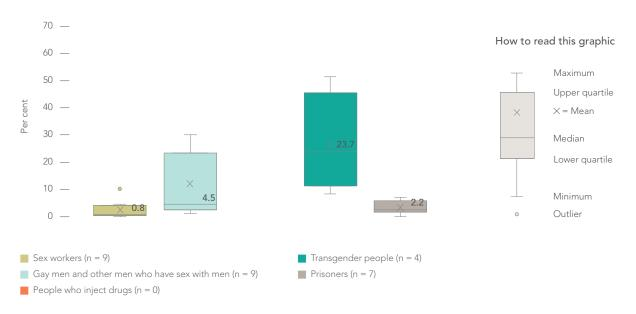


Distribution of new HIV infections by population (aged 15–49 years), Caribbean, 2019

Source: UNAIDS special analysis, 2020 (see methods annex).

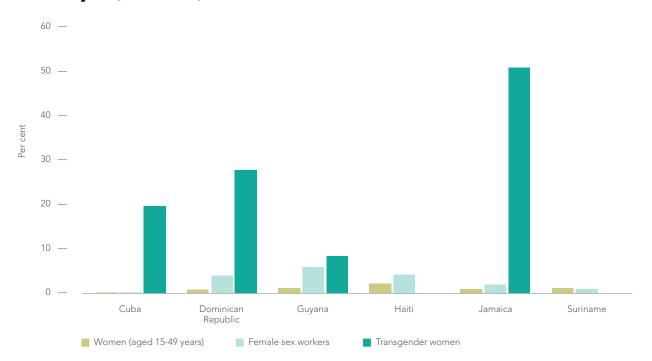
FIGUR 10.6

HIV prevalence among key populations, Caribbean, 2015–2019



Source: UNAIDS Global AIDS Monitoring, 2020 (see https://aidsinfo.unaids.org/). Note: (n = number of countries reporting).

FIGUR 10.7



HIV prevalence among transgender women, female sex workers and all women aged 15 to 49 years, Caribbean, 2015–2019

Source: UNAIDS epidemiological estimates, 2020 (see https://aidsinfo.unaids.org/); UNAIDS Global AIDS Monitoring, 2015–2020 (see https://aidsinfo.unaids.org/).

Transphobia, social exclusion, violence and stigma are among the intersecting factors that exacerbate the vulnerability of transgender people to HIV infection and other health threats. Among countries in the Caribbean with recent survey data, HIV prevalence among transgender women is higher than among female sex workers. More than half of transgender women surveyed by a study in Jamaica were found to be living with HIV.

TABLE 10.1

Estimated size of key populations, Caribbean, 2018–2019

	National adult population (15+), 2018	National adult population (15+), 2019	Sex workers	Sex workers as percentage of adult population (15+)	Gay men and other men who have sex with men	Gay men and other men who have sex with men as percentage of adult population (15+)	People who inject drugs	People who inject drugs as percentage of adult population (15+)	Transgender people	Transgender people as percentage of adult population (15+)	Prisoners	Prisoners as percentage of adult population (15+)
Bahamas	318 000	320 000									2300	0.74%
Dominican Republic	7 700 000	7 800 000			130 000	1.73%			9400	0.12%	29 000	0.37%
Haiti	7 400 000	7 500 000									11 000	0.14%
Jamaica	2 300 000	2 310 000			42 000	1.86%			3800	0.17%		
Saint Lucia	149 000	150 000			3000	2.01%					500	0.34%
Saint Vincent and the Grenadines	85 000	87 000										
Suriname	420 000	420 000										

National population size estimate

Local population size estimate

Insufficient data

No data

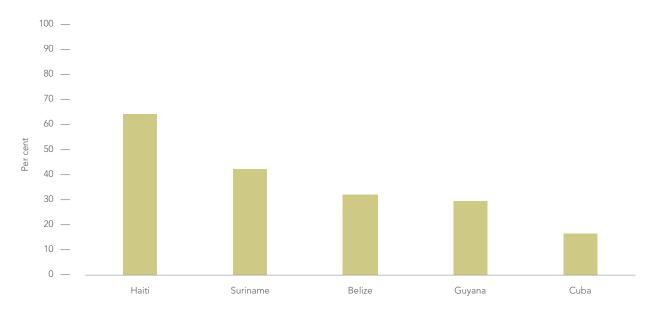
Sources: UNAIDS Global AIDS Monitoring, 2020 (see https://aidsinfo.unaids.org/). Spectrum Demproj module, 2020; World Population Prospects 2019 [Internet]. New York: United Nations Department of Economic and Social Affairs; c2020 (https://population.un.org/wpp/)(custom data acquired via website). Note: Estimates shown are government-provided estimates reported in 2018–2019. Additional and alternative estimates may be available from different sources, including the Key Populations Atlas (https://kpatlas.unaids.org/), academic publications or institutional documents.



Stigma and discrimination and violence

FIGUR 10.8

Percentage of people aged 15 to 49 years who would not purchase vegetables from a shopkeeper living with HIV, countries with available data, Caribbean, 2014–2018

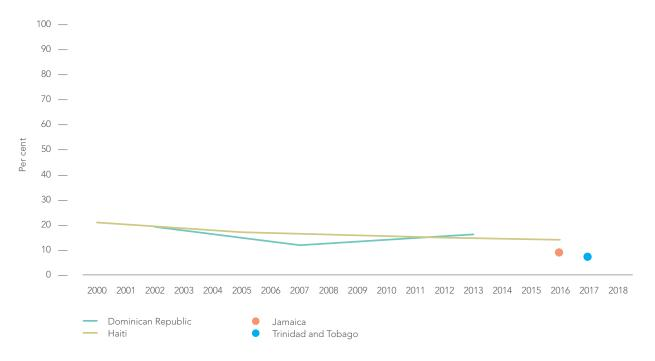


Source: Population-based surveys, 2014–2018.



FIGUR 10.9

Ever-married or partnered women aged 15 to 49 years who experienced physical and/ or sexual violence by an intimate partner in the past 12 months, countries with available data, Caribbean, 2000–2017



Source: Population-based surveys, 2000-2017.

Laws and policies

TABLE 10.2

Laws and policies scorecard, Caribbean, 2019

	Criminalization of transgender people	Criminalization of sex work	Criminalization of same-sex sexual acts	Drug use or possession for personal use an offence	Parental consent for adolescents to access HIV testing	Spousal consent for married women to access sexual and reproductive health services
Antigua and Barbuda	а	а	h	а	а	а
Bahamas	а	а	а	а	а	а
Barbados	а	с	i	b	а	а
Belize			j	k	р	
Cuba	а	g	j	b	а	а
Dominica	b		j	b	b	b
Dominican Republic	а	а	а	а	а	а
Grenada		d	j	l I		
Guyana	а	а	а	а	р	а
Haiti	а	е	а	а	а	а
Jamaica	а	а	а	b	а	а
Saint Kitts and Nevis			j	m	q	q
Saint Lucia	а	а	а	а	а	а
Saint Vincent and the Grenadines		а	а	n		а
Suriname	b		j	b	q	q
Trinidad and Tobago		f	j	0	r	

Criminalized and/or prosecuted Neither criminalized nor prosecuted Data not available	Any criminalization or punitive regulation of sex work Sex work is not subject to punitive regulations or is not criminalized Issue is determined/differs at the subnational level Data not available	Death penalty Death penalty Imprisonment or no penalty specified	Compulsary detention for drug offences	use o	Yes, for adolescents younger than 18 Yes, for adolescents younger than 14 or 16 Yes, for adolescents younger than 12 Yes, for adolescents younger than 12 No No Data not available	-
aws penalizing same-sex se	skual acts have been dech	1111011200 01				

Laws penalizing same-sex sexual acts have been decriminalized or never existed, or no specific legislation

Possession of drugs for personal use or drug use or consumption is specified as a non-criminal offence

Possession of drugs for personal use or drug use or consumption are specified as a criminal offence

non-disclosure of or exposure to HIV	Laws or policies restricting the entry, stay and residence of people living with HIV (t)	Mandatory HIV testing for marriage, work or residence permits or for certain groups	s a b oo s e f a S H B i r jk f L e F r A o r s o r F r o r 2 s o t o
		а	i
		а	ŗ
		а	k f
			6
		а	F
		b	A
		а	r
			c
		а	F
		а	C
		а	2
		а	S
		а	t
		а	
		q	
able	mits ions able	Yes No able	

Yes but prosecutions exist based on general criminal laws Z Data not availab not availak restrictio Data not availab Require HIV testing or disclosure for some pern Ž Data ò

Deport, prohibit short- and/or long-stay and require HIV testing or disclosure for some permits

Laws criminalizing the transmission of

а

а

b

а

а

Prohibit short- and/or long-stay and require HIV testing or disclosure for some permits

Sources

Sources: a. UNAIDS National Commitments and Policy Instrument, 2019 (see http://lawsandpolicies.unaids.org/). b. UNAIDS National Commitments and Policy Instrument, 2017 (see http://lawsandpolicies.unaids.org/). c. Barbados. Sexual Offences Act, 1992. Sections 18 and 20. d. Grenada. Criminal Code. Chapter 72A (76 of 1958), section 137 (30) (https://prostitution.procon.org/

sourcefiles/GrenadaCriminalCode.pdf). e. Haiti. Código Penal de Haiti (https://wipolex.wipo.int/en/text/200018).

e. Hatti, Codigo Penal de Haiti (https://wipolex.wipo.int/en/text/200018).
f. Trinidad and Tobago. Sexual Offences Act. Article 23 (https://rgd.legalaffairs.gov.tt/laws2/ alphabetical_list/lawspdfs/11.28.pdf).
g. Cuba. Penal Code. Article 302 (https://www.wipo.int/edocs/lexdocs/laws/es/cu/cu004es.pdf).
h. Antigua and Barbuda. The Sexual Offences Act, 1995 (https://www.ilo.org/dyn/natlex/docs/
ELECTRONIC/42538/79312/F1146620290/ATG42538.pdf).

i. Barbados. Sexual Offences Act, 1992. Section 9 (http://www2.ohchr.org/english/bodies/hrc/docs/

ngos/lgbti2.pdf).

Igus 1902, pdi). j. Mendos LR. State-sponsored homophobia 2019. 13th ed. Geneva: ILGA: 2019. k. Belize. Misuse of Drugs Act, Chapter 103. Revised edition (2000). Section 7 (http://www.cicad.oas.org/ fortalecimiento_institucional/legislations/PDF/BZ/misuse_of_drugs_act.pdf). I. Grenada. Drug Abuse (Prevention and Control) Act (7 of 1992). Chapter 84A, section 6 (http://www. easterncaribbeanlaw.com/wp-content/uploads/2014/07/Microsoft-Word-Cap84A-Drug-Abuse-_____

Prevention-and-Control_-Act.doc.pdf). m. St Christopher and Nevis. Drugs (Prevention and Abatement of the Misuse and Abuse of Drugs) Act. Revised edition. Section 6(1) (http://www.easterncaribbeanlaw.com/wp-content/uploads/2014/08/ drugs act.pdf).

n. Saint Vincent and the Grenadines. Drugs (Prevention of Misuse) Act. Revised edition 1990. Chapter 219, section 7(1) (http://www.cicad.oas.org/fortalecimiento_institucional/legislations/PDF//C/drugs_act.pdf). o. Republic of Trinidad and Tobago. Dangerous Drugs Act (38 of 1991). Chapter 11:25, section 5 (http:// rgd.legalaffairs.gov.tt/laws2/alphabetical_list/lawspdfs/11.25.pdf). p. Sexual Rights Initiative [database]. Sexual Rights Initiative; c2016 (http://sexualrightsdatabase.org/

map/21/Adult%20sex%20work).

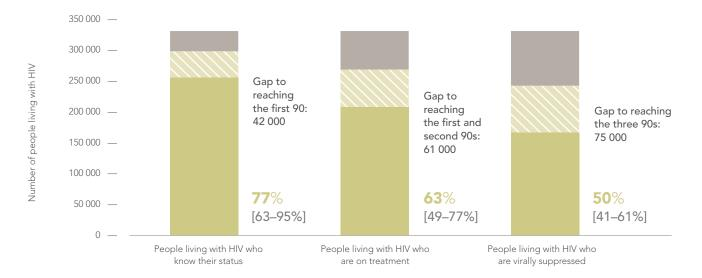
map/21/Adult%20sex%20work). q. UNAIDS National Commitments and Policy Instrument, 2018 (see http://lawsandpolicies.unaids.org/). r. National HIV testing and counselling policy. Port of Spain: Ministry of Health, Trinidad and Tobago; 2006 (www.health.gov.tt/downloads/DownloadItem.aspx?id=258). s. Cameron S, Bernard EJ. Advancing HIV justice 3: growing the global movement against HIV criminalisation. Amsterdam: HIV Justice Network; May 2019. t. Still not welcome: HIV-related travel restrictions. Geneva: UNAIDS, UNDP; 2019 (https://www.unaids. era/cites/double/file/double/file/modio.acet/thiv related travel restrictions on end

org/sites/default/files/media_asset/hiv-related-travel-restrictions-explainer_en.pdf)

HIV testing and treatment

FIGUR 10.10

HIV testing and treatment cascade, Caribbean, 2019



Source: UNAIDS special analysis, 2020 (see methods annex).



FIGUR 10.11

Estimates of gaps in knowledge of status, HIV treatment and viral suppression among people living with HIV, by sex, Caribbean, 2019



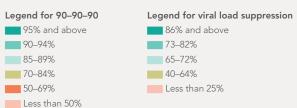
Source: UNAIDS epidemiological estimates, 2020 (see https://aidsinfo.unaids.org/); UNAIDS Global AIDS Monitoring, 2020 (see https://aidsinfo.unaids.org/).

Uptake of HIV testing and treatment services in the Caribbean is significantly higher among women living with HIV than among men living with HIV. For example, viral suppression among women living with HIV in the region is 13 percentage points higher than among their male peers. This gap is slightly smaller in the Dominican Republic and Haiti.

TABLE 10.3

90-90-90 country scorecard: Caribbean, 2019

	First 90: percentage of people living with HIV who know their status			Second 90: percentage of people who know their status who are on treatment			Third 90: percentage of people living with HIV on treatment who are virally suppressed			Viral load suppression: percentage of people living with HIV who are virally suppressed		
	All ages	Women (15 years and older)	Men (15 years and older)	All ages	Women (15 years and older)	Men (15 years and older)	All ages	Women (15 years and older)	Men (15 years and older)	All ages	Women (15 years and older)	Men (15 years and older)
Caribbean	77	85	72	81	83	78	80	82	80	50	58	45
Antigua and Barbuda	-						65	64	66			
Bahamas	-											
Barbados	90	89	91	58	57	59	89	89	88	46	45	47
Belize							65	65	67			
Cuba	85	97	83	89	92	89						
Dominica				27	35	23	62	68	57			
Dominican Republic	88	99	78	55	54	57	84	84	84	40	45	37
Grenada												
Guyana	94	96		73	83	64	87	86	88	60	68	54
Haiti	72	79	66	98		97	80	81	80	56	63	51
Jamaica							79	79	79	35	53	25
Saint Kitts and Nevis							60	73	55			
Saint Lucia				41	46	37	40	43	37			
Saint Vincent and the Grenadines							82	84	81			
Suriname	60	70	52	83	84	83	90	91	89	45	54	38
Trinidad and Tobago	_						91	91	93	67	66	71



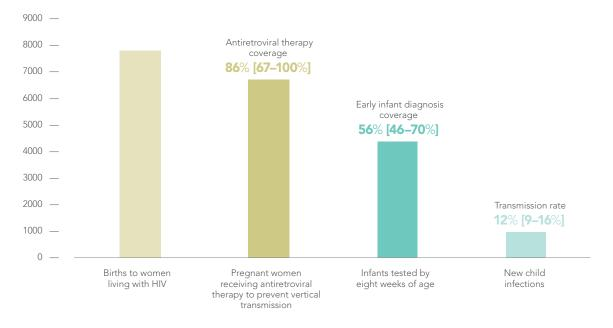


Source: UNAIDS special analysis, 2020 (see methods annex). Note: Estimates for 2019 except: Antigua and Barbuda (2017); and Belize, Grenada, Saint Kitts and Nevis, and Saint Vincent and the Grenadines (2018).

People-centred services

FIGUR 10.12

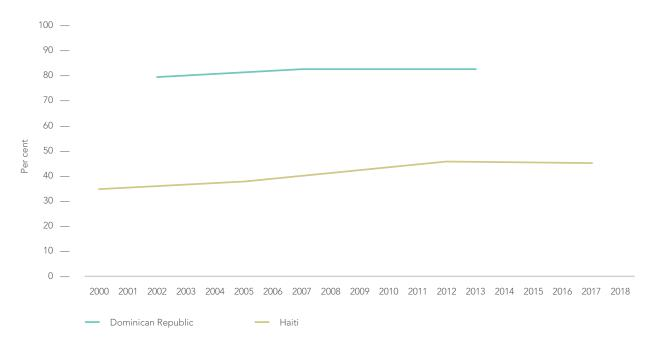
Services for pregnant women living with HIV, early infant diagnosis, number of new vertical infections and transmission rate, Caribbean, 2019



Source: UNAIDS epidemiological estimates, 2020 (see https://aidsinfo.unaids.org/); UNAIDS Global AIDS Monitoring, 2020 (see https://aidsinfo.unaids.org/).

FIGUR 10.13

Women aged 15 to 49 years who have their demand for family planning satisfied by modern methods, countries with available data, Caribbean, 2000–2017



Source: Population-based surveys, 2000-2017.

Investing to end AIDS

The resources available for HIV responses in the Caribbean peaked in 2013 and declined precipitously until 2016, followed by a recovery through 2018. HIV response resources then declined by 22%, leaving the region at just 42% of its 2020 target.

The main source of funding for HIV responses in the region is United States Government bilateral sources, which accounted for 54% of the total in 2019. Domestic resources constituted 28% of the total, the Global Fund to Fight AIDS, Tuberculosis and Malaria (the Global Fund) accounted for 16% and other international sources accounted for 1%. HIV resource availability from domestic sources increased by 38% from 2010 to 2019, while funding from United States Government bilateral sources, the Global Fund and all other international sources decreased by 19%, 30% and 92%, respectively (all trends measured in constant 2016 US dollars to control for inflation). The Global Fund is the only source that increased between 2018 and 2019.

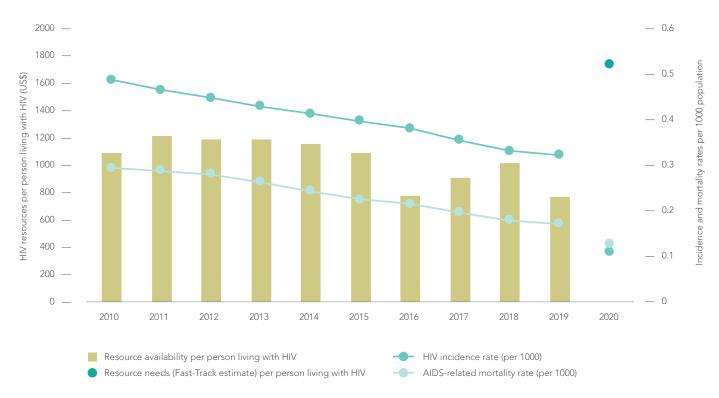
FIGUR 10.14

Resource availability for HIV by source, 2010–2019, and estimated Fast-Track resource needs in 2020, Caribbean



Source: UNAIDS epidemiological estimates, 2020 (see https://aidsinfo.unaids.org/).

FIGUR 10.15



Total HIV resource availability per person living with HIV, HIV incidence and AIDS-related mortality rates in low- and middle-income countries, Caribbean, 2010–2019 and 2020 target

Source UNAIDS financial estimates, 2020 (see http://hivfinancial.unaids.org/hivfinancialdashboards.html). Note: Resource availability per person living with HIV and resource needs are in constant 2016 US dollars.

MIDDLE EAST AND NORTH AFRICA

DATA POINTS

NEW INFECTIONS

INCREASED BY 22%

IN 2010–2019, WHILE AIDS-RELATED DEATHS REMAINED STABLE

WITH AN

INCIDENCE: PREVALENCE RATIO OF 8.2%,

THE REGION IS FAR FROM CONTROLLING ITS HIV EPIDEMIC

TWO THIRDS OF NEW INFECTIONS ARE AMONG MEN,

MOSTLY MEN WHO INJECT DRUGS AND GAY MEN AND OTHER MEN WHO HAVE SEX WITH MEN

WOMEN LIVING WITH AND AFFECTED BY HIV

REMAIN VULNERABLE, WITH LIMITED ACCESS TO SERVICES

52% OF PEOPLE LIVING WITH HIV

KNEW THEIR STATUS IN 2019, 38% WERE ACCESSING ANTIRETROVIRAL THERAPY, AND LESS THAN ONE THIRD WERE VIRALLY SUPPRESSED he HIV epidemic in the Middle East and North Africa is still growing. The estimated 20 000 [11 000–38 000] new infections in 2019 marked a 25% increase over the 16 000 [8700–31 000] new infections in 2010.

The epidemic in the region is highly concentrated among key populations and their sexual partners. People who inject drugs accounted for 43% of new HIV infections in 2019, and gay men and other men who have sex with men another 23%. Combination prevention programmes focusing on key populations need to expand, including the use of HIV self-testing to increase coverage of PrEP and HIV treatment. Women living with and affected by HIV in the region are particularly vulnerable to gender-based violence and stigma and discrimination, resulting in limited access to HIV services. Coverage of services for the prevention of mother-to-child HIV transmission is among the lowest in the world.

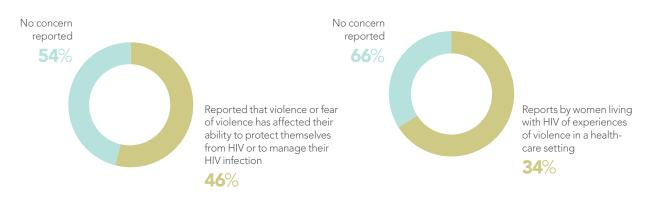
The ongoing humanitarian emergencies in the region—and the associated large-scale movements of people—present massive challenges for public health systems in general and HIV programmes in particular. Community-based organizations can play important roles in the region's HIV response, but they are constrained in many countries by limited civic space and resources. Punitive laws and widespread stigma against people living with HIV and key populations pose additional difficulties.

Ending the AIDS epidemic in the region by 2030 requires renewing political leadership, addressing gender equality, securing sufficient and sustainable financing and scaling up the implementation of innovative programmes, such as HIV selftesting and pre-exposure prophylaxis (PrEP) using rights-based and evidence-informed approaches.



FIGURE 11.1

Reports of stigma and discrimination and violence among women at risk of or living with HIV in the multicountry LEARN MENA study, April to December 2018



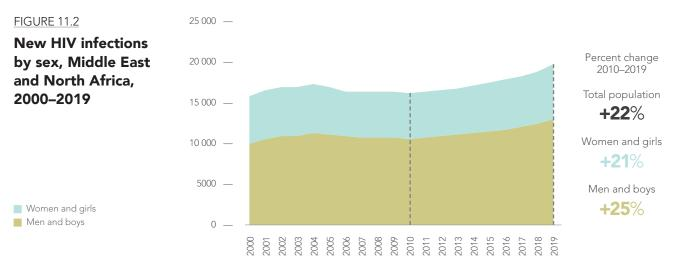
Sources: Salamander Trust, Frontline AIDS, South African Medical Research Council, MenaRosa, Positive Women's Network. ALIV[H]E in action: key examples of the action linking initiatives on violence against women and HIV everywhere(ALU/[H]E) framework. London: Salamander Trust; 2019 (https://salamandertrust.net/women and HIV everywhere(ALU/[H]E) framework. London: Salamander Trust; 2019 (https://salamandertrust.net/women and HIV everywhere(ALU/[H]E) framework. London: Salamander Trust; 2019 (https://salamandertrust.net/women and HIV everywhere(ALU/[H]E) framework. London: Salamander Trust; 2019 (https://salamandertrust.net/women and HIV everywhere(ALU/[H]E) framework. London: Salamander Trust; 2019 (https://salamandertrust.net/women and HIV everywhere(ALU/[H]E) framework. London: Salamander Trust; 2019 (https://salamandertrust.net/women and HIV everywhere(ALU/[H]E) framework. London: Salamander Trust; 2019 (https://salamandertrust.net/women and HIV everywhere(ALU/[H]E) framework. London: Salamander Trust; 2019 (https://salamandertrust.net/women and HIV everywhere(ALU/[H]E) framework. London: Salamander Trust; 2019 (https://salamander.trust.net/women and HIV everywhere(ALU/[H]E) framework. London: Salamander Trust; 2019 (https://salamander.trust.net/women and HIV everywhere(ALU/[H]E) framework. London: Salamander Trust; 2019 (https://salamander.trust.net/women and HIV everywhere(ALU/[H]E) framework. London: Salamander Trust; 2019 (https://salamander.trust.net/women and HIV everywhere(ALU/[H]E) framework. London: Salamander Trust; 2019 (https://salamander.trust.net/women and HIV everywhere(ALU/[H]E) framework. London: Salamander Trust; 2019 (https://salamander.trust.net/women and HIV everywhere(ALU/[H]E) framework. London: Salamander Trust; 2019 (https://salamander.trust.trus East and North Africa: key findings from the LEARN MENA project. LEARN MENA; 2018 (http://frontlineaids.org/wp-content/uploads/2019/02/Linkages_between_HIV_and_ gender-basaed_violence_in_MENA_original.pdf, accessed 12 June 2020). Note: LEARN MENA is a project that explores the linkages between violence against women and HIV in the Middle East and North Africa. It is led by women living with or at

higher risk of HIV. Participants reside in seven countries: Algeria, Egypt, Jordan, Lebanon, Morocco, Sudan and Tunisia

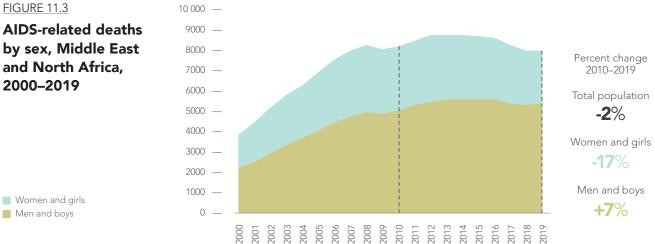
Violence is both a cause and consequence of HIV. Findings from the LEARN MENA project have reinforced existing evidence on this twoway relationship between HIV and gender-based violence, and how that violence is underpinned and sustained by inequitable gender norms. More than half (54%) of the women participating in the project said that violence or fear of violence had affected their ability to protect themselves from

acquiring HIV, and two thirds reported experiences of violence in health-care settings. Governments, development partners and civil society should ensure that women living with HIV and those affected by the epidemic are at the forefront of transformational and systematic change across all levels. There is an urgent need to review and reform laws and policies that expose women in all their diversity to gender-based violence.

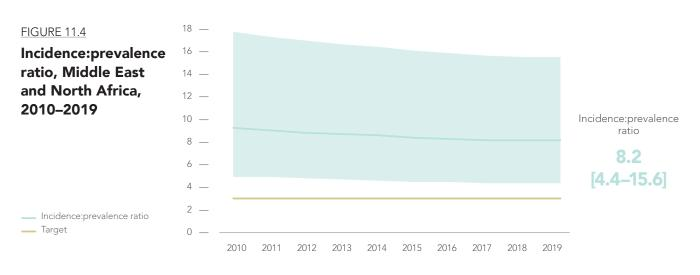
State of the epidemic



Source: UNAIDS epidemiological estimates, 2020 (see https://aidsinfo.unaids.org/).



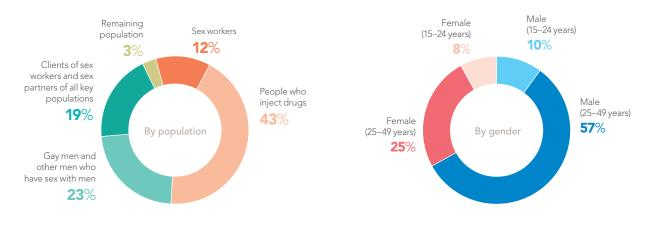




Source: UNAIDS epidemiological estimates, 2020 (see https://aidsinfo.unaids.org/).

FIGURE 11.5

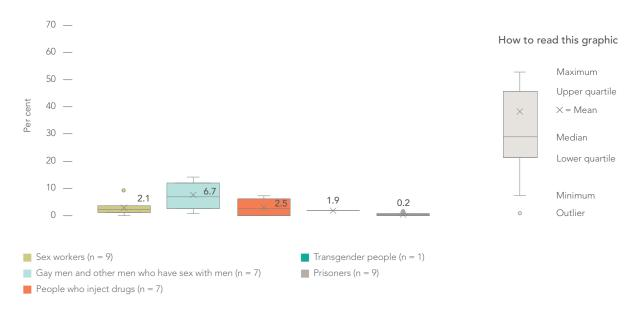
Distribution of new HIV infections by population (aged 15–49 years), Middle East and North Africa, 2019



Source: UNAIDS special analysis, 2020 (see methods annex).

FIGURE 11.6

HIV prevalence among key populations, Middle East and North Africa, 2015–2019



Source: UNAIDS Global AIDS Monitoring, 2020 (see https://aidsinfo.unaids.org/). Note: (n = number of countries reporting)

TABLE 11.1

Estimated size of key populations, Middle East and North Africa, 2018–2019

	National adult population (15+), 2018	National adult population (15+), 2019	Sex workers	Sex workers as percentage of adult population (15+)	Gay men and other men who have sex with men	Gay men and other men who have sex with men as percentage of adult population (15+)	People who inject drugs	People who inject drugs as percentage of adult population (15+)	Transgender people	Transgender people as percentage of adult population (15+)	Prisoners	Prisoners as percentage of adult population (15+)
Iran (Islamic Republic of)	62 500 000	63 200 000				0.39%	190 000	0.30%			190 000	0.30%
Kuwait	986 000	987 000									5100	0.54%
Lebanon	4 640 000	4 680 000			16 000	0.35%						
Morocco	26 300 000	26 600 000									84 000	0.32%
Oman	2 100 000	2 200 000										
Tunisia	8 800 000	8 900 000									22 000	0.25%

National population size estimate

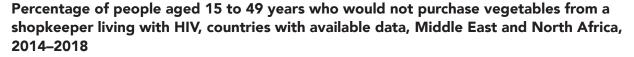
Insufficient data

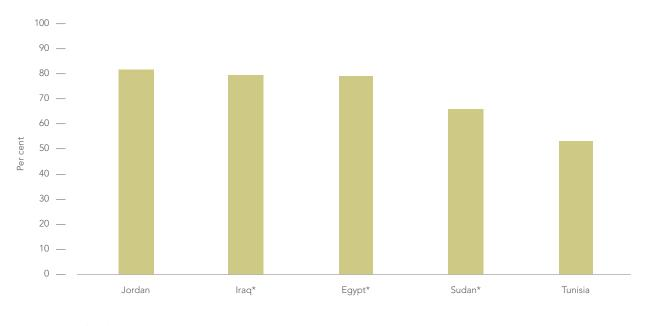
📕 No data

Sources: UNAIDS Global AIDS Monitoring, 2020 (see https://aidsinfo.unaids.org/); Spectrum Demproj module, 2020. Note: Key population size estimates shown are government-provided estimates reported in 2018–2019. Additional and alternative estimates may be available from different sources, including the Key Populations Atlas (https://kpatlas.unaids.org/), academic publications or institutional documents. See annex for more details.

Stigma and discrimination and violence

FIGURE 11.7

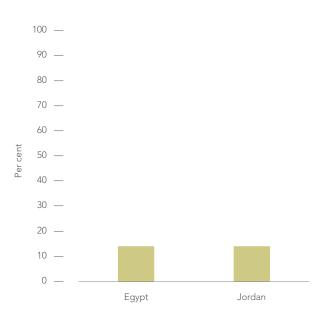




Source: Population-based surveys, 2014–2018. *Data are for women only

FIGURE 11.8

Ever-married or partnered women aged 15 to 49 years who experienced physical and/ or sexual violence by an intimate partner in the past 12 months, countries with available data, Middle East and North Africa, 2014–2018



Source: Population-based surveys, 2014–2018.

Laws and policies

TABLE 11.2

Laws and policies scorecard, Middle East and North Africa, 2019

	Criminalization of transgender people	Criminalization of sex work	Criminalization of same-sex sexual acts	Drug use or possession for	personal use an offence	Parental consent for adolescents to access HIV testing	Spousal consent for married women to access sexual and reproductive health services
Algeria	а	с	j		z	r	r
Bahrain		d	j				
Djibouti	_	е	j		m	S	
Egypt	b	b	b		n	b	b
Iran (Islamic Republic of)	b	b	b		b	b	b
lraq		f	k		0		
Jordan		g	j			r	r
Kuwait	а	h	j		а	r	r
Lebanon		h	j				
Libya	b	b	j		b	t	r
Morocco	ab	b	b		b	b	b
Oman	b	b	b		b	b	b
Qatar		b	j		b		
Saudi Arabia	b	b	j		b	b	b
Somalia	-	ab	j				
Sudan		i	j		р	а	а
Syrian Arab Republic	а	а	j			а	а
Tunisia	b	b	b		b	b	b
United Arab Emirates	а		j		q		а
Yemen			j				
	Criminalized and/or prosecuted	Any criminalization or punitive regulation of sex work	Death penalty Imprisonment or no penalty specified Data not available	Compulsory detention for drug offences	Data not available	Yes, for adolescents younger than 18 Yes, for adolescents younger than 14 or 16 Yes, for adolescents younger than 12 No Data not available	Yes No Data not available
La	aws penalizing same-sex sr				use of or reg Possessio	ssion of drugs for persona r consumption are not pur gulations n of drugs for personal us ion is specified as a non-c	hished by laws e or drug use or
		Possession of dru	gs for personal use or d	ug use or			

Possession of drugs for personal use or drug use or consumption are specified as a criminal offence

Laws criminalizing the transmission of, non-disclosure of or exposure to HIV	Laws or policies restricting the entry, stay and residence of people living with HIV (a, j)	Mandatory HIV testing for marriage, work or residence permits or for certain groups			
а		r			
u		у			
v					
b		b			
b		b			
		аа			
а		r			
		b			
b		b			
b		b			
w		b			
a v		b			
a		a			
a b		a b			
а		a			
a		a			
Yes No, but prosecutions exist based on general criminal laws No Data not available	Require HIV testing or disclosure for some permits No restrictions Data not available	Yes No Data not available			
Deport, prohibit short- and stav and require HIV testing		t- and/or long-stay and rec			

long-stay and require HIV testing or disclosure for some permits

Prohibit short- and/or long-stay and require HIV testing or disclosure for some permits

a. UNAIDS National Commitments and Policy Instrument, 2017 (see http://lawsandpolicies.unaids.org/). b. UNAIDS National Commitments and Policy Instrument, 2019 (see http://lawsandpolicies.unaids.org/).

c. Algeria. Code Penal. Article 343 (https://www.wipo.int/edocs/lexdocs/laws/fr/dz/dz020fr.pdf). d. Bahrain. Bahrain Penal Code, 1976. Article 326 (https://www.unodc.org/res/cld/document/bhr/1976/

e. Djibouti. Penal Code of Djibouti, 1995 (https://xor.org.za/resource-centre/penal-code-ofdjibouti-1995/view)

f. Iraq. Combating Prostitution Law No. 8 of 1988. Article 2 (gjpi.org/2010/02/20/combating-prostitution-law-no-8-of-1988/).

g. Jordan. The Penal Code for the Year 1960. English translation prior to 2011 amendments. Article 310 (http://www.ahtnc.org.jo/sites/default/files/penal_code.pdf).

h. Overview of trafficking and prostitution laws in the Middle East and Africa. London: Thomsor Reuters Foundation; 2012 (https://www.trust.org/contentAsset/raw-data/1035fde5-b945-49ed-8cd4-

166bc1ec156b/file)

i. Sudan. The Penal Code, 1991 (https://www.ecoi.net/en/file/local/1219135/1329 1202725629 sb106sud-criminalact1991.pdf).

j. Mendos LR. State-sponsored homophobia 2019. 13th ed. Geneva: ILGA: 2019.

k. Carroll A, Mendos LR. State-sponsored homophobia. A world survey of sexual orientation laws criminalisation, protection and recognition. Geneva: ILGA; 2017 (https://ilga.org/downloads/2017/ ILGA_State_Sponsored_Homophobia_2017_WEB.pdf).

I. Bahrain. Law No. 15 of 2007 with Respect to Narcotic Drugs and Psychotropic Substances. Article 2 (https://www.nhra.bh/Departments/LAU/).

m. Djibouti. Penal Code of Djibouti. Articles 355-359 (https://acjr.org.za/resource-centre/penal-code-ofdiibouti-1995/view)

n. Egypt. Law No. 122 of 1989 Amending Certain Provisions of Decree–Law No. 182 of 1960 Concerning the Control of Narcotic Drugs and Regulation of their Utilization and Trade in Them. Article 7 (https:// www.unodc.org/res/cld/document/egy/law-no-122-of-1989_html/egypt-law_122-89.pdf).

o. Iraq. Law No. 11 of 1988: Law on Narcotic Drugs and Psychotropic Substances.

Iraq. Law No. 11 of 1988: Law on Narcotic Drugs and Psychotropic Substances.
 p. Sudan. Narcotic Drugs and Psychotropic Substances Act, 1994. Article 12.
 q. United Arab Emirates. Federal Law 14, 1995 (https://www.unodc.org/res/cld/document/are/federal-law-no-14-of-1995_html/UAE-fedlaw_14-95.pdf).
 r. UNADS National Commitments and Policy Instrument, 2018 (see http://lawsandpolicies.unaids.org/).

s. Djibouti. Décret N° 2008-0182/PR/MS portant Institution des Normes et Directives en Matière de Conseil Dépistage Volontaire du VIH/SIDA en République de Djibouti. Article 19 (https://www.ilo.org/ dyn/natlex/natlex4.detail?p_lang=en&p_isn=79215). t. Libya. HIV testing guidelines, 2010.

u. Bahrain. 2017 law on the protection of society against HIV.

v. Cameron S, Bernard EJ. Advancing HIV justice 3: growing the global movement against HIV criminalisation. Amsterdam: HIV Justice Network; May 2019.

w. Bernard EJ, Cameron S. Advancing HIV justice 2. Building momentum in global advocacy against HIV criminalisation. Brighton and Amsterdam: HIV Justice Network, GNP+; 2016 (https://www.scribd. com/doc/312008825/Advancing-HIV-Justice-2-Building-momentum-inglobal-advocacy-against-HIVcriminalisation).

x. Still not welcome: HIV-related travel restrictions. Geneva: UNAIDS, UNDP; 2019 (https://www.unaids.

org/sites/default/files/media_asset/hiv-related-travel-restrictions-explainer_en.pdf). y. UNGASS country progress report: Kingdom of Bahrain. Reporting period: January 2012–December 2013. Kingdom of Bahrain; 2014 (http://www.unaids.org/sites/default/files/country/documents/BHR_ narrative_report_2014.pdf).

z. Algeria. The Law N. 04-18 on the Prevention and Repression of Illicit Use and Trafficking of Narcotic Drugs and Substances Psychotropics (https://sherloc.unodc.org/cld/en/legislation/dza/loi_no__04-18_relative_a_la_prevention_et_a_la_repression_de_lusage_et_du_traffic_illicites_de_stupefiants/ chapitre_iii/articles_12-28/loi_04-18.html).

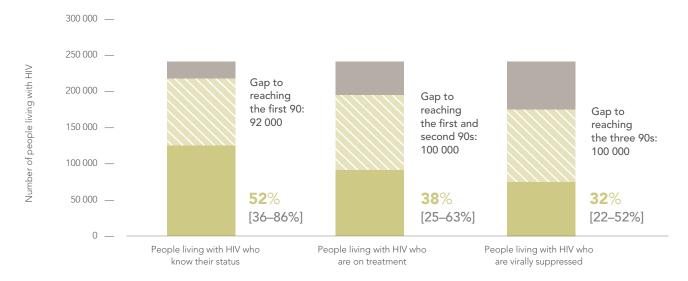
chaptre_lii/articles_l2-26/i0_U4-18.html).
aa. Jordan. Law on Residency, No. 24 (https://www.refworld.org/docid/3ae6b4ed4c.html); The Jordanian Constitution (https://www.refworld.org/pdfid/3ae6b53310.pdf); Civil Servant Policy no 82 (https://www. ilo.org/dyn/natlex/natlex4.detail?p_lang=en&p_isn=95849&p_country=JOR&p_count=1); Work Law no 8 (https://www.ilo.org/dyn/natlex/docs/WEBTEXT/45676/65048/E96JOR01.htm).
ab. Aboutaieb, Pr Rachid and Pr Abderrachid Chakri, Revue de l'environnement législatif et

réglementaire lié au VIH/Sida au Maroc, 2016.

HIV testing and treatment

FIGURE 11.9

HIV testing and treatment cascade, Middle East and North Africa, 2019

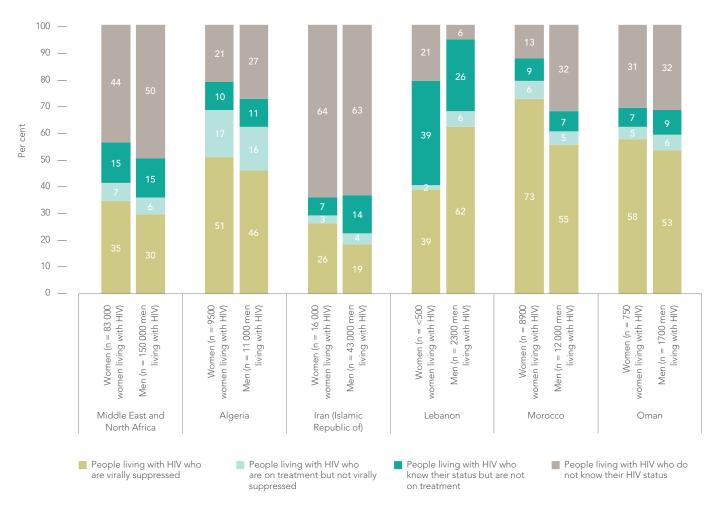


Source: UNAIDS special analysis, 2020 (see methods annex).



FIGURE 11.10

Gaps in knowledge of status, HIV treatment and viral suppression by sex, countries with estimates for all three 90–90–90 targets, Middle East and North Africa, 2019



Source: UNAIDS epidemiological estimates, 2020 (see https://aidsinfo.unaids.org/).

Knowledge of HIV status, treatment access and viral suppression varies between men and women living with HIV in the region. Access to testing and treatment services is improving in some countries, such as Algeria and Morocco, but due to poor service coverage in several other countries, only 38% [25–63%] of people living with HIV in the region were accessing antiretroviral therapy in 2019.

TABLE 11.3

90-90-90 country scorecard, Middle East and North Africa, 2019

	First 90: percentage of people living with HIV who know their status			Second 90: percentage of people who know their status who are on treatment			Third 90: percentage of people living with HIV on treatment who are virally suppressed			Viral load suppression: percentage of people living with HIV who are virally suppressed		
	All ages	Women (15 years and older)	Men (15 years and older)	All ages	Women (15 years and older)	Men (15 years and older)	All ages	Women (15 years and older)	Men (15 years and older)	All ages	Women (15 years and older)	Men (15 years and older)
Middle East and North Africa	52	56	50	73	73	71	83	84	83	32	35	30
Algeria	76	79	73	88	87	85	75	74	74	50	51	46
Bahrain												
Djibouti	80	83	94	47	53	39	78	79	79	30	35	29
Egypt												
Iran (Islamic Republic of)	37	36	37	67	81	61	85	91	83	21	26	19
Iraq												
Jordan												
Kuwait												
Lebanon	91	79	94	69	51	72	92	96	91	58	39	62
Libya												
Morocco	77	87	68	91	90	89	92	92	92	64	73	55
Oman	69	69	68	88	90	86	90	93	90	55	58	53
Qatar												
Saudi Arabia												
Somalia							73	73	73	24	28	22
Sudan	38	39	40	60	54	62						
Syrian Arab Republic												
Tunisia	20	32	16	98	98	98						
United Arab Emirates												
Yemen	22	36	17	100	100	100						

 Legend for 90–90–90
 Legend for viral load suppression

 95% and above
 86% and above

 90–94%
 73–82%

 85–89%
 65–72%

 70–84%
 40–64%

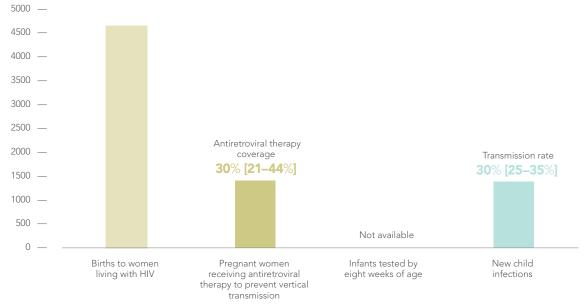
 50–69%
 Less than 25%
 Less than 50%

Source: UNAIDS special analysis, 2020 (see methods annex). Note: Estimates for 2019 except: Djibouti and Yemen (2018).

People-centred services

FIGURE 11.11

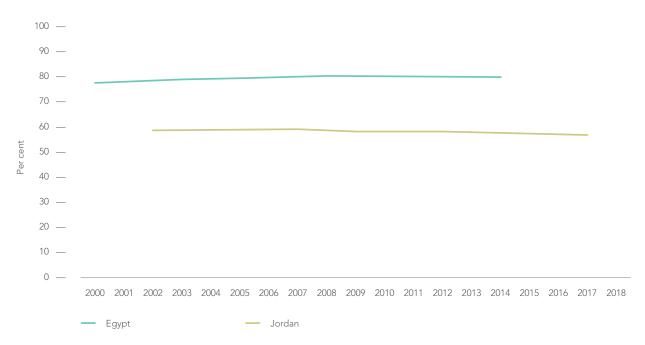
Services for pregnant women living with HIV, early infant diagnosis, number of new vertical infections and transmission rate, Middle East and North Africa, 2019



Source: UNAIDS epidemiological estimates, 2020 (see https://aidsinfo.unaids.org/); UNAIDS Global AIDS Monitoring, 2020 (see https://aidsinfo.unaids.org/).

FIGURE 11.12

Women aged 15 to 49 years who have their demand for family planning satisfied by modern methods, countries with available data, Middle East and North Africa, 2000–2018



Source: Population-based surveys, 2000–2018. Note: Data for Jordan for 2017–2018 are for currently married women only.

FIGURE 11.13

Availability of harm reduction services and HIV prevalence among people who inject drugs, select countries with available data, Middle East and North Africa, 2019

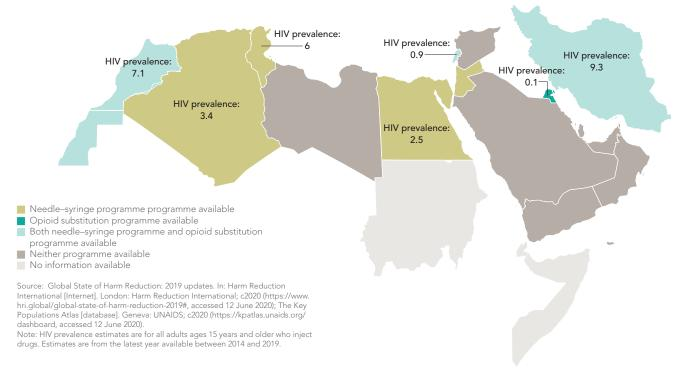
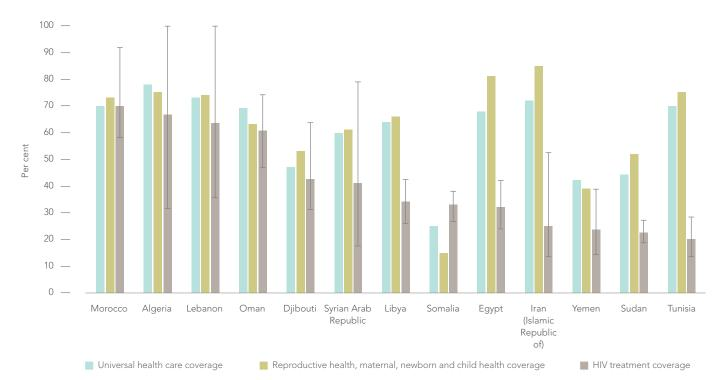


FIGURE 11.14

Antiretroviral therapy coverage among people living with HIV and universal health coverage, Middle East and North Africa, 2019



Source: The Global Health Observatory [database]. Geneva: WHO; c2020 (https://www.who.int/data/gho/data/major-themes/universal-health-coverage-major). Notes: The Universal Health Coverage Index is a measure of Sustainable Development Goal Indicator 3.8.1, which is coverage of essential health services (defined as the average coverage of essential services based on tracer interventions that include reproductive, maternal, newborn and child health, infectious diseases, noncommunicable diseases, and service capacity and access among the general and most disadvantaged population). Average availability of recent primary data (since 2010) across tracer indicators was used to compute the Universal Health Care Coverage Index. For more information, please see: https://apps.who.int/gho/portal/uhc-service-coverage-v3.jsp

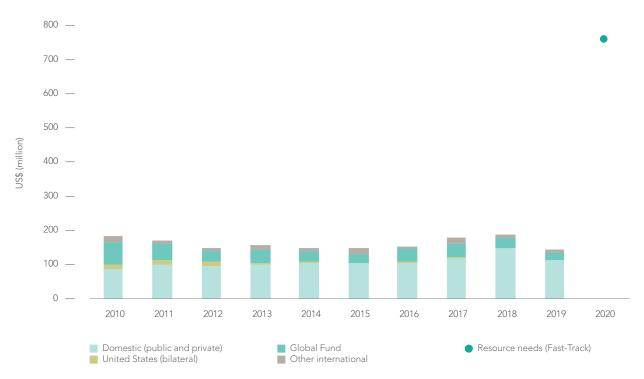
Investing to end AIDS

Funding in 2019 for HIV responses in the region was just 19% of the 2020 target. Financing steadily increased between 2015 and 2018, followed by a 23% decline between 2018 and 2019.

Domestic funding accounted for 77% of total HIV financing in 2019. The Global Fund to Fight AIDS, Tuberculosis and Malaria (the Global Fund) provided 14%, the United States Government provided 2% and other international sources provided 7% of the total. The HIV resource availability from domestic sources increased (after controlling for inflation by comparing constant 2016 US dollars) by 28% from 2010 to 2019, while the resources from the United States government, the Global Fund and all other international sources decreased by 80%, 69% and 30%, respectively.

FIGURE 11.15





Source: UNAIDS financial estimates, 2020 (see http://hivfinancial.unaids.org/hivfinancialdashboards.html).

FIGURE 11.16



Total HIV resource availability per person living with HIV, HIV incidence and AIDS-related mortality rates in low- and middle-income countries, Middle East and North Africa, 2010–2019 and 2020 target

Source UNAIDS financial estimates, 2020 (see http://hivfinancial.unaids.org/hivfinancialdashboards.html). Note: Resource availability per person living with HIV and resource needs are in constant 2016 US dollars.

EASTERN EUROPE AND CENTRAL ASIA



94% OF PREGNANT WOMEN

LIVING WITH HIV IN THE REGION ARE ACCESSING ANTIRETROVIRAL THERAPY

SINCE 2010, NEW HIV INFECTIONS IN THE REGION HAVE

AND AIDS-RELATED DEATHS HAVE INCREASED 24%

48% OF INFECTIONS

IN THE REGION ARE AMONG PEOPLE WHO INJECT DRUGS

AMONG WOMEN WHO HAVE NEWLY ACQUIRED HIV, NEARLY

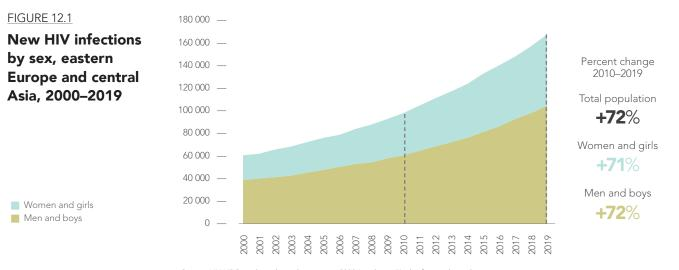
TWO THIRDS INJECT DRUGS OR SELL SEX astern Europe and central Asia is one of only three regions where the HIV epidemic is growing. In 2019, the incidence:prevalence ratio of 10.1 was higher than in any other region. There is an urgent need to scale up HIV prevention services, especially in the Russian Federation, and there is a large gap between HIV testing and treatment initiation. Just 63% [52–71%] of people living with HIV who know their HIV status in the region are on treatment, leaving only 41% [34–46%] of all people living with HIV in the region virally suppressed.

Key populations and their sexual partners are disproportionately impacted, accounting for 99% of new HIV infections in 2019. High levels of stigma and discrimination faced by lesbian, gay, bisexual, transgender and intersex (LGBTI) people and people living with HIV impede the provision of effective combination HIV prevention services. High levels of physical, sexual and emotional violence towards women and girls are also significant barriers to HIV services.

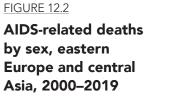
Major efforts are needed to reverse current trends, including increased provision of community-led HIV services—such as HIV self-testing, harm reduction and pre-exposure prophylaxis (PrEP)—that are focused on the most affected groups. Community-based organizations require increased capacitybuilding support and adequate funding to play their critical role. Improved domestic funding of the national HIV response is also required to minimize dependence on international donors, particularly for key populations programming.

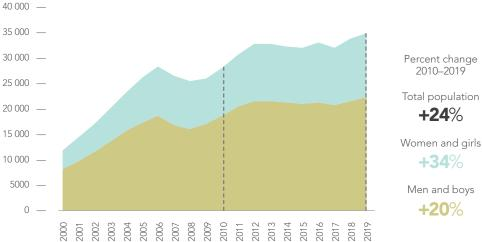


State of the epidemic



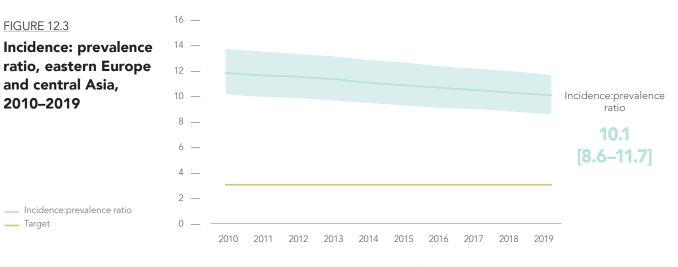
Source: UNAIDS epidemiological estimates, 2020 (see https://aidsinfo.unaids.org/).





Women and girlsMen and boys





Source: UNAIDS epidemiological estimates, 2020 (see https://aidsinfo.unaids.org/).

FIGURE 12.4

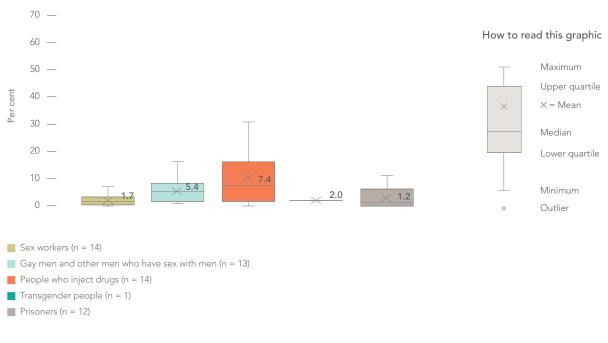
Transgender Transgender Clients of sex workers and sex (25-49 years) (15-24 years) Remaining population partners of all key populations 0.4% 0.7% Cis male Cis female 1% (15–24 years) (15–24 years) 20% Transwomen Sex workers 8% 6% 1% 8% Cis male (25-49 years) Gay men and By population By gender 55% other men who have sex with men People who 22% inject drugs Cis female (25-49 years) **48**% 30%

Distribution of new HIV infections by population (aged 15–49 years), eastern Europe and central Asia, 2019

Source: UNAIDS special analysis, 2020 (see methods annex).

FIGURE 12.5

HIV prevalence among key populations, eastern Europe and central Asia, 2015–2019



Source: UNAIDS Global AIDS Monitoring, 2020 (see https://aidsinfo.unaids.org/). Note: (n=number of countries reporting) TABLE 12.1

Estimated size of key populations, eastern Europe and central Asia, 2018–2019

	National adult population (15+), 2018	National adult population (15+), 2019	Sex workers	Sex workers as percentage o adult population (15+)	Gay men and other men who have sex with men	Gay men and other men who have sex with men as percen of adult population (15+)	People who inject drugs	People who inject drugs as percentage of adult population (15+)	Transgender people	Transgender people as percentage of adult population (15+)	Prisoners	Prisoners as percentage of adult population (15+)
Albania	2 460 000	2 470 000									2800	0.11%
Armenia	2 350 000	2 340 000	4600	0.20%	16 000	0.69%	9000	0.38%				
Azerbaijan	7 740 000	7 760 000	32 000	0.41%		0.31%	60 000	0.78%				
Belarus	9 440 000	9 540 000										
Georgia	3 200 000	3 200 000			19 000	0.58%					10 000	0.31%
Kazakhstan	13 300 000	13 300 000	21 000	0.16%								
North Macedonia	5 700 000	5 800 000					6800	0.39%			2300	0.13%
Tajikistan	1 750 000	1 760 000	18 000	0.30%								
Ukraine	37 900 000	37 700 000	87 000	0.23%	180 000	0.47%	350 000	0.92%			53 000	0.14%

National population size estimate Local population size estimate

Insufficient data

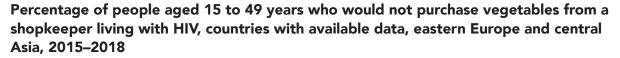
Sources: UNAIDS Global AIDS Monitoring, 2020 (see https://aidsinfo.unaids.org/); Spectrum Demproj module, 2020. Note: Estimates shown are government-provided estimates reported in 2018–2019. Additional and alternative estimates may be available from different sources, including the Key Populations Atlas (https://kpatlas.unaids.org/), academic publications or institutional documents.

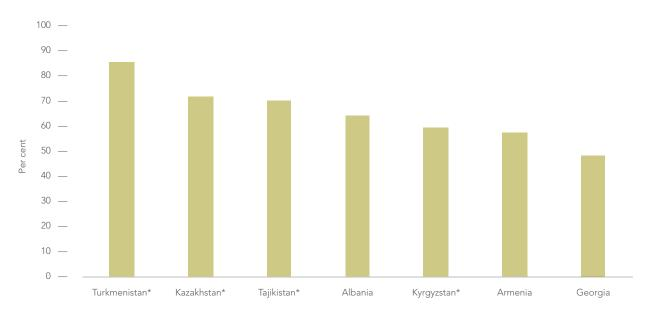
📕 No data



Stigma and discrimination and violence

FIGURE 12.6

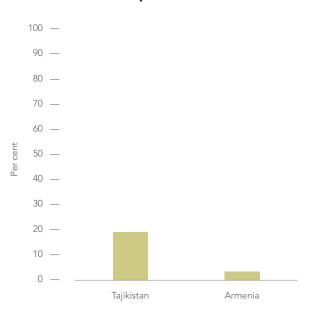




*Data are for women only. Source: Population-based surveys, 2015–2018.

FIGURE 12.7

Ever-married or partnered women aged 15 to 49 years who experienced physical and/ or sexual violence by an intimate partner in the past 12 months, countries with available data, eastern Europe and central Asia, 2015–2017



Source: Population-based surveys, 2015–2017.

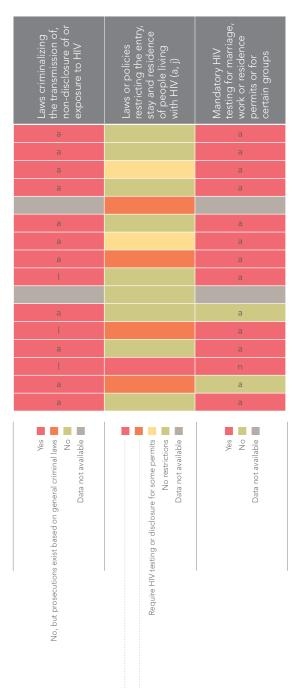
Laws and policies

TABLE 12.2

Laws and policies scorecard, eastern Europe and central Asia, 2019

	Criminalization of transgender people	Criminalization of sex work	Criminalization of same-sex sexual acts	Drug use or possession for personal use an offence	Parental consent for adolescents to access HIV testing	Spousal consent for married women to access sexual and reproductive health services
Albania	а	а	а	а	а	а
Armenia	а	а	а	а	а	а
Azerbaijan	а	b	а	i	р	а
Belarus	а	а	а	а	а	а
Bosnia and Herzegovina		с	h			
Georgia	а	а	а	а	а	а
Kazakhstan	а	d	а	j	а	а
Kyrgyzstan	а	а	а	а	а	а
Montenegro	а	а	а	а	а	а
North Macedonia		g	h			
Republic of Moldova	а	е	а	а	а	а
Russian Federation	а	f	h	k	а	а
Tajikistan	а	а	а	а	а	а
Turkmenistan			h			
Ukraine	а	а	а	а	а	а
Uzbekistan	а	а	h	0	q	а
	Criminalized and/or prosecuted Neither criminalized nor prosecuted Data not available	Any criminalization or punitive regulation of sex work Sex work is not subject to punitive regulations or is not criminalized Issue is determined/differs at the subnational level Data not available	Death penalty Death penalty Imprisonment or no penalty specified Data not available	L		
La	aws penalizing same-sex so r	minalized or ic legislation		ession of drugs for personal us amption is specified as a non-o	-	

Possession of drugs for personal use or drug use or consumption are specified as a criminal offence



Deport, prohibit short- and/or long-stay and require HIV testing or disclosure for some permits

Prohibit short- and/or long-stay and require HIV testing or disclosure for some permits

Sources a. UNAIDS National Commitments and Policy Instrument, 2019 (see http://lawsandpolicies.unaids.org/). b. Azerbaijan. Code of the Azerbaijan Republic on Administrative Violations, 2000 (https://www. legislationline.org/download/id/3439/file/Azerbaijan_Code%20on%20Administrative%20offences_2000_

eng.pdf). c. Bosnia and Herzegovina. The Criminal Code of Bosnia and Herzegovina (https://www.legislationline.org/download/id/8499/file/CC_BiH_am2018_eng.pdf).
d. Kazkhstan. Criminal Code. Article 309.
e. The Republic of Moldova. Criminal Code. Article 220.

f. The Russian Federation. The Criminal Code of the Russian Federation. No. 63–Fz of 13 June 1996.

Article 241 (http://www.wipo.int/edocs/lexdocs/laws/en/ru/ru080en.pdf). g. North Macedonia. Law on Misdemeanors against the Public Order. Article 19 (https://www.refworld.

org/pdfid/5aa126e07.pdf). h. Mendos LR. State-sponsored homophobia 2019. 13th ed. Geneva: ILGA: 2019.

... UNAIDS National Commitments and Policy Instrument, 2017 (see http://lawsandpolicies.unaids.org/). j. Kazakhstan. Penal Code. Article 296 (https://www.unodc.org/res/cld/document/penal-code_html/

New_penal_code.pdf). k. The Russian Federation. The Criminal Code of the Russian Federation. No. 63–Fz of 13 June 1996. Article 228, amended in 2012 (http://www.wipo.int/edocs/lexdocs/laws/en/ru/ru080en.pdf)

Anticle 226, america in 2012 (http://www.wipb.in/deddcs/ieks/deds/ieks/en/uh/dedden.pdi).
I. Cameron S, Bernard EJ. Advancing HIV justice 3: growing the global movement against HIV criminalisation. Amsterdam: HIV Justice Network; May 2019.
m. Still not welcome: HIV-related travel restrictions. Geneva: UNAIDS, UNDP; 2019 (https://www.unaids.org/sites/default/files/media_asset/hiv-related-travel-restrictions-explainer_en.pdf).
n. Turkmenistan. Law of Turkmenistan on the Prevention of the Spread of Diseases Caused by the

Human Immunodeficiency Virus (HIV), 2016. Article 13 (http://www.parahat.info/law/2016-04-06-zakon-turkmenistana-oprotivodeystvii-rasprostraneniyu-zabolevaniya-vyzyvaemogo-virusom-immunodeficitacheloveka-vich-infekciya). o. Uzbekistan. Criminal Code of the Republic of Uzbekistan (https://www.ctbto.org/fileadmin/user_

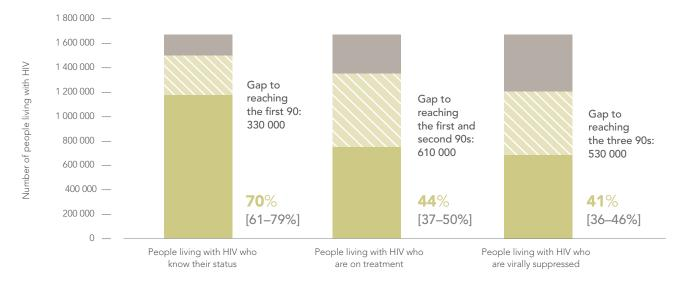
upload/pdf/Legal_documents/national_provisions/Uzbekistan_CriminalCode_220994.pdf). p. Azerbaijan Laws of the Republic of Azerbaijan dated October 17, 2014 No. 1070-IVQD, April 5, 2016 No. 197-VQD, May 4, 2018 No. 1131-VQD (http://ecuo.org/mvdev/wp-content/uploads/sites/4/2016/09/ AIDS-zakon.pdf).

AIDS-zakon.pdg, q. Analytical review of the legislation of the Republic of Uzbekistan on human rights in the context of HIV / AIDS. - Tashkent. National Center of the Republic of Uzbekistan for human rights. 2019.40 p. (https://www.unodc.org/documents/centralasia/2019/_RU_12.02.pdf).

HIV testing and treatment

FIGURE 12.8

HIV testing and treatment cascade, eastern Europe and central Asia, 2019



Source: UNAIDS special analysis, 2020 (see methods annex).


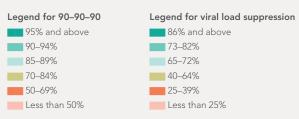


TABLE 12.3

90-90-90 country scorecard: eastern Europe and central Asia, 2019

	First 90: percentage of people living with HIV who know their status			Second 90: percentage of people who know their status who are on treatment			Third 90: percentage of people living with HIV on treatment who are virally suppressed			Viral load suppression: percentage of people living with HIV who are virally suppressed		
	All ages	Women (15 years and older)	Men (15 years and older)	All ages	Women (15 years and older)	Men (15 years and older)	All ages	Women (15 years and older)	Men (15 years and older)	All ages	Women (15 years and older)	Men (15 years and older)
Eastern Europe and central Asia	70	72	69	63	66	59	93	93	93	41	44	38
Albania	71	86	66	60	64	58	79	81	78	34	44	30
Armenia	75	75	75	83	85	80	88	93	86	55	59	52
Azerbaijan	70	60	74	75	83	71	81	90	76	42	45	40
Belarus							75	75	75	48	49	47
Bosnia and Herzegovina												
Georgia	64	60	66	87	91	86	91	91	91	51	49	52
Kazakhstan	77	93	68	68	73	64	80	80	80	42	55	35
Kyrgyzstan	62	73	54	64	70	56	82	86	79	33	44	24
Montenegro	66	64	67	74	75	74	94	100	93	46	48	46
North Macedonia							93	100	93			
Republic of Moldova	64	79	56	71	74	69	84	85	83	38	49	32
Russian Federation												
Tajikistan	63	97	48	82	89	73	73	76	70	37	65	25
Turkmenistan												
Ukraine	67	70	65	80	82	78	95	95	95	51	54	48
Uzbekistan*												

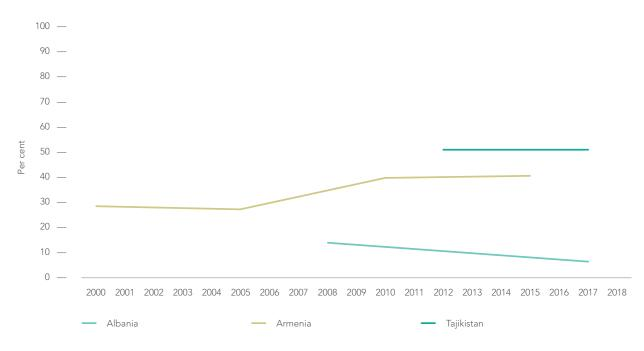


* Unable to reconcile final estimates in time for the final report Source: UNAIDS special analysis, 2020 (see methods annex). Note: Estimates for 2019 except: North Macedonia (2017).

People-centred services

FIGURE 12.9

Women aged 15 to 49 years who have their demand for family planning satisfied by modern methods, countries with available data, eastern Europe and central Asia, 2000–2018

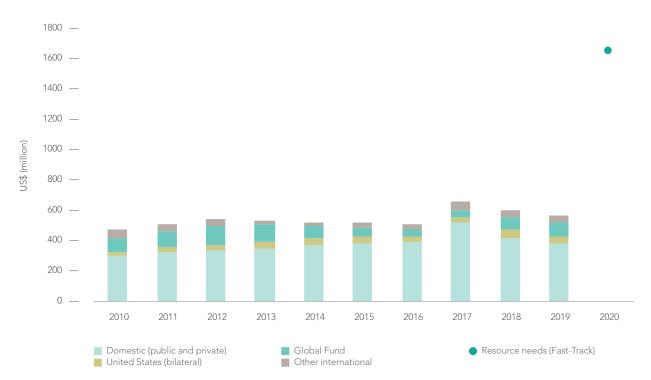


Source: Population-based surveys, 2000–2018.



Investing to end AIDS

FIGURE 12.10



Resource availability for HIV by source, 2010–2019, and estimated Fast-Track resource needs in 2020, eastern Europe and central Asia

Source: UNAIDS financial estimates, 2020 (see http://hivfinancial.unaids.org/hivfinancialdashboards.html).

Funding for HIV responses in eastern Europe and central Asia (excluding the Russian Federation) peaked in 2017, before declining by 14% between 2017 and 2019, leaving the region at just 56% of its 2020 resource target.

The main funding source for the region's HIV response is domestic funding, accounting for 67% of the total in 2019. That same year, United States Government bilateral sources provided 10% of the total, the Global Fund to Fight AIDS, Tuberculosis and Malaria (the Global Fund) provided 15% and other international donors provided 9%.

HIV response funding from domestic sources increased by 24% from 2010 to 2019, while contributions from the Global Fund and all other international sources decreased by 10% (all trends are measured in constant 2016 US dollars to control for inflation). Bilateral United States Government funding tripled during the nine-year period.

The longer term trends obscure a recent decline in resources for HIV responses. Between 2017 and 2019, increased contributions from United States Government bilateral and Global Fund sources of 2% and 6%, respectively, were outweighed by decreases in domestic resource availability and financing from other international sources of 9% and 10%, respectively. The Global Fund was the only source that increased its funding between 2018 and 2019.

FIGURE 12.11

Total HIV resource availability per person living with HIV, HIV incidence and AIDS-related mortality rates in low- and middle-income countries, eastern Europe and central Asia, 2010–2019 and 2020 target



Source UNAIDS financial estimates, 2020 (see http://hivfinancial.unaids.org/hivfinancialdashboards.html). Note: Resource availability per person living with HIV and resource needs are in constant 2016 US dollars.

WESTERN AND CENTRAL EUROPE AND NORTH AMERICA

DATA POINTS

LOW HIV INCIDENCE AND HIGH TREATMENT COVERAGE HAVE SEEN THE REGION ACHIEVE THE

INCIDENCE: PREVALENCE RATIO BENCHMARK OF 3.0

MORE THAN 4 IN 5 PEOPLE LIVING WITH HIV

ARE ON TREATMENT, AND 2 IN 3 ARE VIRALLY SUPPRESSED

HIV PREVALENCE REMAINS HIGH AMONG KEY POPULATIONS,

INCLUDING TRANSGENDER PEOPLE (6.9%) AND GAY MEN AND OTHER MEN WHO HAVE SEX WITH MEN (5.8%)

KEY POPULATIONS AND THEIR SEX PARTNERS ACCOUNTED FOR

96% OF HIV INFECTIONS IN THE REGION IN 2019

Strong HIV responses in most of western and central Europe and North America have seen this high-income region achieve an incidence:prevalence ratio of 3.0, which signals steady reductions in new HIV infections and that most people living with HIV are accessing treatment and living long and healthy lives.

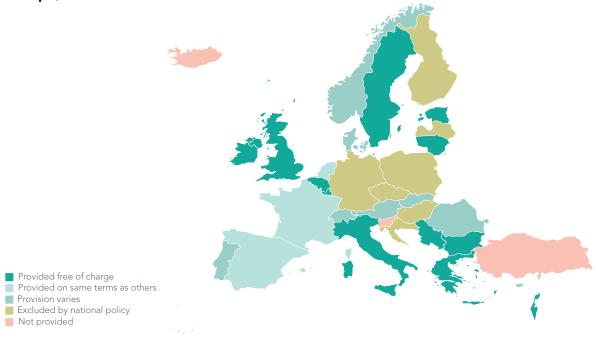
HIV testing and treatment coverage in the region is approaching the 2020 targets, with 88% [70–100%] of people living with HIV knowing their HIV status, 81% [62–98%] on treatment and 67% [53–80%] with durably suppressed viral loads. High coverage of pre-exposure prophylaxis (PrEP) in several cities of the region has contributed to reductions in new HIV infections among gay men and other men who have sex with men.

This aggregate success obscures many challenges. In western and central Europe, undocumented migrants living in insecure and precarious situations have less access to HIV services, including HIV treatment (Figure 13.1) and new prevention tools (such as PrEP). In the United States of America, black and Latino people are disproportionately affected by HIV, with HIV diagnosis rates that are several-fold higher than among whites and Asians (Figure 13.2).

Gay men and other men who have sex with men accounted for nearly two thirds of new HIV infections in the region in 2019. More than one third (36%) of total infections were among young gay men and other men who have sex with men (aged 15 to 24 years).

FIGURE 13.1

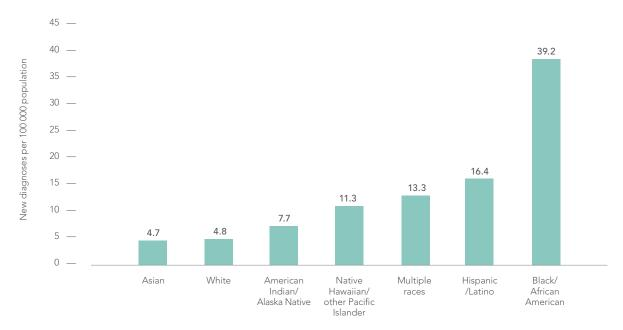
Access to antiretroviral therapy for undocumented migrants, western and central Europe, 2018



Source: HIV and migrants: monitoring implementation of the Dublin Declaration on partnership to fight HIV/AIDS in Europe and Central Asia (2018 progress report). Stockholm: European Centre for Disease Prevention and Control; 2019 (https://www.ecdc.europa.eu/en/publications/hiv-migrants-monitoring-implementation-dublindeclaration-2018-progress-report).

Note: the "key" indicator that best describes the experience of access to treatment for undocumented migrants (as identified by countries) is recorded.

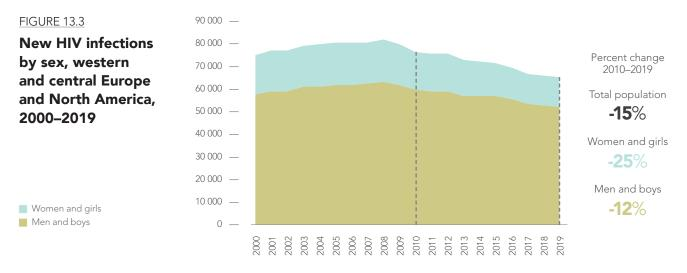
FIGURE 13.2



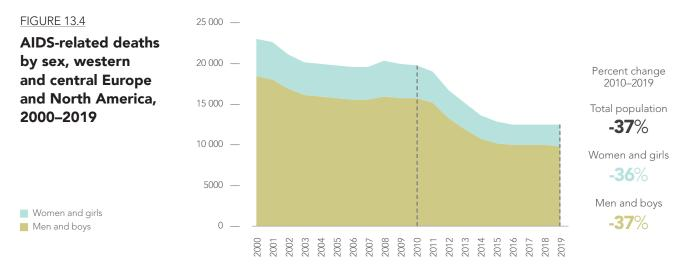
Rate of new HIV diagnoses in the United States of America, by ethnic group, 2018

Source: Diagnoses of HIV Infection in the United States and Dependent Areas, 2018: Diagnoses [database]. Last reviewed 7 May 2020. Atlanta: United States Centers for Disease Control and Prevention; 2020 (https://www.cdc.gov/hiv/library/reports/hiv-surveillance/vol-31/content/diagnoses.html#data). Note: Rates of new HIV diagnoses per 100 000 population

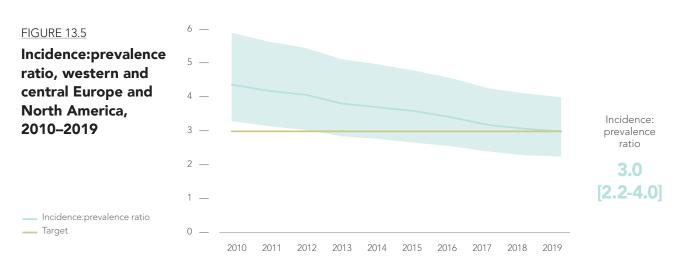
State of the epidemic



Source: UNAIDS epidemiological estimates, 2020 (see https://aidsinfo.unaids.org/).



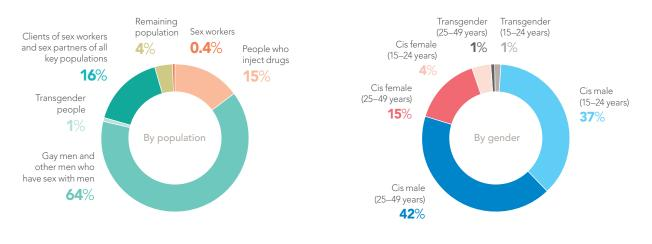
Source: UNAIDS epidemiological estimates, 2020 (see https://aidsinfo.unaids.org/).



Source: UNAIDS epidemiological estimates, 2020 (see https://aidsinfo.unaids.org/).

FIGURE 13.6

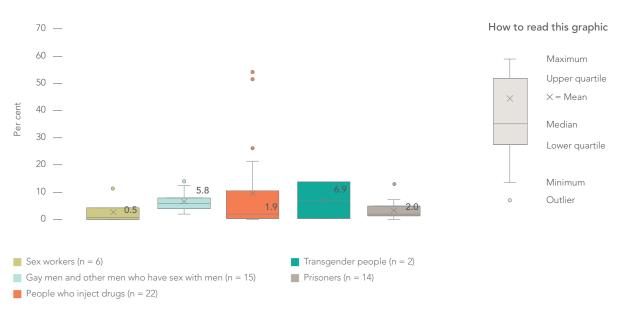
Distribution of new HIV infections by population (aged 15–49 years), western and central Europe and North America, 2019



Source: UNAIDS special analysis, 2020 (see methods annex).

FIGURE 13.7

HIV prevalence among key populations, western and central Europe and North America, 2015–2019



Source: UNAIDS Global AIDS Monitoring, 2020 (see https://aidsinfo.unaids.org/) Note (n=number of countries reporting).

TABLE 13.1

Estimated size of key populations, western and central Europe and North America, 2018–2019

Country	National adult population (15+), 2018	National adult population (15+), 2019	Sex workers	Sex workers as percentage of adult population (15+)	Gay men and other men who have sex with men	Gay men and other men who have sex with men as percentage of adult population (15+)	People who inject drugs	People who inject drugs as percentage of adult population (15+)	Transgender people	Transgender people as percentage of adult population (15+)	Prisoners	Prisoners as percentage of adult population (15+)
Canada	31 000 000	31 200 000									14 000	0.05%
Czechia	8 960 000	8 970 000									22 000	0.24%
Estonia	1 090 000	1 080 000									2100	0.19%
Israel	6 170 000	6 170 000										
Serbia	7 290 000	7 310 000										
United States of America	265 200 000	267 100 000							1 000 000	0.38%		

National population size estimate

Local population size estimate

Insufficient data

📕 No data

Sources: UNAIDS Global AIDS Monitoring, 2020 (see https://aidsinfo.unaids.org/); Spectrum Demproj module, 2020. Note: Estimates shown are government-provided estimates reported in 2018–2019. Additional and alternative estimates may be available from different sources, including the Key Populations Atlas (https://kpatlas.unaids.org/), academic publications or institutional documents.



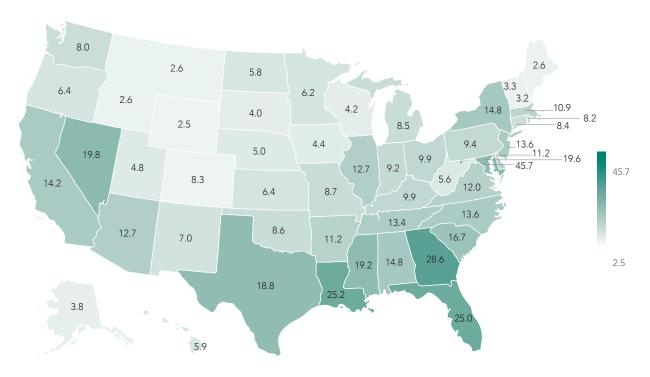


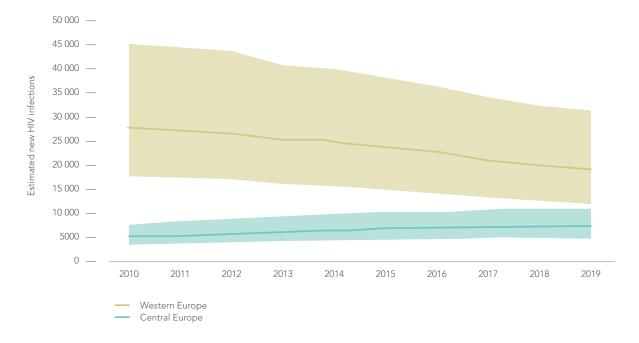
FIGURE 13.8

Rate of HIV diagnoses, by state, United States of America, 2018

Source: Table 18. Diagnoses of HIV Infection, by Area of Residence, 2017 and 2018–United States and 6 Dependent Areas. In: Diagnoses of HIV Infection in the United States and Dependent Areas, 2018: Diagnoses [database]. Last reviewed 7 May 2020. Atlanta: United States Centers for Disease Control and Prevention; c2020 (https://www.cdc. gov/hiv/library/reports/hiv-surveillance/vol-31/content/tables.html). Note: Rates are per 100 000 population and represent new HIV diagnoses amongst adults and adolescents (aged 13 years and older), 2018.

The HIV epidemics within both North America and western and central Europe have important geographic differences. New diagnoses continue to decline in the United States, but there is substantial variation by subpopulation, geography and ethnicity. Many southern states have much higher rates of HIV diagnosis than the national average, as do California, Maryland, the District of Columbia, Nevada and New York.





Estimated new HIV infections in West and Centre Europe, by region, 2010–2019

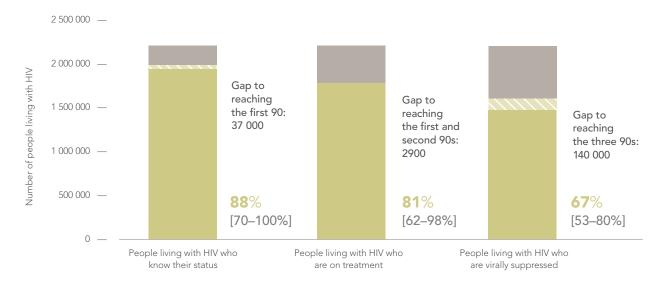
Note: The figure reflects the West and Centre subregions of the WHO European Region with the following modifications. The Centre subregion was modified to reflect the UNAIDS western and central Europe subregion: Estonia, Latvia and Lithuania are included, and Albania, Bosnia and Herzegovina, Montenegro and North Macedonia are excluded. Source: UNAIDS special analysis, 2020, using UNAIDS epidemiological estimates 2010–2020 (see methods section and https://aidsinfo.unaids.org/).

There are stark differences in the trends of new HIV infections in western Europe and central Europe. The 20 countries in the western part of the continent saw a 30% decline in infections between 2010 and 2019, while annual HIV infections in 14 countries in central Europe saw HIV infections rise by 45% over the same period.

HIV testing and treatment

FIGURE 13.10

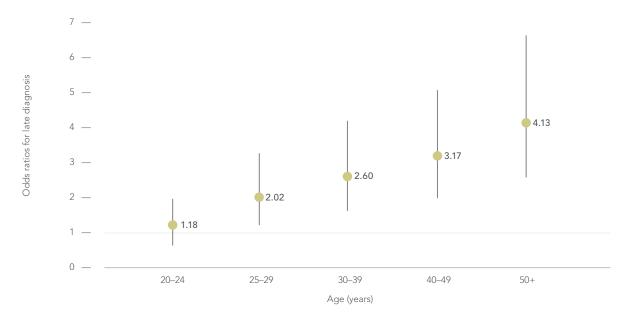
HIV testing and treatment cascade, western and central Europe and North America, 2019



Source: UNAIDS special analysis, 2020 (see methods annex).



Late HIV diagnosis among women, by age group, western Europe, 2018



Source: Mårdh O, Quinten C, Kuchukhidze G, Seguy N, Dara M, Amato-Gauci A et al. HIV among women in the WHO European Region – epidemiological trends and predictors of late diagnosis, 2009–2018. Eurosurveillance. 2019;24(48);pii=1900696. Note: Adjusted odds ratios with whiskers representing 95% confidence intervals. Late diagnosis defined as CD4 ≤350 cells/mm3 at diagnosis. Reference population is women diagnosed with HIV aged 15 to 19 years. Sample size = 3614.

More than half of women diagnosed with HIV in the World Health Organization (WHO) European Region in 2018 were diagnosed late, and late diagnosis was much more common among older women living with HIV. Understanding the characteristics of women diagnosed with HIV can inform gender-sensitive prevention services, including PrEP and early testing and linkage to care.

TABLE 13.2

90-90-90 country scorecard, western and central Europe and North America, 2019

	First 90: percentage of people living with HIV who know their status			Second 90: percentage of people who know their status who are on treatment			Third 90: percentage of people living with HIV on treatment who are virally suppressed			Viral load suppression: percentage of people living with HIV who are virally suppressed		
	All ages	Women (15 years and older)	Men (15 years and older)	All ages	Women (15 years and older)	Men (15 years and older)	All ages	Women (15 years and older)	Men (15 years and older)	All ages	Women (15 years and older)	Men (15 years and older)
Western and central Europe and North America	88	90	88	92	89	92	82	83	82	67	67	66
Andorra												
Austria												
Belgium	-											
Bulgaria	85	86	84	59	49	61	86	87	86	43	36	44
Canada												
Croatia	79											
Cyprus												
Czechia												
Denmark				95	96	94						
Estonia				71	71	70	90	90	90			
Finland												
France												
Germany				93	94	92	95	95	95			
Greece												
Hungary				62	64	61						
Iceland												
Ireland	90	90	90	89	88	88	96	96	96	76	76	76
Israel												
Italy												
Latvia												
Liechtenstein												
Lithuania	83	72	87	43	47	41	91	92	91	32	31	32
Luxembourg				89	90	89	89	86	90			
Malta												
Monaco							100	100	100			

Legend for 90–90–90



Legend for viral load suppression

Note: Selected data for western and central Europe provided by the European Centres for Disease Control and Prevention Dublin Declaration reporting. Estimates for 2019 except: Denmark, Italy, Portugal and Spain (2016); Croatia, Germany and Slovakia (2017); and Estonia, Hungary, Ireland, Luxembourg, Monaco, the Netherlands, and the United States (2018). Source: UNAIDS special analysis, 2020. European Centre for Disease Prevention and Control. Continuum of HIV care. Monitoring implementation of the Dublin Declaration on partnership to fight HIV/AIDS in Europe and Central Asia: 2018 progress report. Stockholm: ECDC; 2018.

	First 90: percentage of people living with HIV who know their status			Second 90: percentage of people who know their status who are on treatment			Third 90: percentage of people living with HIV on treatment who are virally suppressed			Viral load suppression: percentage of people living with HIV who are virally suppressed		
	All ages	Women (15 years and older)	Men (15 years and older)	All ages	Women (15 years and older)	Men (15 years and older)	All ages	Women (15 years and older)	Men (15 years and older)	All ages	Women (15 years and older)	Men (15 years and older)
Netherlands	91	96	89	94	91	94	98	96	98	83	84	82
Norway												
Poland												
Portugal				88	88	88	89	89	89			
Romania	86	84	88	79	76	78	80	80	80	54	51	55
San Marino												
Serbia	88	90	87	76	75	75	90	90	90	60	60	59
Slovakia				85	85	85						
Slovenia												
Spain	87	85	87	93	96	93	90	93	90	73	76	73
Sweden												
Switzerland	93			96			97			86		
Turkey												
United Kingdom of Great Britain and Northern Ireland												
United States of America	86	90	85									

 Legend for 90–90–90
 Legend for viral load suppression

 95% and above
 86% and above


 90–94%
 73–86%

 85–89%
 65–72%

 70–84%
 40–64%

 50–69%
 25–39%

 Less than 50%
 Less than 25%



ANNEX ON METHODS

Part 1. Methods for deriving **UNAIDS HIV estimates**

Introduction

UNAIDS annually provides revised global, regional and country-specific modelled estimates using the best available epidemiological and programmatic data to track the HIV epidemic. Modelled estimates are required because it is impossible to count the exact number of people living with HIV, people who are newly infected with HIV or people who have died from AIDS-related causes in any country: doing so would require regularly testing every person for HIV and investigating all deaths, which is logistically impossible and ethically problematic. Modelled estimates—and the lower and upper bounds around these estimates—provide a scientifically appropriate way of describing HIV epidemic levels and trends.

Partnerships in developing methods for UNAIDS estimates

Country teams use UNAIDS-supported software to develop estimates annually. The country teams are primarily comprised of monitoring and evaluation specialists, programme officers, epidemiologists, demographers and others from the national ministry of health, national AIDS bodies and technical partners.

The software used to produce the estimates is Spectrum (developed by Avenir Health) with additional models that interact with Spectrum to estimate HIV incidence.¹ The UNAIDS Reference Group on Estimates, Modelling and Projections provides technical guidance on the development of the HIV component of the software.²

A brief description of methods used by UNAIDS to create estimates³

For countries where HIV transmission is high enough to sustain an epidemic in the general population, available epidemiological data typically consist of HIV prevalence results from pregnant women attending antenatal clinics and from nationally representative population-based surveys. Many countries have historically conducted HIV sentinel surveillance among women attending antenatal clinics, which requires collecting data

from a selection of clinics for a few months every few years. More recently, a number of countries have stopped conducting sentinel surveillance among pregnant women and are now using the data from the routine HIV tests conducted when pregnant women attend antenatal clinics and are tested for HIV. These data avoid the need to conduct a separate surveillance effort, and they provide a complete set of data from all clinics across the country instead of samples from specific sites.

The trends from pregnant women at antenatal clinics, whether done through surveillance or routine data, can be used to inform estimates of national prevalence trends, whereas data from population-based surveys-which are conducted less frequently but have broader geographical coverage and also include men-are more useful for informing estimates of national HIV prevalence levels. Data from these surveys also contribute to estimating age- and sex-specific HIV prevalence and incidence levels and trends. For a few countries in sub-Saharan Africa that have not conducted population-based surveys, HIV prevalence levels are adjusted based on comparisons of antenatal clinic surveillance and population-based survey data from other countries in the region. HIV prevalence trends and numbers of people on antiretroviral therapy are then used to derive an estimate of HIV incidence trends.

Historically, countries with high HIV transmission have produced separate HIV prevalence and incidence trends for rural and urban areas when there are well-established geographical differences in prevalence. To better describe and account for further geographical heterogeneity, an increasing number of countries have produced subnational estimates (e.g., at the level of the province or state) that, in some cases, also account for rural and urban differences. These subnational or rural-urban estimates and trends are then aggregated to obtain national estimates.

More information on Avenir Health can be found at www.avenirhealth.org.
 For more on the UNAIDS Reference Group on Estimates, Modelling and Projections, please visit www.epidem.org.
 A set of articles describing the methods is available in a 2019 supplement (Volume 33, Supplement 3) of the journal AIDS: https://journals.lww.com/aidsonline/toc/2019/12153.

In the remaining countries, where HIV transmission occurs largely among key populations at higher risk of HIV and the epidemic can be described as low-level, the estimates are derived from either surveillance among key populations and the general, low-risk population, or from HIV case reporting data, depending on which data are most reliable in a particular country. In countries with high-quality HIV surveillance data among the key populations, the data from repeated HIV prevalence studies that are focused on key populations are used to derive national estimates and trends. Estimates of the size of key populations are increasingly derived empirically in each country; when studies are not available, they are derived based on regional values and consensus among experts. Other data sourcesincluding HIV case reporting data, populationbased surveys and surveillance among pregnant women—are used to estimate the HIV prevalence in the general, low-risk population. The HIV prevalence curves and numbers of people on antiretroviral therapy are then used to derive national HIV incidence trends.

For most countries in western and central Europe and North America—and many countries in Latin America, the Caribbean, and the Middle East and North Africa that have insufficient HIV surveillance or survey data, but that have robust disease reporting systems—HIV case reporting and AIDS-related mortality data from vital registration systems are used to inform trends and levels in national HIV prevalence and incidence. These methods also allow countries to take into account evidence of underreporting or reporting delays in HIV case report data, as well as the misclassification of deaths from AIDS-related causes.

In all countries where UNAIDS supports the development of estimates, assumptions about the effectiveness of HIV programme scale-up and patterns of HIV transmission and disease progression are used to obtain age- and sexspecific estimates of people living with HIV, people newly infected with HIV, people dying from AIDS-related illness and other important indicators (including treatment programme coverage statistics). These assumptions are based on systematic literature reviews and analyses of raw study data by scientific experts. Demographic population data, including fertility estimates, are derived from the United Nations Population Division's *World population prospects 2019* data files (1) or recent census data.

Selected inputs into the model—including the number of people on antiretroviral therapy and the number of women accessing services to prevent the vertical transmission of HIV—are reviewed and validated in partnership with the United Nations Children's Fund (UNICEF), the World Health Organization (WHO), the Government of the United States of America, the Global Fund to Fight AIDS, Tuberculosis and Malaria (the Global Fund), and other partners.

Final country-submitted files containing the modelled outputs are reviewed at UNAIDS to ensure that the results are comparable across regions and countries and over time.

In 2020, subnational estimates were created and used by 39 countries in sub-Saharan Africa. The methods for creating these subnational estimates are provided in Part 4 of this annex.

Uncertainty bounds around UNAIDS estimates

The estimation software calculates uncertainty bounds around each estimate. These bounds define the range within which the true value lies (if it can be measured). Narrow bounds indicate that an estimate is precise, while wide bounds indicate greater uncertainty regarding the estimate.

In countries using HIV surveillance data, the quantity and source of the available data partly determine the precision of the estimates: countries with more HIV surveillance data have smaller ranges than countries with less surveillance data or smaller sample sizes. Countries in which a national population-based survey has been conducted generally have smaller ranges around estimates than countries where such surveys have not been conducted. Countries producing subnational estimates at the provincial level have wider ranges. In countries using HIV case reporting and AIDSrelated mortality data, the number of years of data and the magnitude of the cases reported or AIDS-related deaths observed will contribute to determining the precision of the estimate.

The assumptions required to arrive at the estimate also contribute to the extent of the ranges around

the estimates: in brief, the more assumptions, the wider the uncertainty range, since each assumption introduces additional uncertainties. For example, the ranges around the estimates of adult HIV prevalence are smaller than those around the estimates of HIV incidence among children, which require additional data on prevalence among pregnant women and the probability of motherto-child HIV transmission that have their own additional uncertainty.

UNAIDS is confident that the actual numbers of people living with HIV, people who are newly infected with HIV or people who have died from AIDS-related causes lie within the reported ranges. Over time, more and better data from countries will steadily reduce uncertainty.

Improvements included in the 2020 UNAIDS estimates model

Country teams create new Spectrum files every year. The files may differ from one year to the next for two reasons. First, new surveillance and programme data are entered into the model; this can change HIV prevalence and incidence trends over time or antiretroviral therapy coverage rates, including for past years. Second, improvements are incorporated into the model based on the latest available science and statistical methods, which leads to the creation of more accurate trends in HIV incidence. Occasionally, countries will also change the incidence modeling option within Spectrum based on improvements in the data available in the country. Due to these improvements to the model and the addition of new data to create the estimates, the results from previous years cannot be compared with the results from this year. A full historical set of estimates are created each year, however, enabling a description of trends over time.

Between the 2019 estimates and the 2020 estimates, the following changes were applied to the model under the guidance of the UNAIDS Reference Group on Estimates, Modelling and Projections and based on the latest scientific evidence.

Breastfeeding among women living with HIV

In 2020, a new option was added to allow countries to enter antiretroviral therapy drop-off rates for breastfeeding women during the first year of breastfeeding and for 12 or more months. This reflects research showing that the first year of breastfeeding had higher drop-out levels than subsequent years (2).

In addition, the patterns of breastfeeding duration for women living with HIV were updated. In previous versions of the software, data from a recent population-based survey informed the distribution of breastfeeding duration. In the 2020 model, however, the distribution was improved to use a distribution from the region by HIV status of the woman to improve the accuracy of those estimates.

Changes to case surveillance and vital registration model

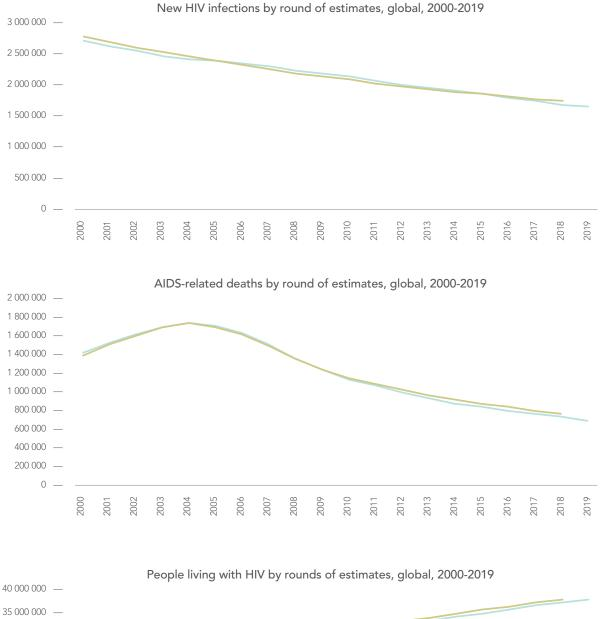
Under the technical guidance of the UNAIDS Reference Group on Estimates, Modelling and Projections, the Case Surveillance and Vital Registration model fitting tool was modified to fit to age- and sex-specific new diagnosis and mortality data. The option to fit to CD4 count data at the time of diagnosis from case surveillance systems was dropped from the model, while additional analyses are being conducted to assess the utility of these data.

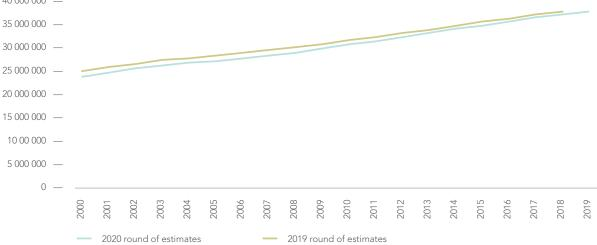
Revisions to the HIV diagnosis model were made to permit a more flexible diagnosis rate, which included an initial "pulse" of HIV testing and a "second wave" of HIV testing that follows a logistic curve, as well as the addition of HIV testing driven by opportunistic infections. Finally, fitting approaches using the double logistic and spline curve fitting were modified to improve curve fits.

At the global level, trends in new HIV infections, AIDS-related deaths and people living with HIV are similar to the 2019 round, although there are shifts within regions (see figure 14.1).

FIGURE 14.1

Comparison of 2019 to 2020 UNAIDS estimates: new HIV infections, AIDS-related deaths and people living with HIV, global, 2000-2019





Source: UNAIDS 2020 and 2019 epidemiological estimates



Publication of country-specific estimates

UNAIDS aims to publish estimates for all countries with populations of 250 000 or more (based on population estimates from the United Nations Population Division *World population prospects 2019*) (1). For the countries with populations of 250 000 or more that did not submit estimates, UNAIDS developed estimates using the Spectrum software based on published or otherwise available information. These estimates contributed to regional and global totals, but they were not published as country-specific estimates.

In countries with low-level epidemics, the number of pregnant women living with HIV is difficult to estimate. Many women living with HIV in these countries are sex workers or people who use drugs—or they are the sexual partners of people who use drugs or gay men and other men who have sex with men-making them likely to have different fertility levels than the general population. UNAIDS does not present estimates of motherto-child HIV transmission, including estimates related to children in some countries that have concentrated epidemics, unless adequate data are available to validate these estimates. UNAIDS also does not publish estimates related to children for countries where the estimated number of pregnant women living with HIV is less than 50.

With regard to reporting incidence trends, if there are not enough historical data to state with confidence whether a decline in incidence has occurred, UNAIDS will only publish data for the most recent year. This is done to prevent users from making inaccurate inferences about trends. Specifically, incidence trends are not published if there are fewer than four data points for the key population or if there have been no data for the past four years for countries using repeated survey or routine testing data. Trends prior to 2000 are not published for countries using case surveillance models if there are no early case surveillance or mortality data available.

Finally, UNAIDS does not publish country estimates when further data or analyses are needed to produce justifiable estimates. More information on the UNAIDS estimates and the individual Spectrum files for most countries can be found on the UNAIDS website (www.UNAIDS.org). Data from the estimates can be found in the AIDSinfo section of the UNAIDS website (http://aidsinfo.unaids.org).

Part 2. Methods for deriving the 90–90–90 targets

Introduction

Since 2015, UNAIDS has reported estimates of global, regional and country-specific progress against the 90–90–90 targets. Progress toward these targets is monitored using three basic indicators:

- Indicator 1 (the first 90): The percentage of people living with HIV who know their HIV status.
- Indicator 2 (the second 90): The percentage of people living with HIV who know their status and are accessing treatment.
- Indicator 3 (the third 90): The percentage of people living with HIV on treatment who have suppressed viral loads.

Indicators 2 and 3 can also be expressed as a percentage of all people living with HIV. When numbers or coverage of the treatment target are expressed relative to the total number of people living with HIV, this is called "the HIV testing and treatment cascade." Annual estimates of antiretroviral therapy coverage among people living with HIV are available from the time when treatment was first introduced in countries.

Data sources for constructing country measures

Country-level progress against the 90–90–90 targets was constructed using reported data from Spectrum, the Global AIDS Monitoring tool and (for selected countries in western and central Europe) the Dublin Declaration monitoring process. Estimates are published for all people and separately for children (0 to 14 years) and adults (15 years and older by sex). Upper and lower ranges of uncertainty for country-level estimates were calculated from the range of estimated numbers of people living with HIV. This range may not fully capture uncertainty in the reported estimates.

A description of the target-related indicators that countries report against is provided in the UNAIDS 2019 Global AIDS Monitoring guidelines (3). Data sources are also briefly described. A summary of the number of countries that are publicly reporting on each measure is provided in Table 14.1, organized by region.

The final set of country measures of progress against the 90–90–90 targets for 2015 through 2019 are available at http://aidsinfo.unaids.org. Not all countries were able to report against all three prongs of the 90–90–90 targets: complete treatment cascades are published for 60 countries, the same as in the previous round.

Estimates of people living with HIV

All progress measures in this report are based on UNAIDS global, regional and country-specific modelled estimates from Spectrum of the numbers of people living with HIV. Estimates of people living with HIV are developed for all countries with populations above 250 000. More details about how UNAIDS derives estimates and uncertainty bounds around the number of people living with HIV can be found in Part 1 of this annex.

Estimates of people living with HIV in 2019 were available for 170 of 194 countries and territories and they were published for 122. Published country estimates of people living with HIV (available at http://aidsinfo.unaids.org) represent 80% of the total global estimated number of people living with HIV in 2019.

Knowledge of HIV status among people living with HIV

Estimates of the number of people living with HIV who know their status were derived using the most recent HIV surveillance, programme data and nationally representative population-based survey data. Where data were available separately for children (aged 0–14 years) and adults (aged 15 years and older, by sex), the age- and sexspecific measures were first calculated and then aggregated to produce a national measure.

For countries outside of eastern and southern Africa and western and central Africa, published estimates of the number of people living with HIV who knew their HIV status are based on HIV surveillance case notification data, programme registers or modelled estimates derived from case surveillance data. If the estimate from these sources was lower than the number of people accessing antiretroviral therapy, the reported value was excluded. For countries using HIV surveillance or programme data, a country should have included this measure only if the HIV surveillance system had been functioning since at least 2014 and people who have died, emigrated or have otherwise been lost to follow-up are removed.

Although HIV surveillance systems, including those based on programme registers, can be a reasonably robust source of data to estimate the number of people living with HIV who know their status, biases in the reported numbers may still exist. For example, a country's measure of the knowledge of status may be underestimated if not all people diagnosed are reported to the surveillance system in a timely manner. The measure also may be overestimated if people are reported to the system or included on a register more than once and these duplicates are not detected. Similarly, if people die or emigrate but are not removed from the system, the number of people living with HIV who are reported to know their HIV status also will be overstated.

For most countries in eastern and southern Africa and western and central Africa, estimates of the numbers of people living with HIV who knew their status were derived using the UNAIDS-supported mathematical model Shiny90. This model uses population-based survey and HIV testing service programme data—together with country-specific HIV epidemic parameters from the standard UNAIDS Spectrum model—to produce outputs of knowledge of HIV status for adults, by sex. More details on the modelling approach are available elsewhere (4).

Knowledge of HIV status from the Shiny90 model for eastern and southern Africa and western and Central Africa has a number of strengths compared with other approaches that rely directly on population survey data and programme treatment coverage data. Most importantly, the Shiny90 model uses population survey data to estimate the proportion of people living with HIV who report ever having an HIV test who are aware of their HIV status and those who likely seroconverted after their last HIV-negative test. This distinction is informed by the national incidence trend calculated in Spectrum and is consistent with national published estimates of HIV prevalence and reported antiretroviral therapy coverage. The Shiny90 tool also uses assumptions from Spectrum and the population survey data to estimate knowledge of status by sex and age, assuming male-to-female testing ratios have remained relatively constant over time. Estimates of knowledge of status are also available since 2010.

An important model limitation, similar to other estimation approaches, is that caution should be used in interpreting results in instances when the last population-based survey was conducted more than five years ago, or if there are concerns about the accuracy of self-reported testing history in the survey. Countries can include HIV testing data from HIV programmes to improve trends in years where the population survey data are not available. Another limitation is that model results are only for those aged 15 years and older. UNAIDS continues to recommend that countries conservatively estimate knowledge of status among children as the proportion of children living with HIV on treatment (unless other information from case surveillance data are available).

People accessing antiretroviral therapy

Global and regional measures of antiretroviral therapy numbers are abstracted from countryreported programme data through the UNAIDSsupported Spectrum software, the Global AIDS Monitoring reporting tool and the Dublin Declaration reporting process. In the 2020 round, 118 countries publicly reported treatment numbers, and between 2015 and 2019, 144 countries had at least one publicly available estimate of the number of people on treatment (representing 85% of all people on treatment). For the small number of countries where reported numbers of people on treatment are not available in selected years—primarily in western and central Europe and North America, and in China, India and the Russian Federation—estimates of the number of people on treatment are developed either in consultation with the public health agency responsible for monitoring the national treatment programme or based on published and unpublished sources.

In partnership with UNICEF, WHO, the United States Government, the Global Fund and other partners that support treatment service delivery in countries, UNAIDS annually reviews and validates treatment numbers that countries have reported



to UNAIDS through Global AIDS Monitoring and Spectrum. UNAIDS staff also provide technical assistance and training to country public health and clinical officers to ensure the quality of the treatment data reported. Nevertheless, this measure may overestimate the number of people on treatment if people who transfer from one facility to another are reported by both facilities. Similarly, coverage may be overestimated if people who have died, disengaged from care or emigrated are not identified and removed from treatment registries. Treatment numbers also may be underestimated if not all clinics report the numbers on treatment completely or in a timely manner.

In 2016, UNAIDS completed a triangulation of data to verify the UNAIDS global estimate of people accessing antiretroviral therapy at the end of 2015. Since early 2017, UNAIDS and other international partners have supported more than 15 countries, primarily in sub-Saharan Africa, to verify that the number of people reported to be currently on treatment is accurate. For more details about how confident UNAIDS is in reported treatment numbers, please see *How many people living with HIV access treatment*?⁴

People who have achieved viral suppression

Progress towards the viral suppression target among people on treatment and as a proportion of all people living with HIV was derived from data reported in Spectrum and through the online Global AIDS Monitoring reporting tool and the Dublin Declaration reporting process. For the purposes of reporting, the threshold for suppression is a viral load of less than 1000 copies per ml. Some countries may set lower thresholds or require persons to achieve an undetectable viral load, and where these lower thresholds are reported by a country, an estimate of the number of people who would have been suppressed at 1000 copies per ml is added to the number reported to be suppressed at the lower threshold. The Global AIDS Monitoring guidance describes this adjustment in more detail. This guidance also specifies that only a person's last test result from the reporting year should be submitted, so the reported number suppressed among those tested should represent people and not tests performed.⁵

UNAIDS 2019 Global AIDS Monitoring guidelines were revised from those of 2018 to clarify that countries should report viral load suppression outcomes, regardless of testing coverage. However, viral load testing results will only be published in countries where access to testing is nationally representative of all people on treatment (typically 50% or higher testing coverage). Table 14.1 shows the increase in the number of countries able to report on viral load suppression compared to previous years. In 2015, only 29 countries had reliable estimates; in 2019, there were 70 countries with reported data.

4 The document is available at http://www.unaids.org/en/resources/documents/2016/how-many-people-living-with-HIV-access-treatment. 5 This document is available at https://www.unaids.org/sites/default/files/media_asset/global-aids-monitoring_en.pdf

TABLE 14.1

Data availability for constructing UNAIDS measures of progress against the 90–90–90 targets, 2015–2019

		Asia and the Pacific	Caribbean	Eastern and southern Africa	Eastern Europe and central Asia	Latin America	Middle East and North Africa	Western and central Africa	Western and central Europe and North America	Global
Number of countries		38	16	16	21	17	20	25	40	193
Number of countries in UNAIDS global estimates		28	10	20	16	17	19	24	36	170
Number of	2015	18	7	20	12	14	13	24	11	119
countries with publicly available	2016	18	7	20	12	14	13	24	11	119
data on estimates	2017	18	7	20	12	14	13	24	11	119
of people living with HIV	2018	18	7	20	12	14	13	24	11	119
	2019	18	7	20	12	14	13	24	10	118
Number of	2015	8	6	18	9	5	7	22	15	90
countries with publicly	2016	10	6	19	9	7	7	22	19	99
available data	2017	11	6	19	9	8	7	22	23	105
on knowledge of HIV status	2018	11	6	19	10	9	8	22	19	104
	2019	11	6	20	10	10	7	23	6	93
Number of	2015	22	9	20	15	17	17	24	20	144
countries with publicly	2016	22	9	20	13	17	17	24	19	141
available data on treatment	2017	23	9	20	14	17	18	24	17	142
treatment	2018	21	9	20	13	16	16	24	14	133
	2019	18	7	20	12	15	13	24	9	118
Number of	2015	6	2	3	6	4	3	1	4	29
countries with publicly available	2016	6	4	8	6	8	4	2	8	46
data on people	2017	7	6	6	9	10	6	3	7	54
with suppressed viral load	2018	8	8	14	9	9	7	7	8	70
	2019	9	7	18	12	7	6	6	5	70

Source: UNAIDS special analysis, 2020.

For countries with nationally representative but not universal access to viral suppression testing, the estimate of viral suppression among those tested (i.e., the third 90) was multiplied by the number of people on treatment to obtain overall viral suppression levels in the country.

A number of challenges exist in using countryreported data to monitor the viral load suppression target. First, routine viral load testing may not be offered at all treatment facilities, and those facilities that do offer it may not be representative of the care available at facilities without viral load testing. Since it is not possible to know for certain suppression in the untested population, we assume that the percentage of people suppressed among those accessing viral load testing is representative of all people on treatment.

Another challenge in measuring the accuracy of viral load suppression estimates is that UNAIDS

guidance requests routine (e.g., annual) viral load testing results only for people who are on treatment and eligible for testing. If people newly initiated on treatment achieve viral suppression but have not yet been offered viral load testing, they will be incorrectly counted as not suppressed, and the resulting viral suppression estimate will be understated. UNAIDS also requests countries to only report results from routine viral load testing: if countries report test results primarily performed because of suspected treatment failure, the number of people virally suppressed in these countries will be underestimated. UNAIDS validates country submissions for quality, but it is not always possible to identify cases where both routine and other types of testing are occurring.

Finally, UNAIDS guidance recommends reporting viral load test results only for people on antiretroviral therapy; persons who are not on treatment and who naturally suppress the virus will not be included in this measure.

Methods for constructing the 90–90–90 treatment target at the regional and global levels

All programme data submitted to UNAIDS were validated by UNAIDS and its partners prior to publication. Country-submitted data that did not meet the required validation checks for quality either at the indicator level or across the treatment cascade were not included in the composite regional or global measures.

To estimate regional and global progress against the 90–90–90 targets, UNAIDS imputed missing country data for the first and third 90 targets using a Bayesian hierarchical model with uncertainty based on regional trends, sex differences and country-specific data for those countries reporting data for some but not all years. Estimates are available by sex for adults 15 years and older from 2015 to 2019. As in previous years, results of global and regional progress towards the 90– 90–90 targets presented in this report supersede all previously published estimates. Additional details on the modelling approach are available elsewhere (5).

The proportion of estimates of knowledge of status and viral load suppression imputed by region from 2015 to 2019 to account for countries with missing data are shown in Table 14.2. Due

to large differences in the proportion of virally suppressed people in western and central Europe and the United States for the years in which data were available, subregional estimates were separately calculated for North America and western and central Europe and then combined to estimate the western and central Europe and North America regional results at large. Upper and lower ranges of uncertainty around the global and regional estimates of the HIV testing and treatment cascade are provided that reflect uncertainty in the number of people living with HIV and uncertainty (from missing country data) in the number of people who know their HIV status and the number of people who are virally suppressed. Based on reports from data quality reviews through 2019, uncertainty from possible overreporting or underreporting of treatment numbers was added to the bounds of treatment coverage among people living with HIV and the second and third 90s. Upper and lower ranges of uncertainty for the 90s do not capture uncertainty in the reported or missing programme data on the numbers of people who know their HIV status or the number of people on treatment who are virally suppressed.

One primary limitation that arises from incomplete availability of country estimates is that it is difficult to quantify the extent to which progress in countries that reported data to UNAIDS is similar to that of countries in the region that do not have data. This is particularly true for viral load suppression estimates, where reported data in some regions—especially in 2015 and 2016—are limited. For example, viral load testing coverage in western and central Africa was especially low between 2015 and 2017, with most estimates derived from countries reporting data in 2018 and 2019. In Asia and the Pacific, national-level estimates of viral load suppression are not available in any year for India and not prior to 2018 for China. In western and central Europe and North America, HIV testing and treatment reporting, including viral load suppression through the Dublin Declaration, was suspended due to the COVID-19 pandemic, and the last reported estimate of viral load suppression by the United States at the time of this report was 2016.

TABLE 14.2

Proportion of imputed data of the number of people living with HIV who know their status and the number of people living with HIV on treatment who are virally suppressed, 2015–2019

		Asia and the Pacific	Caribbean	Eastern and southern Africa	Eastern Europe and central Asia	Latin America	Middle East and North Africa	Western and central Africa	Western and central Europe and North America	Global
Estimates of	2015	84	15	0	8	27	29	0	30	17
people living with HIV where knowledge of status is imputed (%)	2016	83	15	0	8	23	30	0	13	16
	2017	23	15	0	7	19	31	0	29	7
	2018	49	15	0	6	13	27	0	39	11
	2019	79	16	0	2	58	34	0	97	21
Estimates of	2015	83	91	57	76	31	63	99	18	63
people living with HIV on treatment	2016	84	88	33	9	28	59	99	2	47
where viral suppression is imputed (%)	2017	85	56	47	7	17	42	91	92	61
	2018	14	2	25	5	24	41	63	96	33
	2019	73	14	1	4	28	45	87	98	31

Source: UNAIDS special analysis, 2020.

Part 3. Data on key populations

Distribution of new HIV infections by subpopulation

The distribution of new HIV infections among subpopulations globally and by region was estimated based on data for 170 countries using four data sources.

The underlying number of new infections for each country is estimated with Spectrum. New infections among men and women aged 15 to 49 years are used.

For countries that model their HIV epidemic based on data from subpopulations, including key populations, the numbers of new infections were extracted from Spectrum 2020 files. This source provided data for sex workers from 60 countries, for people who inject drugs from 37 countries, for gay men and other men who have sex with men from 62 countries, and for transgender people from 20 countries (all of which were located in Latin America, the Caribbean, and Asia and the Pacific). Additionally, 18 countries (mostly from Asia and the Pacific) had data from clients of sex workers. New HIV infections for western and central European countries were derived from European Centre for Disease Prevention and Control (ECDC) and WHO Regional Office for Europe HIV/AIDS surveillance in Europe 2019 (2018 data) (6). The proportions of new diagnoses for each region in Europe (western, central and eastern) were applied to UNAIDS estimates of new infections in each country for people who inject drugs, gay men and other men who have sex with men, and transgender people. Data for sex workers were not available from the ECDC report. New HIV infections in China, India, the Russian Federation and the United States were taken from the most recent available national reports of new diagnoses or other published sources.

New HIV infections among countries without a direct data source were calculated from regional benchmarks. The benchmarks were set by the median proportion of new infections in the specific subpopulation in all available countries in the same region. The majority of these countries were



located in sub-Saharan Africa. There were 115 countries that used benchmark values for the sex worker estimate, 97 countries for the people who inject drugs estimate, 72 countries for the gay men and other men who have sex with men estimate, and 143 countries for the transgender people estimate.

New infections among sex partners of key populations were estimated using the number of sex partners and transmission probabilities from the literature. These include non-injecting sex partners of people who inject drugs, female sex partners of gay men and other men who have sex with men, spouses/steady sexual partners of sex workers, clients of sex workers and the clients' spouses/steady sex partners.

Quality of population size estimates

Population size estimates are used to calculate the relative risks presented in this report. The Global AIDS Monitoring system collects population size estimates. Some of the submitted size estimates are considered subnational, and UNAIDS uses regional medians of the population proportions of submitted size estimates to fill in missing information or extrapolate from subnational estimates.

The regional sections of this report include tables on the estimated size of key populations. These data are based on values reported through Global AIDS Monitoring in 2018 and 2019. A comprehensive review of the data was conducted during these reporting rounds, and estimates therefore should not be compared with data presented in previous UNAIDS reports. As a result of this process, the estimates reported can be categorized as follows:

- "National population size estimate" refers to estimates that are empirically derived using one of the following methods: multiplier, capture-recapture, mapping/enumeration, network scale up method (NSUM) or population-based survey, or respondentdriven sampling-successive sampling (RDS-SS). Estimates had to be national or a combination of multiple sites with a clear approach to extrapolating to a national estimate.
- "Local population size estimate" refers to estimates that are empirically derived using one of the previously mentioned methods, but only for a subnational group of sites that are insufficient for national extrapolation.
- "Insufficient data" refers either to estimates derived from expert opinions, Delphi, wisdom of crowds, programmatic results or registry, regional benchmarks or unknown methods, or estimates derived prior to 2015. Estimates may or may not be national.

Part 4. Subnational HIV estimates for sub-Saharan Africa and the Caribbean

Subnational HIV estimates were generated for 39 countries in sub-Saharan Africa and Haiti in the Caribbean. The indicator displayed in Figure 1.11 is the incidence of HIV infection among females aged 15 to 24 years by subnational level.

Two methods were used to generate the subnational estimates: the Naomi model was used by 21 countries (20 in sub-Saharan Africa and one in the Caribbean), while a simpler district disaggregation method was used for 18 other countries in sub-Saharan Africa (see Table 14.3).

Naomi model: This model uses small area estimation to jointly model HIV prevalence and people living with HIV, antiretroviral therapy coverage and HIV incidence. The model combines subnational-level data about multiple outcomes from several sources in a Bayesian statistical model. It uses national population-based survey data and antiretroviral therapy and antenatal clinic testing service provision data to provide robust indicators of subnational HIV burden. It provides estimates and uncertainty ranges for a number of indicators (including HIV prevalence, people living with HIV, antiretroviral therapy coverage, HIV incidence and new infections) by sex, five-year age groups and subnational level.

The model produces estimates at three time points: the year of the most recent populationbased survey, the year of the last round of HIV national estimates (2019), and short-term, one-year projections for HIV programme planning purposes. Subnational population estimates by sex and age group are sourced from consensus sources in each country and adjusted to match the populations used within Spectrum by sex and age group.

Cross-sectional estimates for HIV prevalence, antiretroviral therapy coverage and HIV incidence are produced at the mid-point of the most recent nationally representative household survey. For HIV prevalence, the model is calibrated to survey data on HIV prevalence by subnational level, sex and five-year age group from the most recent population-based survey (Demographic and Health Survey or Population HIV Impact Assessment). Since the survey sample size in each district is relatively small, routinely reported data about HIV prevalence among pregnant women attending their first antenatal care visit, extracted from the national health information system, are used to improve estimates of the spatial pattern of HIV.

Antiretroviral therapy coverage by district, age and sex is estimated from population-based survey data about the presence of antiretroviral biomarkers in HIV-positive survey respondents. Routinely reported antiretroviral therapy coverage among pregnant women prior to their first antenatal care visit is used as a covariate for the spatial pattern of antiretroviral therapy coverage. The antiretroviral therapy coverage and HIV prevalence are also calibrated so that the total number on antiretroviral therapy matches that report in the Spectrum national file.

A challenge for estimating treatment coverage at the district level is that persons may access antiretroviral therapy services in a different district than their residence (for instance, if facilities are closer or felt to provide better services). The model allows for a probability that resident people living with HIV access antiretroviral therapy in a neighbouring district. The prior assumption is that the large majority of people living with HIV will access antiretroviral therapy in their district of residence, but this probability can vary based on district data about the number of people receiving antiretroviral therapy compared to HIV prevalence, antiretroviral therapy coverage and population.

Direct estimates of HIV incidence are not available at the subnational levels. While some recent household surveys have measured HIV incidence at the national level based on biomarker measures for recent HIV infections, too few recent infections are observed in any district to make a robust estimate. Therefore, to estimate HIV incidence at the subnational level, the HIV transmission rate from Spectrum estimates is calculated and applied to small area estimates of HIV prevalence and antiretroviral therapy coverage in each subnational area. The sex and age distribution in each subnational area is based on HIV incidence rate ratios from Spectrum applied to the population structure in each area.

The model projects from the most recent household survey to the current period by creating a one-step projection of the population to 2019. Population estimates are updated with official population estimates. The number of people living with HIV is projected forward based on survival estimates by province, sex and age group from Spectrum over the same period (which accounts for HIV disease progression and the effects of antiretroviral therapy scale-up on reducing AIDS mortality). Antiretroviral therapy coverage is updated based on the number on treatment in 2019 from service provision data.

District disaggregation method: A tool was used to obtain subnational estimates for people living with HIV and new infections by disaggregating the national HIV estimates from the national Spectrum file. The disaggregation was done based on the distribution of people living with HIV aged 15 to 49 years and the subnational total population data provided by the national HIV estimates team. To produce these estimates, the tool requires inputs on the population aged 15 to 49 years, and HIV prevalence among people aged 15 to 49 years by subnational area. The tool first calculates the proportion of people living with HIV aged 15 to 49 years at the national level that are in each district. These proportions are then used to disaggregate other indicators calculated in the Spectrum file. The same distributions are applied to any age and sex group.

The incidence rate among young women aged 15 to 24 years was calculated as follows:

New infections among females aged 15 to 24 years in 2019 / (population of females aged 15 to 24 years – HIV-positive females aged 15 to 24 years) in 2019 * 1000

TABLE 14.3

Method used for subnational HIV estimates


NO.	COUNTRY	SUBNATIONAL METHOD
1	Angola	District tool
2	Benin	District tool
3	Botswana	District tool
4	Central African Republic	District tool
5	Chad	District tool
6	Congo	District tool
7	Equatorial Guinea	District tool
8	Eritrea	District tool
9	Gabon	District tool
10	Gambia	District tool
11	Ghana	District tool
12	Guinea	District tool
13	Guinea Bissau	District tool
14	Liberia	District tool
15	Mali	District tool
16	Niger	District tool
17	Sierra Leone	District tool
18	South Sudan	District tool
19	Burkina Faso	Naomi
20	Burundi	Naomi
21	Cameroon	Naomi
22	Côte d'Ivoire	Naomi
23	Democratic Republic of the Congo	Naomi
24	Eswatini	Naomi
25	Ethiopia	Naomi
26	Haiti	Naomi
27	Kenya	Naomi
28	Lesotho	Naomi
29	Malawi	Naomi
30	Mozambique	Naomi
31	Namibia	Naomi
32	Nigeria	Naomi
33	Rwanda	Naomi
34	South Africa	Naomi
35	Тодо	Naomi
36	Uganda	Naomi
37	United Republic of Tanzania	Naomi
38	Zambia	Naomi
39	Zimbabwe	Naomi

Part 5. Laws and policies scorecards

The regional laws and policies scorecards were constructed based on data reported by countries through the 2017, 2018 and 2019 National Commitments and Policy Instrument, a component of Global AIDS Monitoring *(3)*.

Data submitted by countries through the National Commitments and Policy Instrument are reviewed by UNAIDS. During this review process, UNAIDS liaises with national Global AIDS Monitoring focal points to request clarification or to revise data submitted through the tool.

Data reported through the National Commitments and Policy Instrument have been complemented with data available from other sources, including global databases and primary sources.



References

- 1. World Population Prospects 2019 [Internet]. New York: United Nations Department of Economic and Social Affairs; c2020 (https://population.un.org/wpp/
- 2. Dugdale, C. (October 2019.) Maternal engagement in care during pregnancy and breastfeeding in the era of lifelong ART. Presentation at UNAIDS Reference Group on Child HIV estimates. Montreux, Switzerland.
- 3. Global AIDS monitoring 2020: indicators for monitoring the 2016 United Nations Political Declaration on HIV and AIDS. Geneva: UNAIDS; 2019 (https://www.unaids.org/sites/default/files/media_asset/global-aids-monitoring_en.pdf, accessed 23 June 2020).
- 4. Maheu-Giroux M, Marsh K, Doyle C, Godin A, Delauney CL, Johnson LF et al. National HIV testing and diagnosis coverage in sub-Saharan Africa. AIDS: 2019;33:S255-S269.
- 5. Marsh K, Eaton JW, Mahy M, Sabin K, Autenrieth CS, Wanyeki I et al. Global, regional and country-level 90–90–90 estimates for 2018. AIDS;33:S213-S226.
- European Centre for Disease Prevention and Control/WHO Regional Office for Europe. HIV/AIDS surveillance in Europe 2019 – 2018 data. Stockholm: ECDC; 2019 (https://www.ecdc.europa.eu/sites/default/files/documents/hivsurveillance-report-2019.pdf; accessed 7 June 2020).

Copyright: © 2020 Joint United Nations Programme on HIV/AIDS (UNAIDS) All rights reserved.

The designations employed and the presentation of the material in this publication do not imply the expression of any opinion whatsoever on the part of UNAIDS concerning the legal status of any country, territory, city or area or of its authorities, or concerning the delimitation of its frontiers or boundaries. UNAIDS does not warrant that the information published in this publication is complete and correct and shall not be liable for any damages incurred as a result of its use.

UNAIDS/JC2991



UNAIDS Joint United Nations Programme on HIV/AIDS

20 Avenue Appia 1211 Geneva 27 Switzerland

+41 22 791 3666

unaids.org