MissionGraph[™]

Empowered Discovery

Imagine rapid discovery. Synthesized data from disparate sources. Complex relationships managed – all effortlessly visualized and experienced. Introducing MissionGraph[™].

MissionGraph is a flexible and scalable cloud, graph, and machine-learning solution platform that empowers informed, data-driven decisions – faster - with rapid global deployment and access.

Its open-architecture platform sources and analyzes data, and discovers relationships while mitigating risk, problematic IT asks, and voluminous statistics. Its elegant, streamlined UX empowers analysts to quickly consume, evaluate, and visualize complex and disparate multi-source data relationships.

"MissionGraph helps discover the contextual relationships among entities, and it enables users to explore and understand these relationships in real time."

Mark White Principal, Deloitte Consulting LLP

Government employees operate in an increasingly complicated and nuanced environment. As Big Data matures, transformation of agency digital approach and application use will be crucial to maintain mission.

We've found that government agencies face similar data-driven challenges:




and elusive solutions.

Operating at Scale Legacy applications struggle to operate at scale across a distributed workforce.







MissionGraph Empowers Discovery & Decision

MissionGraph powers research and analysis with six key capabilities:

1	Explore and Analyze	Connect the dots across multiple datasets with a single search.
2	Visualize Sophisticated Networks	Create network diagrams that illustrate relationships and identify associations.
3	Enrich Analysis with Public Data	Link open-source data to help improve insight into high-value entities.
4	Link Unstructured Relationships	Extract unstructured data and pair it with structured data.
5	Exploit Machine Learning	Continuously improve targeting & other graph algorithms through intelligent machine learning. The more you use MissionGraph, the smarter it gets.
6	Proactively Manage Risk as a Network	Diagnose how influencers and events create risk to identify similar patterns and help prevent future incidents.

MissionGraph and DataStax (DSE)

MissionGraph is a powerful, distinctive, and innovative open-architecture solution for both federal and commercial analytics. Deloitte developed MissionGraph on DataStax Enterprise (DSE) – a software platform providing outsized, persistent property graph analytics and workflow solutions. DSE enables MissionGraph to deliver intelligently contextual, distributed, always-on, real-time value at scale for our clients' most critical missions.

Meet the Team & Schedule a Demo

Mark White

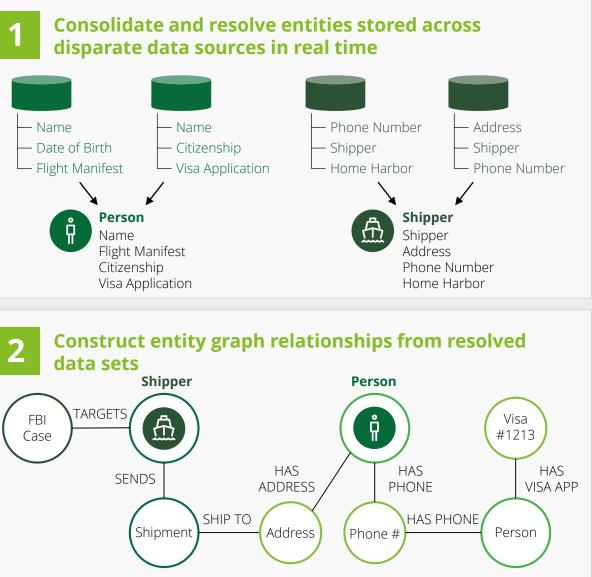
Principal Tel: +1.571.814.7910 Email: mawhite@deloitte.com Deloitte Consulting LLP

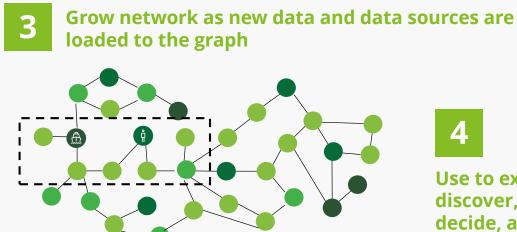
Frank Strickland Managing Director Tel: +1. 571.814.7951

Email: fstrickland@deloitte.com Deloitte Consulting LLP

Dave Thomas Senior Manager Tel: +1.571.882.6954 Email: davidthomas@deloitte.com Deloitte Consulting LLP

How MissionGraph Works





Deloitte



Use to explore, discover, decide, and act