\$SILVERSEA*



SILVER SHADOW

Corporate & Incentive Travel



MEETING & FUNCTION ROOMS	DECK(S)	APPROX. SIZE (SQ. FT.)	NORMAL CAPACITY GROUP	AVAILABLE FOR PRIVATE STYLE	THEATER SEATING	RECEPTION	BOARD ROOM SEATING STYLE	CLASSROOM SEATING STYLE
The Restaurant	4	9,200	358	No/Yes (Group Size)	Partial	Yes	Partial	Partial
Dolce Vita	5	2,939	109		50	109		
Venetian Lounge	5&6	5,598	388		388	388		
La Dame	7	786	24	Yes	Yes	Yes	Yes	Yes
La Terrazza	7	4,900 (including outside seating)	Breakfast/Lunch: 130 inside, 30 outside Dinner: 90	Yes	No	Yes	No	No
Card Room	7	480	20	Yes	20	20	_	_
Conference Room	7	540	36	Yes	36	40	20	20
Connoisseur's Corner	7	517	20	Yes	—	20		
The Library	8	441	8		8	8		
Panorama Lounge	8	3,633	170		150	170	_	
The Grill	8	4,300	80	Yes	Yes	Yes	Yes	Yes
Tor's Observation Lounge	10	1,438	55	Yes	35	55	_	_
Internet Corner	8	315	7		No	No	No	No
Pool Deck	8	5900	294		50	294	_	

SILVER SHADOW



REGIONS 2019 – 2020





50.	JAN	FEB	MAR	APR	MAY	JUN	JUL	AUG	SEP	ОСТ	ΝΟΥ	DEC
2020	JAN	FEB	MAR	APR	MAY	JUN	JUL	AUG	SEP	ОСТ	ΝΟΥ	

SILVER SHADOW – Deck Plans

Effective from December 20, 2018









DECK 6

The Show Lounge



La Dame Connoisseur's Corner Conference/Card Room DECK 8 Pool Deck Pool Bar The Grill

808

810

812

814

816

818 820 817

822 824 821

826 1 828 4 825

830 829

開設

围

809

DECK 9

930 T 929

933

Open view to Swimming Pool

Jogging Track

Fitness Centre Zagara Beauty Spa **Observation Lounge**

DECK 10

SUITE CATEGORIES

Owner's Suite	•
Grand Suite	•
Royal Suite	
Silver Suite	
Medallion Suite	
Veranda 4	
Veranda 3	
Veranda 2	
Veranda 1	•
Vista Suite	•

SPECIFICATIONS

Crew
Officers
Guests
Tonnage
Length 610 Feet/186 Metres
Width
Speed
Passenger Decks 7
3rd Guest Capacity
Connecting Suites
416/418, 511/515, 516/518, 616/618,
731/733, 732/734
Handicap Suites
535,537
Built
Registry Bahamas

Deckplans are for illustration porpuses only and may be subject to change

Suite diagrams shown are for illustration purposes only and may vary from actual square footage. Please refer to suite specifications for square footage.

Casino Bar

The Bar

Boutique

Reception/Guest Relations

Shore Concierge

Cruise Consultant The Show Lounge

La Terrazza

718

720

724

728

730

722

717 🔺

719 🛦

721 🔺

723 🔺

725 🔺

727

729 🛦

731 ▲

La Dami

Library

Internet Corner Panorama Lounge

SILVER SHADOW Suite Diagrams

All suites feature:

- Butler service
 - Refrigerator and bar setup stocked with your preferences
- BVLGARI® bath amenities, plus a choice of other European brands
 - Plush bathrobe and slippers Personalised stationery • Umbrella
- Complimentary Wifi for all suites
- Direct-dial telephone(s)



OWNER'S SUITE

Available as a one-bedroom configuration or as bedroom twos (as illustrated) by adjoining with a Vista Suite

ONE BEDROOM: 919 SQ. FT. / 85 M² INCLUDING VERANDA (220 SQ. FT. / 20 M2);

TWO BEDROOM: 1,264 SQ. FT. / 117 M2 INCLUDING VERANDA (220 SQ. FT. / 20 M²)

· Large teak veranda with patio furniture and floor-to-ceiling glass doors; bedroom two has additional large picture window

· Living room with sitting area; bedroom two has additional sitting area

· Separate dining area and bar

· Twin beds or queen-sized bed; bedroom two has additional twin beds or queen-sized bed

· Marbled bathroom with double vanity, separate shower and full-sized whirlpool tub, plus a powder room; bedroom two has additional marbled bathroom with full-sized bath

Walk-in wardrobe(s) with personal safe · Vanity table(s) with hair dryer

· Writing desk(s)

32" / 81 cm flat-screen television(s) with Interactive Media Library

- · Bose® audio system
- · Unlimited Premium Wifi Illy® espresso machine



GRAND SUITE

FT. / 10-11 M²);

Available as a one-bedroom configuration or as bedroom twos (as illustrated) by adjoining with a Veranda Suite.

ONE BEDROOM: 941-1,090 SQ. FT. / 87-101 M² INCLUDING VERANDA (103-116 SQ.

TWO BEDROOM: 1,286-1,435 SQ. FT. / 119–133 M² INCLUDING VERANDA (163–176 SQ. FT. / 16–17 M²)

Large teak veranda with patio furniture and floor-to-ceiling glass doors; bedroom two has additional veranda

Living room with sitting area; bedroom two has additional sitting area Separate dining area and bar

Twin beds or queen-sized bed; bedroom two has additional twin beds or queen-sized bed

Marbled bathroom with double vanity, separate shower and full-sized whirlpool tub, plus a powder room; bedroom two has additional marbled bathroom with full-sized bath

Walk-in wardrobe(s) with personal safe

Vanity table(s) with hair dryer Writing desk(s) 32" / 81 cm flat-screen television(s) with Interactive Media Library Bose® audio system Unlimited Premium Wifi

Illy® espresso machine

ROYAL SUITE

Veranda Suite.

Available as a one-bedroom configuration or as bedroom twos (as illustrated) by adjoining with a

ONE BEDROOM: 967-1,007 SQ. FT. / 90-94 M2 INCLUDING VERANDA (110-116 SQ. FT. / 10-11 M²);

TWO BEDROOM: 1,312-1,352 SQ. FT. / 122-126 M2 INCLUDING VERANDA (170–176 SQ. FT / 16-17 M²)

Large teak veranda with patio furniture and floor-to-ceiling glass doors; bedroom two has additional veranda

Living room with sitting area; bedroom two has additional sitting area Separate dining area and bar

Twin beds or gueen-sized bed; bedroom two has additional twin beds or gueen-sized bed Marbled bathroom with double

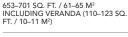
vanity, separate shower and full-sized whirlpool tub, plus a powder room; bedroom two has additional marbled bathroom with full-sized bath Walk-in wardrobe(s) with personal safe

Vanity table(s) with hair dryer Writing desk(s) 32" / 81 cm flat-screen television(s) with Interactive Media Library

Bose® audio system Unlimited Premium Wifi

Illy® espresso machine





· Teak veranda with patio furniture and floor-to-ceiling glass doors

Living room (with convertible sofa to accommodate an additional guest) Sitting area

Separate dining area

Twin beds or queen-sized bed Marbled bathroom with double

SILVER SUITE

three guests.

Silver Suites accommodate

vanity, separate shower and full-sized whirlpool tub

· Walk-in wardrobe with personal safe · Vanity table with hair dryer

Writing desk · 32" / 81 cm flat-screen television(s) with Interactive Media Library Bose® audio system

Unlimited Premium Wifi · IIIv® espresso machine



MEDALLION SUITE

Medallion Suites accommodate three guests.

521 SQ, FT, / 49 M² INCLUDING VERANDA (81 SQ, FT, / 8 M²)

Teak veranda with patio furniture and floor-to-ceiling glass doors · Living room with sitting and dining area

· Marbled bathroom with double vanity, separate shower and full-sized

Walk-in wardrobe with personal safe

· 32" / 81 cm flat-screen television with Interactive Media Library

Unlimited Premium Wifi



VERANDA 1 - 4

Veranda Suites 605, 606, 640-645,

accommodate three guests. Veranda 3

location with identical accommodations

and Veranda 4 offer preferred central

648, 649, 652, 653, 656 and 657

to Veranda 1 and Veranda 2

345 SQ. FT. / 32 M² INCLUDING

Teak veranda with patio furniture and

VERANDA (60 SQ. FT. / 6 M²)

floor-to-ceiling glass doors

VISTA SUITE

287 SQ. FT. / 27 M²

Large picture window providing panoramic ocean views (Vista Suite) Sitting area

Twin beds or queen-sized bed Marbled bathroom with double vanity,

full-sized bath, separate shower Walk-in wardrobe with personal safe

Vanity table with hair dryer

Writing desk

32" / 81 cm flat-screen television with Interactive Media Library Unlimited Standard Wifi

Marbled bathroom with double vanity. full-sized bath, separate shower

Walk-in wardrobe with personal safe

Twin beds or queen-sized bed

Vanity table with hair dryer

Writing desk

Sitting area

32" / 81 cm flat-screen television

with Interactive Media Library


Unlimited Standard Wifi











whirlpool tub · Vanity table with hair dryer Writing desk